Vol. 11

REPUBLIC OF MAURITIUS

Ministry of Finance and Economic Development

STATISTICS MAURITIUS

DIGEST OF CRIME, JUSTICE AND SECURITY STATISTICS - 2018

September 2019 (Price: Rs 150.00)

DIGEST OF CRIME, JUSTICE AND SECURITY STATISTICS - 2018

DIGEST OF CRIME, JUSTICE AND SECURITY STATISTICS, 2018

FOREWORD

This is the eleventh issue of a yearly publication of Statistics Mauritius on crime, justice and

security statistics. It covers statistics from the Mauritius Police Force (MPF), the Office of the

Director of Public Prosecutions (ODPP), the Judiciary, the Mauritius Prison Service (MPS),

and the Probation and Aftercare Service for 2018 for the Republic of Mauritius.

This digest has been prepared with the contribution of the Mauritius Police Force, the Office

of the Director of Public Prosecutions, the Judiciary, the Mauritius Prison Service, and the

Probation and Aftercare Service. Their support is gratefully acknowledged.

This publication is available on the website at http://statsmauritius.govmu.org

L.F. Cheung Kai Suet (Ms)

Director of Statistics

Statistics Mauritius
Ministry of Finance and Economic Development
Port Louis
MAURITIUS

September 2019

Contact persons:

Ms. D. Gangaram (Police, Prison, Judiciary and Probation)

Ms. S. Nunhuck (ODPP)

Statistics Mauritius

Tel: (230) 2081212 ext 1595 (Police)

: (230) 213-3055 (Judiciary)

:(230) 465-1156 (Probation)

Email: dwoodhoo@govmu.org

: snunhuck@govmu.org

: sm-cjs@govmu.org

For more information on

Historical series:

http://statsmauritius.govmu.org

Judiciary statistics:

http://supremecourt.govmu.org

Prison statistics:

http://prisons.govmu.org

Table of contents

Foreword

Introduction		7
Statistical notes	5	7
An overview		
1. Police statisti	cs	8
2. Prosecution s	tatistics	15
3. Judiciary stat	istics	15
4. Prison and de	etention statistics	18
5. Probation sta	tistics	22
6. Juvenile stati	stics	23
7. Longer time s	series	25
SECTION 1 -	POLICE STATISTICS	
	Cases reported by type, Island of Mauritius, Island of Rodrigues & Republic of Mauritius, 2015- 2018	32
Table 1.2 -	Offences reported by police divisions and units, Republic of Mauritius, 2016 - 2018	33
Table 1.3 -	Offence rate by type, Island of Mauritius, Island of Rodrigues & Republic of Mauritius, 2015 - 2018	34
Table 1.4 -	Crimes reported by category, Republic of Mauritius, 2015 - 2018	34
	Reported offences according to International classification of offences, Republic of Mauritius, 2015 - 2018	35
	Offence rate for reported offences according to International classification of offences, Republic of Mauritius, 2015 - 2018	44
	Reported number of victims by type of selected offences and district, Republic of Mauritius, 2018	45
	Victims of selected offences by socio-demographic and other characteristics, Republic of Mauritius, 2017 & 2018	48

Table 1.9	- Drug offences reported by type of drugs, Republic of Mauritius, 2015 - 2018	49
Table 1.10	 Quantity of drugs seized by type of drugs, Republic of Mauritius, 2015 - 2018 	50
Table 1.11	- Persons arrested by the Anti-Drug and Smuggling Unit by adult/juvenile and sex, Island of Mauritius, 2015 - 2018	51
Table 1.12	- Drug reported offences at the Anti-Drug and Smuggling Unit by district, Island of Mauritius, 2015 - 2018	52
Table 1.13	- Road traffic contraventions, Republic of Mauritius, 2015 - 2018	53
Table 1.14	- Number of payments effected under the Cumulative Road Traffic Offences (CRTO) System by offence and Court, 2018	54
Table 1.15	- Number of payments effected under the Cumulative Road Traffic Offences (CRTO) System by offence and month, Republic of Mauritius, 2018	55
Table 1.16	- Number of payments effected under the Cumulative Road Traffic Offences (CRTO) System by month and Court, Republic of Mauritius, 2018	56
Table 1.17	- Number of persons convicted by number of Road traffic offences for the Cumulative Road Traffic Offences (CRTO), Republic of Mauritius, 2018	56
Table 1.18	 Offences involving juveniles reported by type, Republic of Mauritius, 2015 - 2018 	57
Table 1.19	- Juvenile offenders according to International classification of offences, Republic of Mauritius, 2015 - 2018	58
Table 1.20	- Reported number of juvenile victims by type of offences, Republic of Mauritius, 2017 & 2018	59
Table 1.21	- Reported offences (excluding contraventions) by status, Republic of Mauritius, 2016 - 2018	60
Table 1.22	- Cases (excluding contraventions) not taken to court after investigation by reason, Republic of Mauritius, 2016 - 2018	60
Table 1.23	- Persons suspected, arrested and/or cautioned according to International classification of offences, Republic of Mauritius, 2016 - 2018	61
Table 1.24	 Persons prosecuted according to International classification of offences, Republic of Mauritius, 2016 - 2018 	63
Table 1.25	- Police stations and police force, Republic of Mauritius, 2015 - 2018	65
Table 1.26	- Staff of the Mauritius Police Force, Republic of Mauritius, 2017 & 2018	65
Table 1.27	- Total expenditure of the Mauritius Police Force, Republic of Mauritius, 2014 (January - December), 2015 (January - June) & 2015/2016 - 2017/2018	66

SECTION 2 - PROSECUTION STATISTICS

Table 2.1	- Type of cases referred by Police to Office of Director of Public Prosecutions by divisions, Republic of Mauritius, 2017 & 2018	68
Table 2.2	- Number of cases referred to Courts by Office of Director of Public Prosecutions, Republic of Mauritius, 2017 & 2018	68
Table 2.3	- Staff of the Office of Director of Public Prosecutions, Republic of Mauritius, 2017 & 2018	69
Table 2.4	- Total expenditure of the Office of Director of Public Prosecutions, Republic of Mauritius, 2014 (January - December), 2015 (January - June) & 2015/2016 - 2017/2018	69
SECTION 3	- JUDICIARY STATISTICS	
Table 3.1	- Civil and criminal cases in Court, Republic of Mauritius, 2015 - 2018	72
Table 3.2	- Convicted offences according to International classification of offences, Republic of Mauritius, 2015 - 2018	73
Table 3.3	- Drug offences convicted by type, Republic of Mauritius, 2015 - 2018	76
Table 3.4	- Convicted offences by outcome of judgement according to International classification of offences (broad categories), Republic of Mauritius, 2015 - 2018	77
Table 3.5	- Convicted juvenile offences according to International classification of offences (broad categories), Republic of Mauritius, 2017 - 2018	80
Table 3.6	- Convicted offences involving adults and juveniles by outcome of judgement, Republic of Mauritius, 2015 - 2018	81
Table 3.7	- Court rooms by type of court, Republic of Mauritius, 2015 - 2018	81
Table 3.8	- Staff of the Judiciary, Republic of Mauritius, 2017 & 2018	82
Table 3.9	- Total expenditure of the Judiciary, Republic of Mauritius, 2014 (January - December), 2015 (January - June) & 2015/2016 - 2017/2018	82
SECTION 4	- PRISON AND DETENTION STATISTICS	
Table 4.1	- Daily average number of detainees, Republic of Mauritius, 2015 - 2018	84
Table 4.2	- Prison occupancy level, Republic of Mauritius, 2018	84
Table 4.3	- Convicts admission rate by age group and sex, Republic of Mauritius, 2016 - 2018	85
Table 4.4	- Convicts admitted to prisons according to International classification of offences, Republic of Mauritius, 2015 - 2018	86
Table 4.5	- Convicts admitted for drug offences by type, Republic of Mauritius,	93

Table 4.6	- Adults convicts admitted by number of previous imprisonment, Republic of Mauritius, 2015 - 2018	94
Table 4.7	- Convicts admitted to prisons by length of sentence, Republic of Mauritius, 2015 - 2018	94
Table 4.8	- Fine defaulters admitted to prisons by amount of fine due, Republic of Mauritius, 2015 - 2018	95
Table 4.9	- Fine defaulters admitted to prisons according to International classification of offences, Republic of Mauritius, 2015 - 2018	96
Table 4.10	 Juveniles in Correctional Youth Centre, Republic of Mauritius, 2015 - 2018 	98
Table 4.11	- Juveniles admitted to Correctional Youth Centre by type of offences, Republic of Mauritius, 2015 - 2018	98
Table 4.12	- Juveniles admitted to Rehabilitation Youth Centre by sex, Republic of Mauritius, 2015 - 2018	99
Table 4.13	- Juveniles admitted to Rehabilitation Youth Centre by type of offences and sex, Republic of Mauritius, 2015 - 2018	99
Table 4.14	- Staff of the Mauritius Prison Service, Republic of Mauritius, 2017 & 2018	100
Table 4.15	- Staff of the Rehabilitation Youth Centre, Republic of Mauritius, 2017 & 2018	100
Table 4.16	- Total expenditure of the prisons, Republic of Mauritius, 2014 (January - December), 2015 (January - June) & 2015/2016 - 2017/2018	101
SECTION 5	- PROBATION STATISTICS	
SECTION 5 Table 5.1	 PROBATION STATISTICS Offenders sentenced with probation orders, Republic of Mauritius, 2015 - 2018 	104
	- Offenders sentenced with probation orders, Republic of Mauritius,	104 105
Table 5.1	 Offenders sentenced with probation orders, Republic of Mauritius, 2015 - 2018 Offences for probation orders according to International classification of 	
Table 5.1 Table 5.2	 Offenders sentenced with probation orders, Republic of Mauritius, 2015 - 2018 Offences for probation orders according to International classification of offences, Republic of Mauritius, 2015 - 2018 Offenders subjected to community service work, Republic of Mauritius, 	105
Table 5.1 Table 5.2 Table 5.3	 Offenders sentenced with probation orders, Republic of Mauritius, 2015 - 2018 Offences for probation orders according to International classification of offences, Republic of Mauritius, 2015 - 2018 Offenders subjected to community service work, Republic of Mauritius, 2015 - 2018 Offences for Community Service Orders according to International 	105 108
Table 5.1 Table 5.2 Table 5.3 Table 5.4	 Offenders sentenced with probation orders, Republic of Mauritius, 2015 - 2018 Offences for probation orders according to International classification of offences, Republic of Mauritius, 2015 - 2018 Offenders subjected to community service work, Republic of Mauritius, 2015 - 2018 Offences for Community Service Orders according to International classification of offences, Republic of Mauritius, 2015 - 2018 Staff of the Probation and Aftercare Service, Republic of Mauritius, 	105 108 109
Table 5.1 Table 5.2 Table 5.3 Table 5.4 Table 5.5	 Offenders sentenced with probation orders, Republic of Mauritius, 2015 - 2018 Offences for probation orders according to International classification of offences, Republic of Mauritius, 2015 - 2018 Offenders subjected to community service work, Republic of Mauritius, 2015 - 2018 Offences for Community Service Orders according to International classification of offences, Republic of Mauritius, 2015 - 2018 Staff of the Probation and Aftercare Service, Republic of Mauritius, 2017 & 2018 Total expenditure of the Probation and Aftercare Service, Republic of 	105 108 109 116
Table 5.1 Table 5.2 Table 5.3 Table 5.4 Table 5.5 Table 5.5	 Offenders sentenced with probation orders, Republic of Mauritius, 2015 - 2018 Offences for probation orders according to International classification of offences, Republic of Mauritius, 2015 - 2018 Offenders subjected to community service work, Republic of Mauritius, 2015 - 2018 Offences for Community Service Orders according to International classification of offences, Republic of Mauritius, 2015 - 2018 Staff of the Probation and Aftercare Service, Republic of Mauritius, 2017 & 2018 Total expenditure of the Probation and Aftercare Service, Republic of 	105 108 109 116
Table 5.1 Table 5.2 Table 5.3 Table 5.4 Table 5.5 Table 5.6	 Offenders sentenced with probation orders, Republic of Mauritius, 2015 - 2018 Offences for probation orders according to International classification of offences, Republic of Mauritius, 2015 - 2018 Offenders subjected to community service work, Republic of Mauritius, 2015 - 2018 Offences for Community Service Orders according to International classification of offences, Republic of Mauritius, 2015 - 2018 Staff of the Probation and Aftercare Service, Republic of Mauritius, 2017 & 2018 Total expenditure of the Probation and Aftercare Service, Republic of Mauritius, 2015 (January - June) & 2015/2016 - 2017/2018 	105 108 109 116 116

Crime, Justice and Security Statistics, 2018

Introduction

This issue of the "Digest of Crime, Justice and Security statistics, 2018" covers statistics from the Mauritius Police Force (MPF), the Office of Director of Public Prosecutions (ODPP), the Judiciary Department, the Mauritius Prison Service (MPS), and the Probation and After-care Service for 2018.

All data in this issue relate to the Republic of Mauritius, unless otherwise stated.

It is to be noted that, as from this issue, the classification of criminal offences is based on the latest International Classification of Crime for Statistical Purposes (ICCS) Version 1.0, developed by the United Nations Office on Drugs and Crime (UNODC) and released in March 2015. The ICCS is the first common framework to group all kinds of criminal offences into categories that are useful for producing crime statistics all over the world. Its primary unit of classification is the act or event that constitutes a criminal offence and the description of the criminal acts is based on behaviours and not on legal provisions. The ICCS was implemented in the Economic and Social Indication for Crime Justice and Security, 2018.

To assist in interpreting the figures, a summary of criminal offences disposed of in 2018 is at Annex I, a reference chart of the flow through the criminal justice system at Annex II and a glossary of terms at Annex III.

Statistical notes

The following points should be recalled when drawing any conclusions from the figures in this publication:

- (a) When comparing figures it should be realised that police and judiciary figures are based on offences but prison and probation figures are based on offenders, and that an offender can be sentenced for more than one offence.
- (b) Offences can sometimes be reclassified, usually as less serious, as they proceed from police investigation through prosecution to final court sentence. This is usually due to evidence not being as robust as at first thought or more evidence coming to light following the initial report.
- (c) The trends in offences like drug offences and road traffic contraventions should be interpreted with caution since they may be subject to fluctuations as a result of sensitisation/awareness campaigns and intelligence-led operations.
- (d) Police statistics are often better indicators of prevalence of law and willingness to report offences than actual prevalence. Therefore, surveys on the experience of victimization from the public together with the data from the reported cases can give a more comprehensive picture on the actual number of victims.
- (e) Care should be taken while comparing statistics on the number of cases lodged and disposed of over time. Cases lodged in Court are more directly comparable. However, cases disposed of are not comparable, given that these cases might have been lodged during the reference year or any year before.

An overview

1. Police statistics

1.1 Offences reported to the police

The offence rate (excluding contraventions) decreased from 37.8 in 2017 to 35.9 in 2018.

- (i) From 2017 to 2018, cases reported to the police (which include overall offences and other occurrences) increased by 0.1%, from 364,904 to 365,322 (Table 1.1). In 2018, some 61,007 cases were not classified as offences against 62,889 in 2017, down by 3.0%.
- (ii) Some 14.9% of the overall offences reported in 2018 were linked to crimes (2.1%) and misdemeanours (12.8%). The remaining 85.1% were contraventions, the majority of which were related to road traffic offences (Table 1.1).
- (iii)Between 2017 and 2018, the general level of crime and misdemeanour, as measured by police-reported offences, excluding contraventions, decreased by 4.9% from 47,792 to 45,457, mainly due to a drop in theft (-16.9%). For the same period, murder increased from 31 to 35 (Table 1.5).
- (iv) The offence rate (excluding contraventions) per 1,000 population decreased from 37.8 in 2017 to 35.9 in 2018. However, contravention rate per 1,000 population increased from 201.0 to 204.6 for the same period (Table 1.3).

1.2 Other occurrences

In 2018, the 61,007 'non-offence' cases comprised execution of warrants (16.0%), road accidents excluding fatal (12.6%), transfer cases (1.6%), missing cases (1.9%) and other miscellaneous occurrences (67.9%).

1.3 Reported offences according to United Nations classifications (Tables 1.5 & 1.8)

An overview of crime situation

Excluding road traffic offences, Theft/Robbery/Burglary and assaults made up 40.2% of all reported offences in 2018.

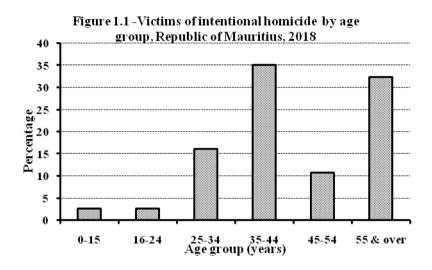
1.3.1 Homicide

Some 43.2% of the victims for intentional homicide were committed in private households

(i) From 2017 to 2018, the number of homicide increased by 6.1% from 98 to 104, due to rises in reported offences for: (a) non-intentional homicide from 52 to 58 and (b)

intentional homicide from 32 to 35. The rate of intentional homicide per 100,000 population rose from 2.5 to 2.8. It is to be noted that attempted intentional homicide declined from 14 to 11 (Table 1.5).

(ii) In 2018, 62.2% of the victims of intentional homicide were male (Table 1.8). Some 43.2% of the victims were aged 45 years & over and another 51.4% between 25 and 44 years (Figure 1.1). It is to be noted that some 43.2% were killed in private households, of which about 62.5% were related to their offenders.



1.3.2 Assault

46.4% of victims were related to their offenders in 2018

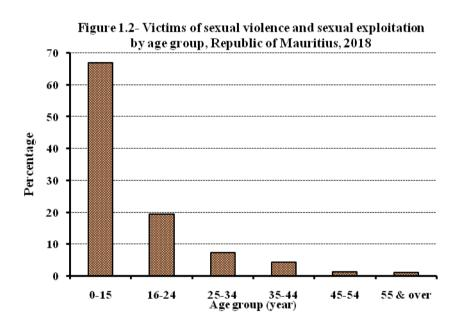
- (i) In 2018, some 10,793 assaults (serious and minor) were reported, representing a decrease of 7.0% over the figure of 11,602 in 2017. The rate per 100,000 population dropped from 917.4 in 2017 to 853.0 in 2018 (Tables 1.5 &1.6).
- (ii) Some 55.8% of the 10,841 victims of assaults registered in 2018 were male and 46.4% were related to their offenders. Some 50.6% of victims were assaulted in private households, 32.4% in public places such as commercial area, hotel, bungalow, public road and public beach and the remaining 17.0% in educational institutions and other places such as workplace, hospital, airport, concert, etc. (Table 1.8).

1.3.3 Sexual violence and sexual exploitation

The majority (92.9%) of victims of sexual violence and sexual exploitation were female.

(i) Between 2017 and 2018, the number of reported sexual violence and sexual exploitation increased by 15.0% from 539 to 620. Consequently, the rate per 100,000 population rose from 42.6 to 49.0. It is to be noted that rape showed a drop from 54 to 48 and sodomy from 53 to 38 for the same period (Table 1.5).

- (ii) From 2017 to 2018, the increase in reported offences for sexual violence and sexual exploitation was mostly due to increases in reported offences for 'Sexual intercourse with female under 16'; with 'specified person'; 'attempt upon chastity'; 'attempt upon chastity with specified person' and 'sexual harassment' from 250 to 355 and for 'causing child to be sexually abused; accessing to a brothel; and engaging in prostitution' and 'brothel keeping' from 132 to 156 (Table 1.5).
- (iii) From 2017 to 2018, the female victimisation rate for sexual violence and sexual exploitation jumped from 80.1 to 89.6 per 100,000 female population. Among the 617 victims of these sexual offences, 92.9% were female, 66.9% were aged below 16 years (Figure 1.2), 60.1% were students, 22.9% had family relationship with their offenders and 62.6% occurred in private households (Table 1.8).



1.3.4 Theft/Robbery/Burglary

Theft decreased in year 2018 compared to year 2017

- (i) From 2017 to 2018, theft decreased by 16.9% from 12,967 to 10,777 (Table 1.5). Consequently, theft rate per 1,000 population decreased from 10.3 to 8.5. For the same period, a fall was registered for 'larceny of motor vehicles' from 953 to 713.
- (ii) During the same period, robbery and burglary showed decreases of 11.2% from 1,367 to 1,214 and of 11.6% from 1,900 to 1,680 respectively.

1.3.5 Drug offences

Drug offences increased in year 2018 compared to year 2017

- (i) From 2017 to 2018, the number of registered drug offences increased by 14.7% from 3,719 to 4,267, resulting in a rise in the drug offence rate per 1,000 population from 2.9 to 3.4 (Table 1.5).
- (ii) In 2018, out of the 4,267 drug offences reported, 43.2% were cannabis (locally known as "Gandia") related offences, 16.9% for heroin related offences, 4.3% for sedatives/tranquilizers and 0.3% for buprenorphine. Other type of drugs, comprising mainly synthetic cannabinoid, methadone and hashish, represented 35.3% (Figure 1.3).

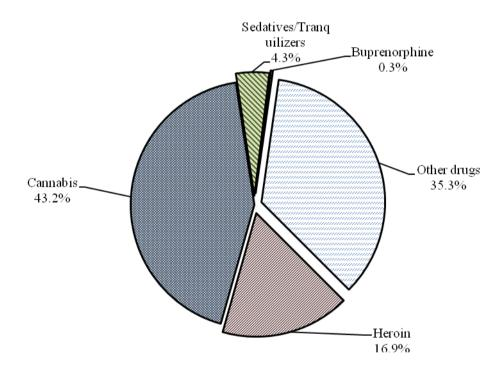


Figure 1.3 - Drug offences by type, Republic of Mauritius, 2018

- (iii) The market value of all drugs seized in 2018 was estimated at around Rs 2,284 Million.
- (iv) Between 2017 and 2018, the amount of heroin seized in kilograms decreased by 23.8%. The quantity of cannbis seized increased by 13.4% from 88.2 kg in 2017 to 100.0 kg in 2018. Similarly, an important increase of 88.2% was noted in the quantity of synthetic cannabis seized in kilograms from 6.8 in 2017 to 12.8 in 2018. However, a sharp decrease was noted in the quantity of buprenorphine, sedatives/tranquilisers seized in terms of pills/tablets, which fell from 12,792 in 2017 to 618 in 2018 and from 18,551 in 2017 to 3,949 in 2018 respectively. (Table 1.10).

Importation of drugs

- (v) 78 cases for importation of drugs were detected in 2018 compared to 59 in 2017, up by 32.2% (Table 1.9).
- (vi) Cases for importation of cannabis and heroin increased from 15 in 2017 to 16 in 2018 and from 17 in 2017 to 29 in 2018 respectively. Some 5 cases concerning sedatives/tranquilizers were detected compared to 7 in 2017 and no case for buprenorphine was detected in both 2017 and 2018 (Table 1.9).

Dealing of drugs

- (vii) Cases related to drug dealing doubled from 55 in 2017 to 110 in 2018 (Table 1.9).
- (viii) This increase was mostly driven by a sharp rise in cases for dealing in cannabis from 21 in 2017 to 65 in 2018. During the same period, cases for dealing in sedatives/tranquilizers went up from 5 to 18. On the other hand, cases for heroin decreased from 24 to 8 (Table 1.9).
- (ix) Some 61,906 plants of cannabis were uprooted by the Anti-Drug and Smuggling Unit (ADSU) in 2018 against 42,278 in 2017.

Possession/consumption of drugs

- (x) In 2018, cases related to possession/consumption of drugs were as follows: cannabis (996), heroin (663), sedatives/tranquilizers (159) and buprenorphine (9) (Table 1.9).
- (xi) From 2017 to 2018, the number of cases linked to possession of cannabis and sedatives/tranquilizers increased respectively by 1.5% from 879 to 892 and by 24.4% from 127 to 158. Conversely, possession of heroin and buprenorphine fell respectively by 29.0%, from 885 to 628 and by 43.8%, from 16 to 9 during the same period (Table 1.9).

1.3.6 Road traffic offences

1.3.6.1 Contraventions (Table 1.13)

Road traffic contraventions increased between 2017 and 2018

- (i) The number of registered road traffic contraventions increased by 1.4% from 240,101 in 2017 to 243,425 in 2018.
- (ii) From 2017 to 2018, road traffic contraventions for "exceeding speed limit" decreased by 6.6% from 93,539 to 87,408.
- (iii) Following the same trend, the number of contraventions for "Making use of cellular phone whilst driving", "Protective helmet improperly secured" and "Failing to wear seat belt whilst driving" fell respectively from 11,605 to 8,604 (-25.9%), from 1,984 to 1,634 (-17.6%) and from 10,875 to 9,841 (-9.5%).

(iv) Conversely, from 2017 to 2018, the number of contraventions for "Motor vehicle licence not affixed" increased by 16.9% from 10,588 to 12,376 followed by 21.0% for "Parking on double yellow line/prohibited area/footpath/pavement" from 5,597 to 6,774 and by 61.8% for "Fittings out of order" from 1,761 to 2,849.

1.3.6.2 Cumulative Road Traffic Offences (CRTO) (Tables 1.14 - 1.17)

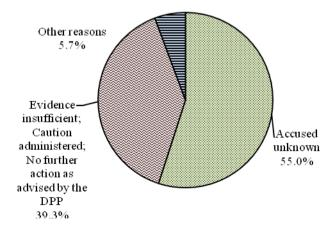
- (i) From January to December 2018, some 27,596 payments were effected under CRTO. Some 47.4% of fines paid were due to exceeding speed limit, of which 82.8% were due to "exceeding speed limit by more than 15 but not more than 25 kilometres per hour". "Failing to wear a seat belt whilst driving a motor vehicle", and "Using a hand held microphone or telephone handset whilst driving" accounted for 19.8% and 19.7% of the payments respectively.
- (ii) From January to December 2018, some 23,944 persons were sanctioned for CRTO. Some 3,027 drivers (12.6%) had been convicted for more than once, of whom, 105 (3.5%) had already been convicted for four offences and above.
- (iii) Some 35 Mauritian drivers (34 holders of a competent driving licence and one holder of a provisional driving licence) as well as one driver with foreign driving licence holder have been disqualified for the CRTO from January to December 2018.

1.4 Investigation and prosecution

1.4.1 Status of offences (Tables 1.21-1.22)

In 2018, some 40,726 offences were investigated by the police, of which 25,533 (62.7%) were taken to court for prosecution. The remaining 15,193 offences investigated were not taken to court mainly because in 55.0% of these offences, the accused were unknown and in another 39.3%, there were insufficient evidence (Figure 1.4).

Figure 1.4 - Reasons for cases not taken to Court after investigation, Republic of Mauritius, 2018



1.4.2 Persons suspected, arrested and/or cautioned (Table 1.23)

- (i) The number of persons suspected, arrested and/or cautioned decreased by 26.1% from 25,936 in 2017 to 19,156 in 2018. For the same period, falls were noted mainly in the number of persons suspected, arrested and/or cautioned for theft from 7,134 to 2,943 (-58.7%) and assault from 5,762 to 4,298 (-25.4%). It is to be noted that robbery and burglary decreased from 1,878 to 1,006 (-46.4%) and from 919 to 754 (-18.0%) respectively.
- (ii) In 2018, the offences for which the persons being suspected, arrested and/or cautioned were mostly in assault (22.4%), followed by drug offences (17.1%) and theft (15.4%).

1.4.3 Persons prosecuted (Table 1.24)

- (i) The number of persons prosecuted declined by 23.7% from 15,491 in 2017 to 11,823 in 2018 with a fall noted among adults only from 15,314 to 11,629.
- (ii) The number of persons prosecuted by type of offence between 2017 and 2018 indicated decreases mostly in drug offences from 1,946 to 895 (-54.0%) and in theft from 3,934 to 2,162 (-45.0%).

1.5 Police stations and Police Force

Ratio of Police Force to Population was 10 to 1,000

- (i) The total number of police stations and posts was 112 in 2018 (Table 1.25).
- (ii) The police force includes staff of the Special Mobile Force, National Coast Guard, National Security Service and Police Band. It increased from 12,991 Officers (11,907 males and 1,084 females) in 2017 to 13,055 Officers (11,841 males and 1,214 females) in 2018 (Table 1.25). The police to population ratio remained at 10.3 per 1,000 mid-year population in 2018, same as in 2017.

1.6 Expenditure of the Police Department

5.6% of the Government expenditure went to the Police Department

From July 2017 to June 2018, the total (recurrent and capital) actual expenditure of the Police Department was around Rs 7,635 Million and its share expressed as a percentage of the total government expenditure was 5.6% (Table 1.27).

2. Prosecutions - Office of Director of Public Prosecutions (ODPP)

2.1 Cases received at the ODPP

From 2017 to 2018, the total number of cases referred by the Police for advice to ODPP decreased by 3.5% from 12,357 to 11,923. Out of 11,923 cases in 2018, 52.5% (6,259) of them were those referred to ODPP for initial advice after enquiry, based on their seriousness, complexity and special nature, i.e, parties involved including civil servants and minors, government property involved, etc (Table 2.1).

2.2 Cases referred to Court by ODPP

- (i) The number of cases referred by ODPP to the Intermediate and Supreme Courts decreased by 7.1% from 1,444 in 2017 to 1,342 in 2018 (Table 2.2).
- (ii) In 2018, 41 cases were lodged by ODPP before the Assizes against 52 in 2017, whilst 201 criminal appeals were conducted by ODPP before the Supreme Court in 2018 compared to 196 in 2017.

2.3 Staff of ODPP

From 2017 to 2018, the staff of the ODPP, excluding administrative and supporting staff, increased from 61 (25 males and 36 females) to 72 (28 males and 44 females) (Table 2.3).

2.4 Expenditure of ODPP

From July 2017 to June 2018, the total (recurrent and capital) actual expenditure of the ODPP was around Rs 115 Million (Table 2.4). Its share expressed as a percentage of the total government expenditure was around 0.1%.

3. Judiciary statistics

3.1 Civil and Criminal cases (Table 3.1)

There has been a rise in divorce cases lodged in year 2018 compared to year 2017.

3.1.1 Lodged

Between 2017 and 2018, the number of civil cases lodged in Court decreased by 1.7%, from 18,583 to 18,262 with rises of 6.3% in divorce cases from 2,617 to 2,783 and of 4.0% in 'cases under the Protection from Domestic Violence Act' from 1,931 to 2,008.

For the same period, the number of criminal cases lodged in Court increased by 1.3% from 99,885 to 101,208.

3.1.2 Disposed of

The number of civil cases disposed of increased by 4.6% from 18,634 in 2017 to 19,491 in 2018. During the same period, divorce cases rose by 19.6% from 2,364 to 2,827 whereas "cases under the Protection from Domestic Violence Act" decreased by 4.8% from 2,030 to 1,932.

For the same period, a fall of 3.9% was noted in the number of criminal cases disposed of from 103,387 to 99,334.

3.1.3 Outstanding

From 2017 to 2018, outstanding cases fell by 7.1% for civil cases from 15,532 to 14,425 but increased by 9.0% for criminal cases from 25,448 to 27,745.

3.2 Conviction (Table 3.2)

All offences

There has been a fall in conviction rate from year 2017 to year 2018

- (i) Some 123,058 criminal offences were disposed by the Court in 2018. The prosecuted persons were found guilty in 73.1% (89,974) of these offences, of which more than 99% were adults. The remaining 26.9% (33,084) were dismissed or discontinued.
- (ii) From 2017 to 2018, the overall convicted offences dropped by 5.3% from 94,981 to 89,974, largely due to declines in forgery/counterfeiting (-37.3%), homicide (-31.1%), theft (-22.1%), corruption (-21.9%), drug offences (-11.4%), robbery (-8.8%), burglary (-7.3%), non-injurious traffic violations (-4.0%) and assaults (-3.1%) (Table 3.2).
- (iii) In 2018, 67.1% of the convicted offences were due to the conviction for non-injurious traffic violations.
- (iv) From 2017 to 2018, the conviction rate per 1,000 population declined from 22.5 to 20.1 (Table 3.6).

Convicted offences according to United Nations classification (Table 3.2)

(i) Homicide

From 2017 to 2018, the convictions for homicide offences decreased from 103 to 73, mainly due to falls in the convictions for Non-intentional homicide committed from 88 to 57.

(i) Assault

In 2018, there were 2,927 convicts for assault representing a drop of 3.1% over the figure of 3,020 in 2017.

(ii) Sexual violence & sexual exploitation

From 2017 to 2018, convictions for sexual violence and sexual exploitation increased by 11.8% from 144 to 161. It is to be noted that conviction, for sodomy and rape remained same at 9 and 6 respectively in years 2017 and 2018.

(iii) Theft/Robbery/Burglary

Compared to the previous year, conviction for theft in 2018 decreased by 22.1% from 2,740 to 2,135.

Following the same trend, robbery and burglary also showed decreases of 8.8% from 1,518 to 1,384 and of 7.3% from 739 to 685 respectively.

(iv) Drug offences

From 2017 to 2018, the conviction for drug offences fell by 11.4% from 2,068 to 1,833.

3.3 Sentence imposed (Table 3.6)

- (i) Out of the 89,974 offences for which sentences have been imposed in 2018, the accused persons were either sentenced to pay fines (92.0%) or imprisoned (4.6%). The remaining 3.4% were either committed to community service works or issued with probation orders, or discharged either conditionally or absolutely.
- (ii) From 2017 to 2018, the number of fines imposed decreased by 4.6% from 86,750 to 82,791. Imprisonment also fell by 19.0% from 5,101 to 4,132.

3.4 Court rooms and staff

- (i) The number of Court rooms remained the same as in year 2017. (Table 3.7).
- (ii) From 2017 to 2018, the staff of the Judiciary, excluding administrative and supporting staff, increased from 403 (205 males and 198 females) to 429 (210 males and 219 females). Among them, there were 61 Judges/Senior Magistrates/Magistrates including one Chief Justice and one Senior Puisne Judge (Table 3.8).

3.5 Expenditure of the Judiciary

From July 2017 to June 2018, the actual (recurrent and capital) expenditure of the Judiciary was around Rs 699 Million (Table 3.9). Its share expressed as a percentage of the total government expenditure was around 0.5%.

4. Prison and detention statistics

4.1 Imprisonment

- (i) In 2018, the daily average prison population was 2,447 detainees with an increase of 8.2% over the 2017 figure of 2,261 (Table 4.1).
- (ii) Out of every 100 detainees in prison in 2018:
 - (a) 56 were convicts and 44 were on remand and awaiting trial;
 - (b) 94 were male adults, 5 were female adults and one was juvenile.
- (iii) The daily average remand and trial population increased by 18.9% from 896 in 2017 to 1,065 in 2018.

An increasing imprisonment rate in 2018

(iv) The imprisonment rate per 100,000 mid-year population rose from 178.8 in 2017 to 193.4 in 2018.

4.2 Prison occupancy level

Prisons occupancy varies from 66.7% to 79.5% with an average of 74.7%

In 2018, the average prison occupancy level was 74.7%, with the highest occupancy level being 79.5% and the lowest, 66.7% (Table 4.2). From 2017 to 2018, the occupancy rate has increased from 68.7% to 74.7%.

4.3 Admission of convicts

4.3.1 Overview of admissions

- (i) The number of convicts admitted decreased by 14.5% from 4,272 in 2017 to 3,654 in 2018 (Table 4.3).
- (ii) The admission rate per 100,000 population was 345.7 in 2018 with 675.6 for males and 26.1 for females.
- (iii) Out of every 100 convicts admitted to prison in 2018:
 - (i) 96 were males and 4 were females;
 - (ii) 50 were in the age group 18 30 years.

(iv) In 2018, the convict admission rate peaked at the age-group 22-25, same as in 2017 (Figure 2.1).

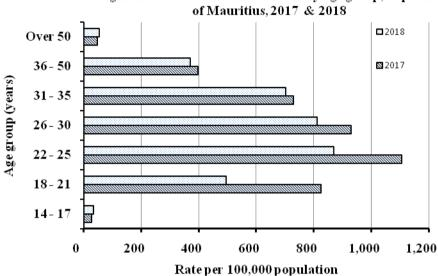


Figure 2.1 - Convicts admission rate by age group, Republic

4.3.2 Convicts admitted by type of offences (Table 4.4)

- (i) Out of the 3,654 convicts admitted in 2018, the main offences committed were theft (21.1%), robbery (20.0%), burglary (10.3%), drug offences (8.9%) and assaults (3.4%).
- (ii) From 2017 to 2018, the drop in the number of admissions was mainly due to a fall of 24.2% in the admissions for theft from 1,019 to 772. It is to be noted, for the same period, that admissions for drug offences showed a rise of 10.8% from 295 to 327.

4.3.3 Convicts admitted by number of previous imprisonments (Table 4.6)

The majority of adult convicts admitted were re-offenders

- (i) The adult convicts, who were readmitted to prison, decreased by 13.2% from 2,933 in 2017 to 2,547 in 2018.
- (ii) Regardless of any observation period, out of every 100 adult convicts admitted to prison in 2018 (Figure 2.2):
 - (a) 70 were re-offenders who had been imprisoned in the past;
 - (b) 55 were imprisoned more than once in the past.

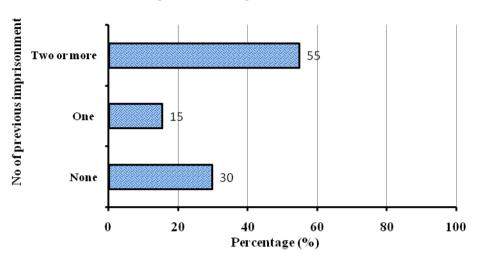


Figure 2.2 - Adult convicts admitted by number of previous imprisonment, Republic of Mauritius, 2018

4.3.4 Convicts admitted by length of sentence (Table 4.7)

- (i) The number of convicts with short sentences of less than one month fell by 11.9% from 1,014 in 2017 to 893 in 2018 and similarly, those sentenced for 1-3 months decreased by 13.3% from 991 to 859.
- (ii) No convict was sentenced to life imprisonment in 2017 and in 2018.
- (iii) In 2018, among the convicts admitted to prison but excluding fine defaulters, 29.7% were sentenced for less than one month (Figure 2.3).

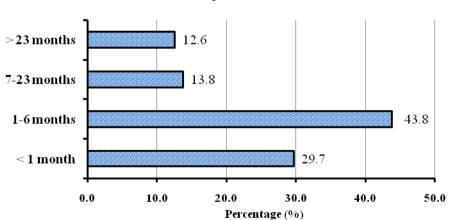


Figure 2.3 - Convicts (excluding fine defaulters) admitted by length of sentence, Republic of Mauritius, 2018

4.3.5 Fine defaulters

(i) From 2017 to 2018, the number of fine defaulters admitted to prison decreased by 39.0% from 1,067 to 651 (Table 4.8). The admissions due to non-payment of fines of Rs 30,000 or less dropped by 41.3% from 1,023 in 2017 to 601 in 2018.

Rs 5,001 10,000, 7.7%

Rs 10,001 25,000, 4.6%

Rs 25,001 30,000, 1.2%

> Rs
30,000, 7.7%

< Rs
1,001, 21.4%

Figure 2.4 - Fine defaulters by amount due, Republic of Mauritius, 2018

4.4 Number of escapes from prison custody

There were three escapes from prison in 2018 compared to one in 2017.

4.5 Detention institutions and staff

4.5.1 Prisons and Staff

- (i) There were 13 prisons in 2018, including one in the Island of Rodrigues. The 12 prisons in the Island of Mauritius comprised three women prisons, two juvenile prisons (CYC) and 7 male adult prisons.
- (ii) The prison staff, excluding administrative and supporting staff, comprised 1,257 officers (1,144 males and 113 females) for a daily average of 2,447 detainees (2,335 males and 112 females) in 2018 (Table 4.14).

4.5.2 Rehabilitation Youth Centre (RYC) and staff

- (i) There were two Rehabilitation Youth Centres in 2018, one for boys and one for girls.
- (ii) The RYC staff, excluding administrative and supporting staff, comprised 45 officers (24 males and 21 females) (Table 4.15).

4.6 Expenditure of the Prison Service

Government spends around Rs 800 daily to maintain a detainee

- (a) From July 2017 to June 2018, the total (recurrent and capital) actual expenditure of the Prison Service was around Rs 837 Million (Table 4.16). Its share as a percentage of the total government expenditure was 0.6%.
- (b) An average amount of Rs 800 was spent daily on each detainee in 2018 for the Island of Mauritius. It is worth noting that the calculations are based on the recurrent expenditure of the prisons, the social aid granted to the detainees' ward(s) and the value of labour contribution of detainees to the prisons' workshops.

5. Probation statistics

5.1 Probation orders

- (i) In 2018, some 254 probation orders were issued (211 for male and 43 for female), representing a rise of 19.8% compared to 212 (166 for male and 46 for female) in 2017.
- (ii) The number of offenders, also increased by 30.0% from 190 (172 adults and 18 juveniles) in 2017 to 247 (228 adults and 19 juveniles) in 2018 (Table 5.1).

5.2 Community service orders

Offenders subjected to community service orders decreased by 0.8%

- (i) The offenders, subjected to community service orders, decreased by 0.8% from 611 in 2017 to 606 in 2018.
- (ii) In 2018, the majority (92.1%) of the offenders were males (Table 5.3).

5.3 Probation offices, institutions and staff

- (i) There were 11 probation offices in 2018.
- (ii) The workforce of the Probation and After-care Service in 2018 was 77 (21 males and 56 females) excluding administrative and supporting staff (Table 5.5).

5.4 Expenditure of the Probation Service

From July 2017 to June 2018, the total (recurrent and capital) actual expenditure of the Probation Service was around Rs 69 Million (Table 5.6). Its share expressed as a percentage of the total government expenditure was 0.05%.

6 Juvenile statistics

6.1 Juvenile offenders

Number of juvenile offenders for crimes and misdemeanours increased by 6.4%

- (i) From 2017 to 2018, the juvenile offenders (excluding those who had contraventions) involved in crimes and misdemeanours increased by 5.8% from 600 to 635. It is to be noted that, for the same period, falls were noted for sexual violence and sexual exploitation from 72 to 69 and assault from 216 to 161 whereas drug offences rose from 62 to 70. An increase of 6.9% was noted in the number of juveniles contravened from 680 to 727. Out of the 727 juvenile offenders for contraventions in 2018, some 93.5% were road traffic contraveners (Table 1.18).
- (ii) In 2018, the juvenile delinquency rate (excluding contraventions) rose to 5.6 per 1,000 juvenile population from 5.2 in 2017 (Table 1.18).
- (iii) As for the past years, in 2018, the rate for boys (9.9) was much higher than that for girls (1.1).

6.2 Juvenile victims of offences against person (Table 1.20)

6.2.1 Homicide

One juvenile was victim of intentional homicide for murder in 2017 and 2018, whereas there was no victim of attempted intentional homicide for attempted murder for the same period. Two juveniles (one male and one female) were victims of non-intentional homicide in 2018 compared to three male juveniles in 2017.

6.2.2 Assault

The number of victims for assault decreased by 5.2% from 982 in 2017 to 931 in 2018. Juveniles were most likely to be victims of simple assaults. Some 62.2% of victims for simple assaults were boys.

6.2.3 Sexual violence & Sexual exploitation

- (i) From year 2017 to year 2018, victims of sexual violence and sexual exploitation increased by 16.4% from 408 to 475 mainly due to rises in "Sexual intercourse with minor under the age of 16" from 126 to 186 (+47.6%) and "Causing child to be sexually abused; accessing to a brothel; and engaging in prostitution" from 138 to 150 (+8.7%). There was no "Sexual harassment" in 2017 compared to 4 in 2018. It is to be noted that rape fell from 15 to 14 and sodomy from 28 to 17.
- (ii) The majority (92.4%) of the juvenile victims of sexual violence and sexual exploitation were female.

6.3 Juvenile convictions in Court

There has been a drop in juvenile conviction rate

- (i) In 2018, the number of convictions, which involved juveniles, stood at 170 compared to 201 in 2017. Around 50.6% of the sentences were 'Rehabilitation Youth Centre (RYC) and other institutions' and 'Correctional Youth Centre (CYC)' while another 16.5% were fines (Table 3.6).
- (ii) The juvenile conviction rate per 1,000 population dropped from 1.6 in 2017 to 1.4 in 2018.

6.4 Juvenile detainees

Nearly all juveniles admitted to CYC had committed theft

From year 2017 to year 2018, the conviction rate per 100,000 juveniles increased from 26.7 to 34.8.

6.4.1 Correctional Youth Centre (CYC)

From year 2017 to year 2018, the number of juveniles admitted decreased by 10.5% from 172 to 154 (Table 4.10). Some 92.6% (25) of the 27 juvenile convicts admitted to CYC in 2018 had committed theft (Table 4.11).

6.4.2 Rehabilitation Youth Centre (RYC)

The number of juveniles admitted for detention and training at RYC decreased by 35.1% from 188 in 2017 to 122 in 2018 (Table 4.12). Some 78.7% of the juveniles admitted in 2018 were on remand. Out of the 26 convicts admitted, all were cases of child beyond control (Table 4.13).

6.4.3 Probation Home/Hostel

The number of juveniles admitted in probation institutions increased from 5 in 2017 to 9 in 2018.

6.5 Other juvenile sentencing

- (i) Some 19 juveniles (down from 18 in 2017) were under probation orders in 2018, of whom 18 were boys.
- (ii) There was no juvenile ordered to perform community service work in 2018 compared to 2 in 2017.

6. Longer time series

7.1 Reported offences

(i) General level of crimes, misdemeanours & contraventions

From 2008, the general level of crime and misdemeanour (offence rate) was 43.7 per 1,000 population. It, then, declined gradually to stabilize at around 33 from 2012 to 2014, increased to 37.8 in 2017 and fell to 35.9 in 2018 (Figure 3.1).

On the other hand, as from 2008, contravention rate per 1,000 population was on the rise from 99.4 to reach 182.3 in 2012. Thereafter, it oscillated around that level and then, on a rising trend from 2016 at 195.3 to reach 204.6 in 2018.

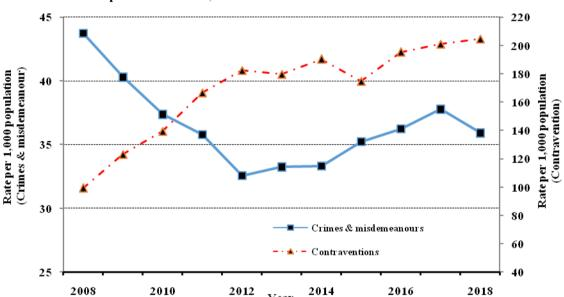


Figure 3.1 - Total offence rate (crimes and misdemeanours) & contravention rate - Republic of Mauritius, 2008 - 2018

(ii) Intentional homicide (committed) rate

From 2009 to 2012, the intentional homicide (committed) rate per 100,000 population declined from 3.2 to 2.5. It then increased to 2.7 and fell to reach 1.5 in 2014. It remained unchanged up to year 2016 and thereafter, rose to 2.8 in 2018.

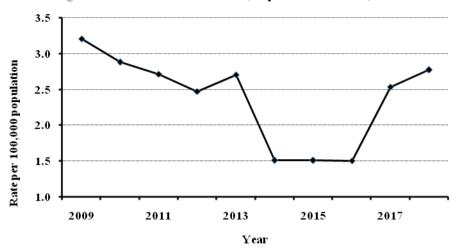


Figure 3.2 - Intentional homicide rate, Republic of Mauritius, 2009 - 2018

(iii) Offence rate for selected reported offences

The total assault rate per 100,000 population peaked at 1,163 in 2009 and thereafter moved on a declining trend to reach 853 in 2018 (Figure 3.3).

The rate of sexual violence and sexual exploitation per 100,000 population oscillated between 32 and 35 from 2008 to 2012. It increased to 45 in 2013 and peaked at 53 in 2015 and fell to 43 in 2017. In 2018, it then rose to 49.

In 2008, theft rate stood at 1,301 per 100,000 population and afterwards it was on a declining trend to attain 664 in 2012. It then moved on an increasing trend to reach 1,025 in 2017. In 2018, it fell to 852.

The drug offence rate per 100,000 population stood at 339 in 2008 and then, was on a general declining trend reaching 267 in 2016. It then rose to 337 in 2018.

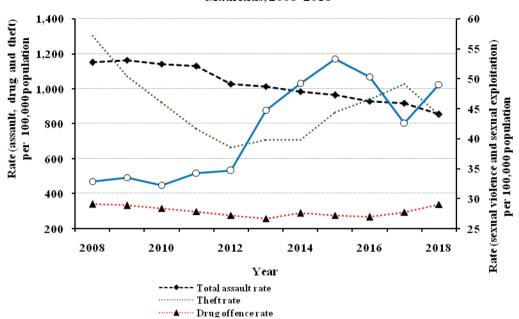


Figure 3.3 - Offence rate for selected reported offences, Republic of Mauritius, 2008-2018

(iv) Juvenile delinquency rate

The juvenile delinquency rate (excluding contraventions) reached its maximum in 2012 at 6.8 per 1,000 juvenile population and then declined to 5.5 the following year. From 2013 to 2016, it was on increasing trend to attain 6.4 in 2016. It then declined to 5.2 in 2017. In 2018, it rose to 5.6 (Figure 3.4).

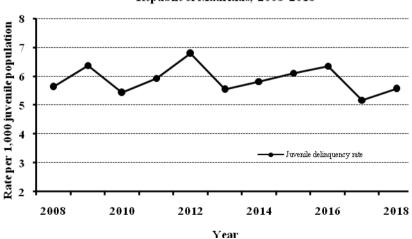
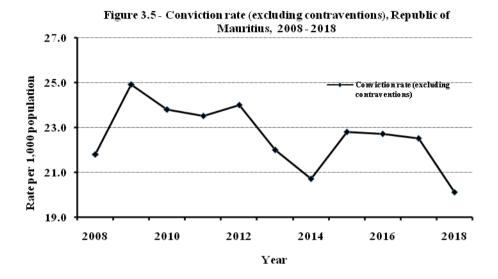


Figure 3.4 - Juvenile delinquency rate (excluding contraventions), Republic of Mauritius, 2008-2018

7.2 Convictions in Court

(i) Conviction rate (excluding contraventions)

From 2008, the conviction rate per 1,000 population was 21.8 (Figure 3.5). The sharpest increase was reached to 24.9 in 2009, gradually declining and fluctuating to reach a low rate at 20.7 in 2014. Thereafter, it increased to 22.8 in 2015 to finally reach its lowest rate of 20.1 in 2018.



(ii) Convictions for theft

The number of convictions for theft was 2,678 in 2008, increased to 3,522 in 2009 and thereafter, oscillated around 3,451 until 2015 (Figure 3.6). An abrupt increase of 4,997 was noticed in 2017 to eventually decrease to 4,204 in 2018.

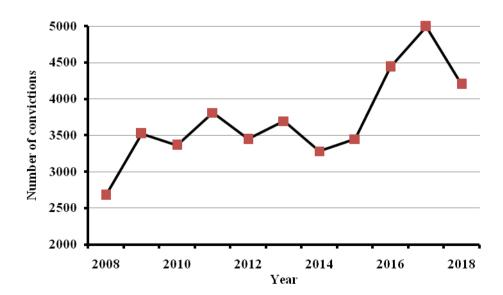


Figure 3.6 - Convictions for theft, Republic of Mauritius, 2008 - 2018

(iii) Convictions involving juveniles

The number of convictions involving juveniles was 97 in 2008. Thereafter, there was a general increasing trend with peaks noted in 2011 (299) and 2014 (401). A low rate of 170 was observed in 2018 (Figure 3.7).

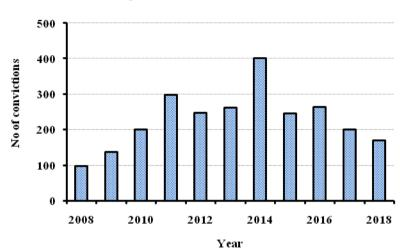


Figure 3.7 - Convictions involving juveniles, Republic of Mauritius, 2008 - 2018

7.3 Detainees

(i) Imprisonment rate

The imprisonment rate per 100,000 mid-year population increased gradually from 173.7 in 2008 to reached 214.2 in 2012. It, then, declined gradually to attain 168.5 in 2015 and increased, thereafter, to reach 193.4 in 2018 (Figure 3.8).

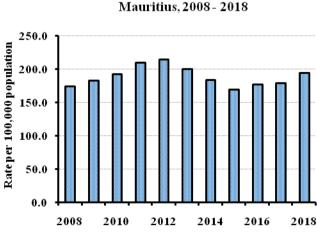


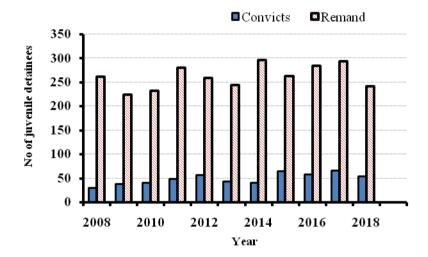
Figure 3.8 - Imprisonment rate, Republic of Mauritius, 2008 - 2018

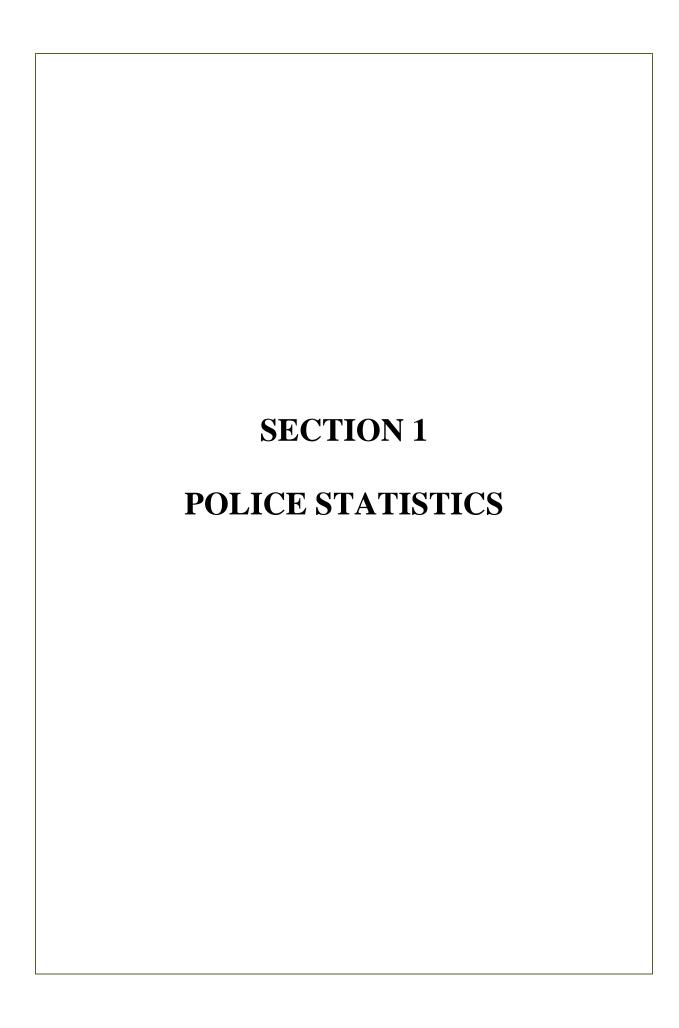
Year

(ii) Juveniles admitted to CYC/RYC

From 2008 to 2018, the juveniles on remand oscillated around an average of 262 whereas those convicted varied around an average of 49. Juvenile convicted and on remand in 2017 were 66 and 294 respectively and those of 2018 fell to 53 and 242 respectively in 2018.

Figure 3.9 - Juveniles admitted to CYC and RYC, Republic of Mauritius, 2008 - 2018





365,322

6,662

Table 1.1 - Cases reported by type, Island of Mauritius, Island of Rodrigues & Republic of Mauritius, 2015 - 2018

Number 2015 2016 2017 2018 Cases Island of Island of Republic of Mauritius Rodrigues Mauritius Mauritius Rodrigues Mauritius Mauritius **Rodrigues** Mauritius Mauritius Rodrigues Mauritius 5,700 207 5,907 5,942 150 6,092 6,374 116 6,490 6,311 258 6,569 Crimes¹ 585 90 675 581 54 635 752 24 776 1,055 129 of which drug offences 1,184 Misdemeanours¹ 37,658 933 38,591 38,836 873 39,709 40,420 882 41,302 784 38,888 38,104 of which drug offences 2,746 47 2,793 2,710 25 2,735 2,852 91 2,943 3,041 42 3,083 Contraventions 215,577 4,991 220,568 241,734 5,018 246,752 249,754 4,469 254,223 254,649 4,209 258,858 4,107 of which road traffic contraventions² 202,170 4,669 206,839 228,189 4,673 232,862 235,994 240,101 239,494 3,931 243,425 **Total offences** 258,935 6,131 265,066 286,512 6,041 292,553 296,548 5,467 302,015 299,064 5,251 304,315 **Total offences** 44,778 998 47,792 43,358 1,140 44,498 1,023 45,801 46,794 44,415 1,042 45,457 (excl. contraventions) 59,968 1,386 61,354 62,084 1,545 63,629 61,580 1,309 62,889 59,596 1,411 61,007 Other occurrences of which suicide 80 2 82 66 11 77 84 1 85 84 2 86 attempted suicide 420 1 421 356 0 356 295 2 297 253 1 254

7,586

356,182

358,128

6,776

364,904

358,660

7,517

326,420

348,596

318,903

Total cases

¹ Crimes and misdemeanours include the corresponding drug offences

² Figure for Island of Mauritius includes road traffic contraventions established by Photographic Enforcement Device (fixed camera)

⁰ for Nil

Table 1.2 - Offences reported by police divisions and units, Republic of Mauritius, 2016 - 2018

Number

			2016					2017					2018		
Police Divisions/units	Crime	Misde- meanour	Drug	Contra- vention	Total	Crime	Misde- meanour	Drug	Contra- vention	Total	Crime	Misde- meanour	Drug	Contra- vention	Total
Western (Lower P/Wilhems and B/River)	1,131	5,817	43	36,300	43,291	1,118	5,643	89	26,927	33,777	1137	5946	74	44421	51,578
Metro North (P/Louis North)	660	3,570	31	12,971	17,232	756	4,080	48	15,853	20,737	666	3701	73	13724	18,164
Metro South (P/Louis South)	453	2,466	43	17,131	20,093	554	2,679	34	21,988	25,255	496	2478	47	25593	28,614
Northern (Pamplemouses and R/Rempart)	963	8,140	102	34,819	44,024	941	8,928	103	45,449	55,421	919	8140	99	47147	56,305
Central (Upper P/Wilhems)	525	3,577	33	34,051	38,186	524	3,119	36	24,257	27,936	395	2820	27	25856	29,098
Southern (G/Port and Savanne)	631	5,286	38	27,769	33,724	673	5,393	48	22,403	28,517	608	5359	56	17301	23,324
Eastern:															
Flacq	481	4,395	30	17,373	22,279	501	4,775	23	17,022	22,321	475	3,942	28	16,619	21,064
Moka	132	1,743	7	13,462	15,344	166	1,915	21	11,095	13,197	174	1,693	25	16,323	18,215
Anti-Drugs Smuggling Unit	17	224	2,950	88	3,279	19	199	3,193	86	3,497	14	126	3,654	34	3,828
Photographic Enforcement Unit (camera)	Napp	Napp	Napp	45,366	45,366	Napp	Napp	Napp	62,662	62,662	Napp	Napp	Napp	45,526	45,526
Other units	368	908	14	2,404	3,694	370	837	9	2,012	3,228	372	858	13	2,105	3,348
Island of Mauritius	5,361	36,126	3,291	241,734	286,512	5,622	37,568	3,604	249,754	296,548	5,256	35,063	4,096	254,649	299,064
Island of Rodrigues	96	848	79	5,018	6,041	92	791	115	4,469	5,467	129	742	171	4,209	5,251
Republic of Mauritius	5,457	36,974	3,370	246,752	292,553	5,714	38,359	3,719	254,223	302,015	5,385	35,805	4,267	258,858	304,315

Note: Crime and misdemeanour exclude drug offences

Napp for not applicable

Table 1.3 - Offence rate by type, Island of Mauritius, Island of Rodrigues & Republic of Mauritius, 2015 - 2018

Rate per 1,000 population

		2015			2016			2017			2018	
Offences	Island of Mauritius	Island of Rodrigues	Republic of Mauritius		Island of Rodrigues	Republic of Mauritius	Island of Mauritius	Island of Rodrigues	Republic of Mauritius	Island of Mauritius	Island of Rodrigues	Republic of Mauritius
Crimes ¹	4.7	4.9	4.7	4.9	3.5	4.8	5.2	2.7	5.1	5.2	6.0	5.2
Misdemeanours ¹	30.9	22.2	30.6	31.8	20.7	31.4	33.1	20.7	32.7	31.2	18.2	30.7
Offence rate (excl. contraventions)	35.5	27.2	35.2	36.7	24.2	36.3	38.3	23.4	37.8	36.3	24.2	35.9
of which drug offences	2.7	3.3	2.7	2.7	1.9	2.7	2.9	2.7	2.9	3.4	4.0	3.4
Contraventions	176.6	119.0	174.7	197.9	118.7	195.3	204.4	104.8	201.0	208.3	97.8	204.6

¹ Crimes and misdemeanours include drug offences

Table 1.4 - Crimes reported by category, Republic of Mauritius, 2015 - 2018

				Number
Crimes	2015	2016	2017	2018
Crime against persons	470	469	418	437
Crime against property	3,203	3,412	3,725	3,328
Crime against morality	479	424	400	447
Crime against Lawful Authorities	58	60	59	54
Fraud and dishonesty	565	647	673	681
Drug offences	675	635	776	1,184
Crime not otherwise classified	457	445	439	438
Total	5,907	6,092	6,490	6,569

 ${\bf Table~1.5~- Reported~offences~according~to~the~International~Classification~of~Crime~for~Statistical}\\$

Purposes (ICCS), Republic of Mauritius, 2015 - 2018

Offences	2015	2016	2017	2018
Acts leading to death or intending to cause death	85	80	107	115
Intentional homicide	19	19	32	35
Murder	19	19	31	35
Murder of newly born child	0	0	0	0
Infanticide	0	0	0	0
Manslaughter	0	0	1	0
Attempted intentional homicide	12	9	14	11
Attempted murder	12	9	14	11
Non-intentional homicide	44	38	52	58
Wounds & blows causing death without intention to kill	1	2	3	1
Involuntary homicide	43	36	49	57
Illegal feticide	10	14	9	11
Abortion	10	14	9	11
Other acts leading to death or intending to cause death	0	0	0	0
Arson causing death	0	0	0	0
Acts causing harm or intending to cause harm to the person	21,320	22,977	28,665	24,799
Assaults and threats	12,911	12,523	12,556	11,651
Assault	12,172	11,741	11,602	10,793
Serious assault	307	304	337	320
Assaults causing loss of eye and limbs	1	0	3	0
Assault causing effusion of blood (Public functionary)	21	27	36	23
Assault causing sickness or incapacity for personal labour for > 20 days	15	11	9	10
Assault against an agent of Civil Authority	146	154	190	157
Assault with corrosive substance	9	10	3	7
Assault with premeditation	115	102	96	123
Minor assault	11,865	11,437	11,265	10,473
Simple Assaults	11,865	11,437	11,265	10,473
Other assaults or threats	739	782	954	858
Threatening in writing	18	27	28	31
Threatening in verbally	721	755	926	827
Acts against liberty	60	64	69	38
Hijacking	0	0	0	0
Sequestration	40	43	57	29
Child Protection Act (CPA)				
Abducting Child	20	21	12	9
Trafficking in persons	5	4	1	2
Child Protection Act (CPA)				
Child trafficking	5	4	1	2

Offences	2015	2016	2017	2018
Coercion	23	49	37	33
Extortion	3	7	13	15
Criminal intimidation	20	42	24	18
Negligence	6,335	8,248	13,947	11,020
Involuntary wounds & blows	513	496	591	442
Family abandonment	11	9	9	4
Traffic offences under Road Traffic Act				
Dangerous driving	142	163	125	245
Driving without due care and attention	1,442	1,369	1,573	1,635
Making use of cellular phone whilst driving	4,164	6,146	11,605	8,604
Driver failing to render reasonable assistance to any person injured in the accident	6	2	10	3
Child Protection Act (CPA)				
Child ill-treatment	49	52	22	79
Abandonment of Child	8	11	12	8
Dangerous acts	1,983	2,089	2,055	2,051
Offences under The Food Act	2	13	4	5
Administering Noxious Subst.	11	2	2	11
Traffic offences under Road Traffic Act				
Driving motor vehicle with alcohol concentration above prescribed limit	1,919	1,977	1,964	1,956
Cycling under the influence of intoxicating drink/drugs	14	8	22	12
In charge of a motor vehicle under influence of intoxicating drink/drugs	37	89	63	67
Discrimination	3	0	0	4
Other offences under Sex Discrimination Act	3	0	0	4
jurious acts of a sexual nature	673	636	539	620
Sexual violence	487	433	407	464
Rape	40	52	54	48
Sodomy	36	24	31	25
Sodomy (handicapped)	1	1	0	1
Sodomy (Minor)	12	15	22	12
Attempt upon chastity	140	107	113	136
Attempt upon chastity under the age of 12	53	40	47	23
Attempt upon chastity upon specified person	6	7	0	8
Sexual intercourse with minor under the age of 16	186	170	126	186
Sexual intercourse with a mentally handicapped person	0	4	3	0
Sexual intercourse with specified person	5	4	3	8
Offences under Sex Discrimination Act				
Sexual harrassment	8	9	8	17

Offences	2015	2016	2017	2018
Sexual exploitation	186	203	132	156
Procuring, enticing and exploiting prostitutes	1	0	0	0
Brothel keeping	3	6	1	7
Child Protection Act (CPA)				
Causing child to be sexually abused; accessing to a brothel; and engaging in prostitution	182	197	131	149
Acts against property involving violence or threat against a person	1,198	1,240	1,398	1,236
Robbery	1,165	1,202	1,367	1,214
Larceny on public road	457	487	544	460
Larceny in dwelling house with menace & bodily fear	6	3	3	4
Larceny with violence by night breaking	8	12	8	16
Larceny armed with offensive weapon	96	147	160	106
Larceny with wounding	14	12	15	22
Larceny aggravating circumstances (violence)	473	394	520	483
Larceny with aggravating circumstances upon minors/handicapped persons	2	1	3	2
Larceny using mask	3	10	9	8
Larceny having in possession a firearm or mock firearm	0	0	1	1
Larceny by two or more individuals	106	136	104	112
Other acts against property involving violence or threat against a person	33	38	31	22
Attempt at larceny with aggravating circumstances	33	38	31	22
Acts against property only	14,830	15,955	17,246	14,778
Burglary	1,634	1,779	1,900	1,680
Larceny by night breaking	744	894	959	819
Larceny (day) breaking	767	765	803	726
Larceny false key	5	7	3	13
Larceny scaling	118	113	135	122
Theft	10,935	11,880	12,967	10,777
Attempt at larceny	554	518	560	449
Larceny of Auto/Motorcycles	526	433	555	368
Larceny of Car/Van	124	89	103	78
Larceny of heavy motor vehicles	16	16	22	12
Larceny of cellular phones	526	616	818	737
Larceny by servant or any person in receipt of wages	195	208	225	207
Praedial larceny	316	368	284	343
Bicycle larceny	222	272	267	172
Other simple larcenies	7,630	8,374	9,180	7,698
Larceny from motor vehicles	826	986	953	713

 $\textbf{Table 1.5 (cont'd) - Reported offences according to the International Classification of Crime for a content of the content$

Statistical Purposes (ICCS) , Republic of Mauritius, 2015 - 2018

Offences	2015	2016	2017	2018
Intellectual property offences	31	28	13	15
Breach of Copyright Act	31	28	13	1:
Property damage	2,223	2,265	2,358	2,27
Damaging public property, private enterprise or vehicle	87	100	96	8
Damaging property by band	31	33	39	6
Damaging goods and chattel	1,084	1,058	1,098	98
Damaging motor vehicles	963	1,022	1,058	1,08
Arson	58	52	67	5
Other acts against property only	7	3	8	32
Illegal Squatting	7	3	8	3
cts involving controlled drugs or other psychoactive substances	3,468	3,370	3,719	4,26
Drug offences	3,468	3,370	3,719	4,26
cts involving fraud, deception or corruption	1,709	1,680	1,757	1,71
Fraud	725	591	655	54.
Issuing cheque without provision	371	277	289	23
Swindling	354	313	362	30
Impersonation	0	1	4	
Forgery/counterfeiting	167	269	255	32.
Forgery of passport/making use of forged passport	4	0	7	
Making use of forged document	27	39	38	4
Counterfeiting bank notes	13	18	31	8
Possession of counterfeit bank notes	2	10	12	1
Uttering of counterfeit bank notes	1	1	3	
Forgery	120	201	164	16
Corruption	677	675	671	71.
Embezzlement by person in receipt of wages	31	41	38	3
Embezzlement (simple)	632	617	621	66
Offences under Prevention of Corruption Act (POCA)				
Bribery by Public Official	2	2	2	
Bribery of Public Official	6	10	6	
Other offences under POCA	6	5	4	
Acts involving the proceeds of crime	100	110	129	9
Receiving and Possession of stolen property	100	110	129	9
Other acts involving fraud, deception or corruption	40	35	47	4
Demanding money or property by threat of false accusation	37	35	43	41
Usurping public function	3	0	4	

Offences	2015	2016	2017	2018
Acts against public order, authority and provisions of the State	5,360	5,828	6,352	9,121
Acts against public order behavioural standards	2,094	2,200	2,476	4,931
Taking part in a Riot	1	0	0	0
Effecting Public Mischief	16	23	25	11
Idle and disorderly person	18	22	27	14
Rebellion by 3 or more persons(Rebellion by 3 or more armed persons)	2	0	0	9
Taking part in an unlawful assembly	0	1	5	2
Rogue and vagabond	525	564	628	632
Mendicity	0	1	0	1
Playing music causing nuisance	92	74	111	95
Illegal littering	537	929	1,193	3,534
Discarding/placing/throwing any litter or other article in any canal, drain or public place	17	9	56	17
Drunkenness	38	20	17	20
Drinking in a public place	845	552	412	594
Unnecessary horning in any place	3	5	2	2
Acts against public order sexual standards	130	158	107	106
Dealing in obscene matters	4	11	5	8
Bestiality	0	0	1	0
Sollicits/importunes another person for immoral purpose	13	37	32	22
Indecent act in public	67	51	39	50
Bigamy	3	1	1	2
Indecency	43	58	29	24
Acts contrary to public revenue or regulatory provisions	373	336	337	350
Smuggling	2	1	1	3
Offences under Excise Act				
Selling liquor, rum or compounded spirit during prohibited hours	12	4	11	20
Obtain, consume, take away any liquor, rum or compounded spirit during prohibited hours	69	45	42	41
Allowing licensed premises to remain open during prohibited hours	116	99	96	75
Remaining in licensed premises outside opening time	17	40	36	17
Trading without sign board	70	43	67	45
Selling liquor, rum and compounded spirits on eve of, day of election and counting of votes (Representation of People's Act)	2	0	0	0
Offences under Gambling Regulatory Authority Act				
Operating casino/Gaming house without licence	1	1	0	0
Carrying out business of a Bookmaker without Licence	0	0	0	17
Other offences under Gambling Regulatory Authority Act	47	59	60	92
Cancer Stronger Gamoning Regulatory Authority Act	7/	37	00	74

Offences	2015	2016	2017	2018
Revenue offences				
Offences under Companies Act	9	10	11	12
Possession/Importation of prohibited/restricted goods	23	21	10	25
Other offences under Customs Act	5	13	3	3
Acts against the justice system	2,753	3,132	3,419	3,715
Swearing false affidavit	35	33	23	22
Giving false evidence	0	1	1	0
Perjury	1	0	1	0
Failing to pay alimony	278	242	240	210
Escape from lawful custody	16	18	15	16
Conspiracy	38	24	39	42
Breach of HCs regulations	79	90	64	97
Harbouring criminal	1	0	2	0
Offences under Bail Act				
Fail to surrender to Custody/Court	1	4	2	2
Interferes with witnesses	1	1	2	10
Breach of other conditions	2,303	2,719	3,030	3,316
Acts related to democratic elections	0	0	0	0
Offences under Representation of People Act	0	0	0	0
Acts contrary to labour law	1	1	0	0
Child labour	1	1	0	0
Other acts against public order, authority and provisions of the State	9	1	13	19
Offences under Civil Status Act				
Concealment of birth	0	0	0	0
Other offences under Civil Status Act	9	1	13	19
cts against public safety and state security	199,474	223,470	225,169	231,315
Acts involving weapons, explosives and other destructive materials	152	151	205	209
Bearing Offensive Weapon	123	131	183	179
Offences under Firearm Act				
Possession of firearm without licence	13	5	8	13
Possession of ammunition without licence	10	7	6	7
Possession of firearm with intent to endanger life	6	7	6	7
Offences under Explosive Act				
Offences under Explosive Act	0	1	2	3
Acts against computer systems	207	211	224	203
Computer misuse and Cybercrime Act				
1				400
Breach of computer misuse and Cybercrime Act	196	211	220	199

Offences	2015	2016	2017	2018
Acts against state security	0	0	1	ĺ
Sedition	0	0	1	(
Non-injurious traffic violations	199,115	223,108	224,739	230,903
Traffic offences under Road Traffic Act				
Failing to wear seat belt whilst driving	6,702	8,539	10,875	9,84
Protective helmet improperly secured	1,714	1,485	1,984	1,63
Rider/Pillion rider failing to wear protective helmet	498	525	861	84
Failing to provide specimen for Breath Test	574	448	347	41
Speeding				
Exceeding speed limit	39,395	41,585	30,877	41,88
Contraventions established by Photographic Enforcement Unit (fixed camera)	19,078	45,366	62,662	45,52
Using vehicle without motor vehicle licence	245	927	265	28
Motor vehicle licence not affixed	8,839	8,800	10,588	12,3
Failing to produce driving licence on demand	23,224	22,793	22,851	26,1
Worn out tyre	3,095	2,873	2,675	3,00
Allowing oil to drop	399	352	296	13
Failing to comply with traffic sign	2,798	3,499	2,824	4,2
Breach of conditions attached to provisional licence	11,651	9,076	7,459	7,6
Overtaking on uninterrupted white line	1,135	1,671	1,385	1,8
Parking on prohibited area	1,704	1,161	1,601	1,8
Parking on double yellow line	1,446	1,868	2,759	3,0
Driving without licence	1,099	1,012	942	1,0
Driving under disqualification	83	67	66	
Inoperative insurance policy	212	122	148	4
Breach of condition attached to carriers licence	795	716	802	7
Load not properly secured	222	290	256	2
No tail light	748	712	619	7
Driving a vehicle in a dangerous condition	104	115	81	1
Using motor vehicle for another purpose	918	527	409	4
Expired certificate of fitness	130	144	153	2
Failing to effect transfer	323	272	210	2
Parking on footpath/pavement	856	1,018	1,237	1,8
Wearing Full Face protective helmet when not riding motorcycle/autocycle	33	4	35	
Failing to give name and address	455	463	472	4
Failing to report accident within delay	223	186	244	2.
Fittings out of order	2,177	1,746	1,761	2,8
Admitting/carrying more passengers	117	86	54	:

 $\textbf{Table 1.5 (cont'd) - Reported offences according to the International Classification of Crime for a content of the content$

Statistical Purposes (ICCS), Republic of Mauritius, 2015 - 2018

Offences	2015	2016	2017	2018
Failing to produce driving licence/Certificate of insurance within delay	1,599	1,115	818	690
Failing to stop when signaled by a police officer in uniform	1,764	1,556	1,808	1,894
Failing to pick up passengers at bus stop	100	73	69	66
Inefficient silencer	2,438	2,063	1,808	2,574
Leaving engine 'On' while vehicle is stationary	18	25	81	35
Bicycle contravention	127	181	115	41
Other traffic offences	62,077	59,647	52,242	55,138
Acts against the natural environment	44	53	49	50,150
Offences against Environment	••			
Carrying an activity without an EIA licence or PER	0	3	3	0
	27	33	34	36
Illegal dumping				
Deposit/dispose any waste into the marine environment	3	2	0	0
Offences under The Wild Life and National Parks Act	6	2	2	3
Offences under Forest and Reserve Act	1	0	1	1
Obstructing an authorised officer	7	13	9	10
Other criminal acts not elsewhere classified	16,905	17,264	17,014	16,300
Torture by public official	1	0	0	0
Selling tobacco products, including cigarette to a child	5	17	26	20
Debauching youth	0	0	0	1
Exposing a child to harm	16	15	16	21
Outrage against public functionary	209	209	179	175
Molesting Public Officers	182	168	165	141
Found in a place of amusement during prohibited hours	191	102	0	49
False and Malicious denunciation in writing	34	41	27	31
Allowing a place of amusement to remain open during prohibited hours	40	32	3	4
Insult (by means of writing only)	17	55	22	38
Defacing road and building	11	12	10	6
Bomb Hoaxes	0	2	4	8
Refusing to sell	1	0	0	1
Publishing matter without description of author	1	4	5	11
Selling at a higher than maximum/mark-up/retail price	2	8	2	1
Failing to affix price label	2	32	54	9
Unruly & disruptive passenger	2	3	2	3
Inciting to disobedience or resistance to law	3	1	1	0
Breach of Information and Communication Technology Act	1,115	1,191	1,193	1,182
Illegal slaughtering and other offences under The Meat Act	0	2	0	2
Keeping animal which makes noise in any premises	14	18	22	13

Table 1.5 (cont'd) - Reported offences according to the International Classification of Crime for

Statistical Purposes (ICCS), Republic of Mauritius, 2015 - 2018

Offences	2015	2016	2017	2018
Insult verbally	2,469	2,500	2,567	2,661
Affixing poster at a public place other than at a designated one	6	7	6	4
Carrying waste without a waste carrier licence	4	4	2	2
Smoking in prohibited area	1,848	1,952	1,620	1,808
Failing to register dog	50	31	30	18
Allowing dog to stray	158	168	175	149
Using for the purpose of trade any unassized instrument, weight and measures	9	2	3	1
Disturbance	274	246	241	213
Trading without licence	546	535	758	430
Obstructing pavement/Exposing articles on pavement	48	86	153	123
Lights a fire in any street or public place	11	4	8	7
Child Protection Act (CPA)				
Selling liquor, rum or compounded spirits to a child	1	3	0	2
Allowing a child to have access to licensed premises for liquor, etc.	0	3	0	0
Other	9,635	9,811	9,720	9,166
Commits an offence punishable by fine > Rs 1000	0	0	5	0
Contraventions not otherwise classified	6,712	6,673	6,691	5,698
Crime not otherwise classified(OTHER CRIMES)	180	188	150	164
All other offences (under Misdemeanour)-Misdemeanour not otherwise classified	2,743	2,950	2,874	3,304
Total	265,066	292,553	302,015	304,315
of which road traffic offences	206,839	232,862	240,101	243,425

Table 1.6 - Offence rate for reported offences according to the International Classification of Crime for Statistical Purposes (ICCS), Republic of Mauritius, 2015 - 2018

Rate per 100,000 population Offences 2015 2016 2017 2018 Acts leading to death or intending to cause death 6.7 6.3 8.5 9.1 of which intentional homicide 1.5 1.5 2.5 2.8 of which murder 1.5 1.5 2.5 2.8 attempted intentional homicide 1.0 0.7 1.1 0.9 non-intentional homicide 3.5 3.0 4.1 4.6 Acts causing harm or intending to cause harm to the person 1,688.6 1,818.6 2,266.7 1,959.9 of which assault 964.0 929.3 917.4 853.0 24.3 24.1 26.6 25.3 of which serious assault 939.7 905.2 890.8 827.7 minor assault (simple assaults) Injurious acts of a sexual nature 53.3 50.3 42.6 49.0 of which sexual violence 38.6 34.3 32.2 36.7 of which rape 3.2 4.1 4.3 3.8 3.9 3.2 4.2 3.0 sodomy sexual exploitation 14.7 16.1 10.4 12.3 of which causing child to be sexually 15.6 10.4 11.8 abused; accessing to a brothel; and 14.4 engaging in prostitution Acts against property involving violence or threat against a person 94.9 98.1 110.5 97.7 92.3 95.1 108.1 95.9 of which robbery 1,174.6 1,262.8 1,363.7 1,167.9 Acts against property only of which burglary 129.4 140.8 150.2 132.8 866.1 940.3 1,025.4 851.7 theft property damage 176.1 179.3 186.5 179.7 **Drug offences** 274.7 266.7 294.1 337.2 Acts involving fraud, deception or corruption 135.4 133.0 138.9 135.5 57.4 51.8 42.9 Fraud 46.8 13.2 20.2 Forgery/counterfeiting 21.3 25.4 53.6 53.1 56.2 Corruption 53.4 Acts involving the proceeds of crime (receiving and possession of 7.9 8.7 10.2 7.6 stolen property) Other acts involving fraud, deception or corruption 3.2 2.8 3.7 3.4 Other offences 17,565.5 19,518.8 19,656.9 20,294.4 Overall offence rate 20,993.6 23,154.7 23,882.0 24,050.8 16,381.9 18,986.1 19,238.5 of which road traffic offences 18,430.3

3,524.3

3,625.0

3,779.2

3,592.6

Overall offence rate (excluding contraventions)

Table 1.7 - Reported number of victims¹ by type of selected offences² and district, Republic of Mauritius, 2018

											Num	ber
Offences	Port Louis	Pamplem ouses	Riviere du Rempart	Flacq	Grand Port	Savanne	Plaines Wilhems	Moka	Black River	Rodrigues	Total	Rate
Acts leading to death or intending to cause death	12	12	12	15	4	4	20	13	13	4	109	8.6
Intentional homicide	7	3	4	6	1	1	8	1	4	2	37	
Murder	7	3	4	6	1	1	8	1	4	2	37	
Manslaughter	0	0	0	0	0	0	0	0	0	0	0	
Attempted intentional homicide	3	1	0	1	0	0	2	4	2	0	13	
Attempted murder	3	1	0	1	0	0	2	4	2	0	13	
Non-intentional homicide	2	8	8	8	3	3	10	8	7	2	59	
Wounds & blows causing death without intention to kill	0	0	0	0	0	0	1	0	0	0	1	
Involuntary homicide	2	8	8	8	3	3	9	8	7	2	58	
Acts causing harm or intending to cause harm to the person	1,785	1,265	1,311	1,416	945	1,003	2,078	683	742	262	11,490	908.1
Assault	1,621	1,206	1,240	1,340	903	963	1,989	642	691	246	10,841	
Serious assault	79	25	19	43	34	11	71	16	24	13	335	
Assaults causing loss of eye and limbs	0	0	0	0	0	0	0	0	0	0	0	
Assault causing effusion of blood (Public functionary)	5	1	2	4	6	2	4	0	2	0	26	
Assault causing sickness or incapacity for personal labour for > 20 days	9	0	0	0	0	1	0	0	0	1	11	
Assault against an agent of Civil Authority	35	17	10	26	20	7	31	10	5	2	163	
Assault with corrosive substance	1	3	0	1	0	0	2	0	1	0	8	
Assault with premeditation	29	4	7	12	8	1	34	6	16	10	127	
Minor assault	1,542	1,181	1,221	1,297	869	952	1,918	626	667	233	10,506	
Simple Assaults	1,542	1,181	1,221	1,297	869	952	1,918	626	667	233	10,506	
Acts against liberty	13	1	3	8	4	0	3	3	4	1	40	
Sequestration	7	1	2	8	3	0	2	3	3	0	29	
Abducting Child	6	0	1	0	1	0	1	0	1	1	11	

Table 1.7 (cont'd) - Reported number of victims by type of selected offences and district, Republic of Mauritius, 2018

 $Table 1.7 \ (cont'd) - Reported \ number \ of \ victims^1 \ by \ type \ of \ selected \ of fences^2 \ and \ district, \ Republic \ of \ Mauritius, 2018$

											Num	ber
Offences	Port Louis	Pamplem ouses	Riviere du Rempart	Flacq	Grand Port	Savanne	Plaines Wilhems	Moka	Black River	Rodrigues	Total	Rate ³
Acts against public order, authority and provisions of the State	1	4	4	0	0	0	14	0	0	0	23	1.8
Acts against public order sexual standards	1	4	4	0	0	0	14	0	0	0	23	
Sollicits/importunes another person for immoral purpose	1	4	4	0	0	0	14	0	0	0	23	
Other criminal acts not elsewhere classified	7	0	0	10	0	0	3	1	0	1	22	1.7
Exposing a child to harm	7	0	0	10	0	0	3	1	0	0	21	
Debauching youth	0	0	0	0	0	0	0	0	0	1	1	

¹A person may be victim of one or more offence and/or an offence may involve one or more victim.

²Includes selected offences against persons and morality only (see list in Glossary)

³ Rate of victimisation per 100,000 population

⁰ for Nil

Table 1.8 - Victims of selected offences¹ by socio-demographic and other characteristics, Republic of Mauritius, 2017 & 2018

¹A person may be victim of one or more offence and/or an offence may involve one or more victim.

² Non intentional homicides

 $Table \ 1.9 - Drug \ of fences \ reported \ by \ type \ of \ drugs, \ Republic \ of \ Mauritius, \ 2015 - 2018$

					Number
Drug offences		2015	2016	2017	2018
Heroin		746	857	974	721
Importation		10	27	17	29
Dealing		10	5	24	8
Possession for the purpose of :		657	769	885	628
	Possession	490	606	709	476
	Dealing	77	94	111	111
	Consumption	90	69	65	41
Consumption		62	41	43	35
Other		7	15	5	21
Cannabis		2,297	1,933	1,707	1,845
Importation		13	10	15	16
Cultivation		957	807	634	746
Dealing		158	110	21	65
Possession for the purpose of :		954	804	879	892
1 ossession for the purpose of .	Possession	859	719	694	726
	Dealing	9	12	111	80
	Cultivation	9 86	73	74	
	Cullivation				86
Consumption		207	195	151	104
Other		8	7	7	22
Cannabinoids (Synthetic)		117	305	691	1,317
Importation		7	8	4	10
Possession		104	288	654	1238
Dealing		1	3	3	16
Consumption		1	2	7	12
Other		4	4	23	41
Sedatives/Tranquilizers		141	168	142	185
Importation		1	1	7 5	5 18
Dealing Possession for the purpose of:		2 128	8 143	1 27	158
rossession for the purpose of :	Possession	110	143 115	92	87
	Dealing	18	28	35	71
Consumption	Dearing	7	11	1	1
Other		3	5	2	3
Buprenorphine		38	26	25	10
Importation		0	0	0	0
Dealing		2	0	2	0
Possession for the purpose of :		25	26	16	9
	Possession	21	17	15	7
	Dealing	4	5	1	2
	Consumption	0	4	0	$0 \\ 0$
Consumption Other		8 3	$0 \\ 0$	1 6	1
Other drugs		1 29	81	180	189
Importation		2	5	16	18
Dealing		1	1	0	3
Possession for the purpose of :		47	63	100	137
pa-pose or -	Possession	45	59	88	111
	Dealing	2	4	12	26
Consumption		2	0	6	2
Other		77	12	58	29
Total		3,468	3,370	3719	4267

Table 1.10 - Quantity of drugs seized by type of drugs, Republic of Mauritius, 2015 - 2018

Descrip	TI *4		Quantity						
Drugs	Unit —	2015	2016	2017	2018				
Heroin	Kgs	13.1	17.1	173.1	131.9				
Gandia	Kgs	79.4	82.5	88.2	100.0				
Synthetic Cannabinoids	Kgs	0.9	1.0	6.8	12.8				
Other drugs	Kgs	5.4	2.1	5.8	18.8				
Buprenorphine	Pills/ Tablets	391	7	12,792	618				
Sedatives/Tranquilizers	Pills/ Tablets	1,084	6,215	18,551	3,949				
Ecstasy	Pills/ Tablets	NA	89	706	788				

NA for not available

Revised other drugs & sedatives /tranquilizers for 2017

 $Table~1.11~-~Persons~arrested~by~the~Anti-Drug~and~Smuggling~Unit^1~by~adult/juvenile~and~sex,~Island~of~Mauritius,~2015~-~2018$

Number

				Per	sons arreste	d			
Drugs		Adult			Juvenile			Total	
	Male	Female	Both sexes	Male	Female	Both sexes	Male	Female	Both sexes
2015	1,669	53	1,722	48	1	49	1,717	54	1,771
Heroin	544	21	565	5	0	5	549	21	570
Gandia	898	26	924	34	1	35	932	27	959
Sedatives/ Tranquilizers	79	2	81	0	0	0	79	2	81
Buprenorphine	17	0	17	0	0	0	17	0	17
Synthetic Cannabinoids	91	3	94	9	0	9	100	3	103
Other drug offences	40	1	41	0	0	0	40	1	41
2016	1,749	63	1,812	48	3	51	1,797	66	1,863
Heroin	653	19	672	2	0	2	655	19	674
Gandia	702	28	730	33	2	35	735	30	765
Sedatives/ Tranquilizers	71	5	76	1	0	1	72	5	77
Buprenorphine	14	2	16	2	0	2	16	2	18
Synthetic Cannabinoids	243	4	247	10	1	11	253	5	258
Other drug offences	66	5	71	0	0	0	66	5	71
2017	2,188	74	2,262	32	0	32	2,220	74	2,294
Heroin	746	28	774	3	0	3	749	28	777
Gandia	716	25	741	14	0	14	730	25	755
Sedatives/ Tranquilizers	97	4	101	0	0	0	97	4	101
Buprenorphine	22	1	23	0	0	0	22	1	23
Synthetic Cannabinoids	510	9	519	15	0	15	525	9	534
Other drug offences	97	7	104	0	0	0	97	7	104
2018	2,583	132	2,715	56	3	59	2,639	135	2,774
Heroin	531	38	569	7	1	8	538	39	577
Gandia	759	38	797	18	2	20	777	40	817
Sedatives/ Tranquilizers	100	3	103	0	0	0	100	3	103
Buprenorphine	7	1	8	0	0	0	7	1	8
Synthetic Cannabinoids	1,059	39	1,098	31	0	31	1,090	39	1,129
Other drug offences	127	13	140	0	0	0	127	13	140

¹ The above figures relate to cases reported at **Anti Drugs and Smuggling Unit (ADSU)** only

⁰ for Nil

Table 1.12 - Drug reported offences at the Anti-Drug and Smuggling Unit¹ by district, Island of Mauritius, 2015 - 2018

District	2015	1 1	2016		2017	I I	2018	
District	Number	Rate ²	Number	Rate ²	Number	Rate ²	Number	Rate ²
Port Louis	1 766 1	6.4	609	5.1	692	5.8	901	7.6
Pamplemousses	244	1.7	169	1.2	197	1.4	268	1.9
Riviere du Rempart	189	1.7	177	1.6	180	1.7	258	2.4
Flacq	241	1.7	257	1.9	256	1.8	304	2.2
Grand Port	273	2.4	304	2.7	389	3.4	440	3.9
Savanne	231	3.4	225	3.3	222	3.2	260	3.8
Plaine Wilhems	860	2.3	940	2.6	974	2.6	922	2.5
Moka	121	1.5	116	1.4	133	1.6	124	1.5
Black River	178	2.2	153	1.9	150	1.8	177	2.1
Total	3,103	2.5	2,950	2.4	3,193	2.6	3,654	3.0

¹ The above figures relate to cases detected by **Anti Drugs and Smuggling Unit (ADSU)** only

² Rate per 1,000 population

 $Table \ 1.13 - Road \ traffic \ contraventions, \ Republic \ of \ Mauritius, \ 2015 - 2018$

				Number
Offences	2015	2016	2017	2018
Exceeding speed limit	58,473	86,951	93,539	87,408
Driving motor vehicle with alcohol concentration above prescribed limit ¹	1,919	1,977	1,964	1,956
Driving without due care and attention	1,442	1,369	1,573	1,635
Dangerous driving	142	163	125	245
Bicycle contraventions	127	181	115	41
Failing to comply with traffic sign	2,798	3,499	2,824	4,252
Failing to stop when signaled by a police officer	1,764	1,556	1,808	1,894
Overtaking on uninterrupted white line	1,135	1,671	1,385	1,803
Failing to wear seat belt whilst driving	6,702	8,539	10,875	9,841
Protective helmet improperly secured	1,714	1,485	1,984	1,634
Making use of cellular phone whilst driving	4,164	6,146	11,605	8,604
Breach of conditions attached to provisional licence	11,651	9,076	7,459	7,627
Breach of condition attached to carriers licence	795	716	802	769
Driving without licence	1,099	1,012	942	1,000
Failing to produce driving licence on demand	23,224	22,793	22,851	26,141
Failing to produce driving licence/Certificate of insurance within delay	1,599	1,115	818	690
Motor vehicle licence not affixed	8,839	8,800	10,588	12,376
Inoperative insurance policy	212	122	148	400
Worn out tyre	3,095	2,873	2,675	3,002
Allowing oil to drop	399	352	296	188
Parking on double yellow line	1,446	1,868	2,759	3,084
Parking on prohibited area	1,704	1,161	1,601	1,849
Parking on footpath/pavement	856	1,018	1,237	1,841
Fittings out of order	2,177	1,746	1,761	2,849
No tail light	748	712	619	720
Inefficient silencer	2,438	2,063	1,808	2,574
Other	66,177	63,898	55,940	59,002
Total	206,839	232,862	240,101	243,425

¹ Formerly 'Driving under the influence of liquor'

Table 1.14 - Number of payments effected under the Cumulative Road Traffic Offences (CRTO) System by offence and Court, 2018

							Courts						Island of	Republic
Offences	Black River	Upper P/ Wilhems ¹	Flacq	Grand Port	Moka	Pample- mousses	P/Louis Div 2	P/Louis Div 3	Riviere du Rempart	Lower P/ Wilhems ²	Savanne	Rodrigues		of Mauritius
Exceeding speed limit by more than 15 but not more than 25 kilometres per hour	1,004	1,535	581	420	804	1,735	1,770	685	431	1,564	228	71	10,757	10,828
Exceeding speed limit by more than 25 kilometres per hour	192	326	150	112	173	342	244	202	86	366	40	16	2,233	2,249
Using a hand held microphone or telephone handset whilst driving	303	1,212	357	377	528	767	114	787	140	716	131	14	5,432	5,446
Failing to wear a seat belt whilst driving a motor vehicle	216	1,024	763	612	383	740	120	452	176	627	241	114	5,354	5,468
Failing to comply with traffic sign whilst driving by crossing a continuous white line on a road	219	205	103	45	75	95	8	236	5	348	46	2	1,385	1,387
Failing to wear securely a prescribed protective helmet while riding a motorcycle or an auto cycle	47	67	134	66	37	193	98	169	75	49	22	56	957	1,013
Failing to comply with traffic sign by not conforming to the requirements of a traffic light	28	142	75	21	38	61	13	82	21	113	11	0	605	605
Failing to allow free and uninterupted passage to a pedestrian using a crossing	3	7	8	9	6	9	4	19	1	4	1	3	71	74
Carrying a load insecurely fastened & falling, or liable to fall, from a vehicle, or projecting from a vehicle	11	19	27	16	10	27	7	11	11	6	1	7	146	153
Overtaking or passing a vehicle which has stopped at a pedestrian crossing	19	0	25	0	2	8	0	4	0	1	1	1	60	61
Using a motor vehicle as a bus, contract bus, taxi or contract car without a public service vehicle licence	57	30	36	28	4	63	0	30	2	27	35	0	312	312
Total	2,099	4,567	2,259	1,706	2,060	4,040	2,378	2,677	948	3,821	757	284	27,312	27,596

¹ Curepipe ² Rose Hill

⁰ for Nil

Table 1.15 - Number of payments effected under the Cumulative Road Traffic Offences (CRTO) System by offence and month, Republic of Mauritius, 2018

Offences	January	February	March	April	May	June	July	August	September	October	November	December	Total
Exceeding speed limit by more than 15 but not more than 25 kilometres per hour	1,060	850	1048	1138	1347	1090	919	648	895	812	660	361	10,828
Exceeding speed limit by more than 25 kilometres per hour	185	164	243	214	278	252	210	149	205	156	137	56	2,249
Using a hand held microphone or telephone handset whilst driving	308	541	534	564	583	470	540	462	527	375	363	179	5,446
Failing to wear a seat belt whilst driving a motor vehicle	375	638	543	537	593	535	482	452	460	358	319	176	5,468
Failing to comply with traffic sign whilst driving by crossing a continuous white line on a road	39	101	100	241	141	129	169	129	82	108	98	50	1,387
Failing to wear securely a prescribed protective helmet while riding a motorcycle or an auto cycle	57	106	105	73	130	103	80	83	71	70	83	52	1,013
Failing to comply with traffic sign by not conforming to the requirements of a traffic light	34	41	62	60	47	47	57	48	48	68	56	37	605
Failing to allow free and uninterupted passage to a pedestrian using a crossing	2	9	2	8	10	5	4	4	9	11	6	4	74
Carrying a load insecurely fastened & falling, or liable to fall, from a vehicle, or projecting from a vehicle	5	6	11	14	16	13	19	12	20	19	7	11	153
Overtaking or passing a vehicle which has stopped at a pedestrian crossing	1	2	19	3	2	2	2	0	2	2	2	24	61
Using a motor vehicle as a bus, contract bus, taxi or contract car without a public service vehicle licence	5	16	33	32	50	35	38	30	39	17	13	4	312
Total	2,071	2,474	2,700	2,884	3,197	2,681	2,520	2,017	2,358	1,996	1,744	954	27,596

55

56

Table 1.16 - Number of payments effected under the Cumulative Road Traffic Offences (CRTO) System by month and Court, Republic of Mauritius, 2018

	Courts													
Month	Black River	Upper P/Wilhems ¹	Flacq	Grand Port	Moka	Pample- mousses	P/Louis Div 2	P/Louis Div 3	Riviere du Rempart	Lower P/Wilhems ²	Savanne	Rodrigues	Island of Mauritius	Republic of Mauritius
January	176	343	150	135	146	238	265	143	72	308	82	13	2,058	2,071
February	199	415	176	166	146	392	197	256	99	286	123	19	2,455	2,474
March	180	558	296	135	163	402	188	243	81	343	73	38	2,662	2,700
April	213	549	227	128	203	416	202	323	86	446	63	28	2,856	2,884
May	217	646	198	159	223	435	331	264	134	474	89	27	3,170	3,197
June	182	598	116	165	232	349	281	185	104	366	72	31	2,650	2,681
July	207	422	196	147	210	365	214	249	109	325	56	20	2,500	2,520
August	164	229	183	180	155	333	117	242	73	264	55	22	1,995	2,017
September	170	363	247	180	193	363	195	204	62	296	70	15	2,343	2,358
October	175	225	179	142	181	333	148	214	75	262	41	21	1,975	1,996
November	149	123	178	133	139	342	114	195	31	276	33	31	1,713	1,744
December	67	96	113	36	69	72	126	159	22	175	0	19	935	954
Total	2,099	4,567	2,259	1,706	2,060	4,040	2,378	2,677	948	3,821	757	284	27,312	27,596

¹ Curepipe

0 for Nil

Table 1.17 - Number of persons convicted by number of Road traffic offences for the Cumulative Road Traffic Offences (CRTO), Republic of Mauritius, 2018

Number of offences	Number of persons convicted	%
1	20,917	87.4
2	2,532	10.6
3	390	1.6
4	81	0.3
5	23	0.1
6 and above	1	0.0
Total	23,944	100.0

² Rose Hill

Table 1.18 - Offences involving juveniles reported by type, Republic of Mauritius, 2015 - 2018

		2015	1		2016	I I		2017	1		2018	
	Male	Female	Total	Male	Female	Total	Male	Female	Total	Male	Female	Total
Total juvenile offences	Napp	Napp	1,846	Napp	Napp	1,703	Napp	Napp	1,242	Napp	Napp	1277
Crimes & misdemeanours	Napp	Napp	682	Napp	Napp	691	Napp	Napp	556	Napp	Napp	550
Crimes	Napp	Napp	165 1	Napp	Napp	205	Napp	Napp	167 i	Napp	Napp	215
of which drug offences	Napp	Napp	4 i	Napp	Napp	17		Napp	11 i		Napp	16
Misdemeanours	Napp	Napp	517	Napp	Napp	486		Napp	389	Napp	Napp	335
of which drug offences	Napp	Napp	48 I	Napp	Napp	52	Napp	Napp	42	Napp	Napp	64
Contraventions ¹	Napp	Napp	1,164	Napp	Napp	1,012	Napp	Napp	686 I	Napp	Napp	727
of which road traffic	Napp	Napp	1,037	Napp	Napp	911	Napp	Napp	643	Napp	Napp	680
Total juvenile offenders	1,747	125	1,872	1,671	82	1,753	1,202	78	1,280	1292	70	1362
Crimes & misdemeanours	614	103	717	668	75	743	527	73	600	575	60	635
Crimes	170	21	191	214	11	225	175	10	185 1	245	7	252
of which drug offences	4	0	4 1	18	0	18	11	1	12	20	1	21
Misdemeanours	1 1 444	82	526 1	454	64	518	352	63	415	330	53	383
of which drug offences	47	1	48 I	55	3	58	49	1	50 I	67	3	70
Contraventions ¹	1,133	22	1,155	1,003	7	1,010	675	5	680 I	717	10	727
of which road traffic	1,023	7	1,030	906	3	909	637	0	637 I	674	6	680
Juvenile delinquency rate ²	10.3	1.8	6.1	11.2	1.3	6.4	8.9	1.3	5.2	9.9	1.1	5.6

¹Excludes contraventions established by camera

² Rate per 1,000 juvenile population and exclude contraventions

Table 1.19 - Juveniles offenders according to the International Classification of Crime for Statistical Purposes (ICCS) , Republic of Mauritius, 2015 - 2018

Offences	2015	2016	2017	2018
Acts leading to death or intending to cause death	1	4	2	4
Intentional homicide	1	2	2	3
Attempted intentional homicide	0	0	0	0
Non-intentional homicide	0	0	0	0
Illegal feticide	0	2	0	1
Acts causing harm or intending to cause harm to the person	296	244	233	175
of which simple assaults	237	227	212	157
Injurious acts of a sexual nature	106	94	72	69
of which rape	1	2	2	1
Acts against property involving violence or threat against a person	40	54	50	105
of which robbery	39	47	49	101
Acts against property only	102	163	140	176
Burglary	15	26	29	40
Theft	75	99	96	130
Property damage	12	38	15	6
Acts involving controlled drugs or other psychoactive substances (Drug offences)	52	76	62	70
Acts involving fraud, deception or corruption	5	8	7	4
Acts against public order, authority and provisions of the State	41	59	31	39
Acts against public safety and state security	1,015	910	632	674
Other criminal acts not elsewhere classified	214	141	51	46
Total	1,872	1,753	1,280	1,362
of which Traffic offences under Road Traffic Act	1,030	909	637	680
Other contraventions	125	101	43	47

Table 1.20 - Reported number of juvenile victims¹ by type of offences² according to the International Classification of Crime for Statistical Purposes (ICCS), Republic of Mauritius, 2017 & 2018

015		2017			2018			
Offences	Male	Female	Total	Male	Female	Total		
Acts leading to death or intending to cause death	4	0	4	2	1	3		
Intentional homicide	1	0	1	1	0	1		
Murder	1	0	1	1	0	1		
Non-intentional homicide	3	0	3	1	1	2		
Involuntary homicide	3	0	3	1	1	2		
Acts causing harm or intending to cause harm to the person	647	446	1,093	636	433	1,069		
of which simple assaults	583	391	974	573	345	918		
Injurious acts of a sexual nature	33	375	408	36	439	475		
Sexual violence	23	247	270	27	298	325		
Rape	0	15	15	0	14	14		
Sodomy	12	16	28	13	4	17		
Attempt upon chastity	11	87	98	14	84	98		
Sexual intercourse with minor under the age of 16	0	126	126	0	186	186		
Sexual intercourse with a mentally handicapped person; with specified person	0	3	3	0	6	6		
Sexual harrassment	0	0	0	0	4	4		
Sexual exploitation	10	128	138	9	141	150		
Causing child to be sexually abused; accessing to a brothel; and engaging in prostitution	10	128	138	9	141	150		
Other offences	10	9	19	8	14	22		
Demanding money or property by threat of false accusation	1	2	3	0	0	0		
Exposing a child to harm	9	7	16	8	13	21		
Debauching youth	0	0	0	0	1	1		

¹ A person may be victim of one or more offence and/or an offence may involve one or more victim

² Include selected offences against persons and morality only

⁰ for Nil

 $\begin{tabular}{ll} Table 1.21 - Reported of fences (excluding contraventions) by status, Republic of Mauritius, 2016 - 2018 \end{tabular}$

Year	Brought forward from	Reported during the	Total -	After inves	Pending	
- Teal	previous year	year	Total -	Not taken to Court	Taken to Court	investigation
2016	29,996	45,801	75,797	16,812	25,316	33,669
2017	33,669	47,792	81,461	16,263	26,154	39,044
2018	39,044	45,457	84,501	15,193	25,533	43,775

 $Table \ 1.22 - Cases \ (excluding \ contraventions) \ not \ taken \ to \ court \ after \ investigation \ by \ reason, \\ Republic \ of \ Mauritius, \ 2016 - 2018$

Reasons for cases not taken to court	2016	,	2017	7	2018		
after investigation	Number	%	Number	%	Number	%	
Civil cases (Police not involved)	73	0.4	51	0.3	65	0.4	
Accused unknown	10,352	61.6	8,830	54.4	8,359	55.0	
Accused absconded; Accused dead or insane ¹	67	0.4	134	0.8	122	0.8	
Evidence insufficient; Caution administered; No further action as advised by the DPP ²	5,700	33.9	6,708	41.2	5,977	39.3	
False or doubtful complaint; No offence committed; Trifling cases ³	620	3.7	540	3.3	670	4.4	
Total	16,812	100.0	16,263	100.0	15,193	100.0	

¹ Formerly 'Accused absconded/ Accused deceased'

² Formerly 'Insufficient evidence/ No further action'

³ Formerly 'Other (trifling, false, no offence committed)'

Table 1.23 - Persons suspected, arrested and cautioned acording to the International Classification of Crime for Statistical Purposes (ICCS), Republic of Mauritius, 2016 - 2018

	2016					2017				2018					
Offences ¹	Ac	lult	Juv	enile	Total	Ac	lult	Juv	enile	Total	Ac	lult	Juv	enile	Total
	Male	Female	Male	Female	Total	Male	Female	Male	Female	Total	Male	Female	Male	Female	Total
Acts leading to death or intending to cause death	95	12	3	2	112	88	15	1	1	105	117	9	4	2	132
of which															
Intentional homicide	26	6	1	0	33	39	4	1	1	45	36	1	4	0	41
Attempted intentional homicide	5	0	0	0	5	10	0	0	0	10	28	0	1	0	29
Non-intentional homicide	60	3	2	0	65	38	5	0	0	43	52	2	0	0	54
Illegal feticide	4	3	0	2	9	1	6	0	0	7	1	6	0	1	8
Acts causing harm or intending to cause harm to the person	6,587	693	154	27	7,461	5,598	835	120	29	6,582	4,305	585	98	16	5,004
of which															
Assault	5,737	627	148	27	6,539	4,850	774	111	27	5,762	3,657	533	93	15	4,298
of which simple assaults	5,497	614	146	24	6,281	4,609	764	108	27	5,508	3,419	515	90	14	4,038
Negligence	299	35	0	0	334	306	32	3	0	341	243	24	1	0	268
njurious acts of a sexual nature (sexual violence and exual exploitation)	434	10	89	0	533	344	6	60	0	410	346	3	70	1	420
of which rape	41	0	2	0	43	63	0	0	0	63	33	0	1	0	34
Acts against property involving violence or threat against a person	641	19	39	0	699	1,783	44	58	6	1,891	910	50	67	1	1,028
of which robbery	616	19	36	0	671	1,771	44	57	6	1,878	892	49	64	1	1,006
Acts against property only	4,412	289	176	17	4,894	8,133	265	164	18	8,580	3,918	235	163	5	4,321
of which															
Burglary	421	15	45	3	484	874	17	26	2	919	695	10	48	1	754
Theft	3,262	236	116	6	3,620	6,792	203	123	16	7,134	2,642	187	110	4	2,943
Intellectual property offences	12	5	0	0	17	4	1	0	0	5	2	3	0	0	5
Property damage	716	33	15	8	772	462	44	15	0	521	579	35	5	0	619

Table 1.23 (cont'd) - Persons suspected, arrested and cautioned acording to the International Classification of Crime for Statistical Purposes (ICCS), Republic of Mauritius, 2016 - 2018

			2016			2017				2018					
Offences ¹	Ac	lult	Juv	enile	Total	Ac	lult	Juv	enile	Total	Ac	lult	Juv	enile	Total
	Male	Female	Male	Female	1 otai	Male	Female	Male	Female	1 otai	Male	Female	Male	Female	1 otai
Acts involving controlled drugs or other psychoactive substances	2,139	54	64	4	2,261	2,560	83	57	1	2,701	3,039	169	63	3	3,274
Drug offences	2,139	54	64	4	2,261	2,560	83	57	1	2,701	3,039	169	63	3	3,274
Acts involving fraud, deception or corruption	912	87	9	0	1,008	910	82	7	2	1,001	871	79	8	0	958
Fraud	282	40	1	0	323	316	25	1	0	342	235	26	2	0	263
Forgery/counterfeiting	98	7	2	0	107	131	18	3	0	152	106	13	0	0	119
Corruption	343	27	0	0	370	318	27	0	1	346	285	33	0	0	318
Acts involving the proceeds of crime	173	11	5	0	189	121	12	2	1	136	200	5	6	0	211
Other acts involving fraud, deception or corruption	16	2	1	0	19	24	0	1	0	25	45	2	0	0	47
Acts against public order, authority and provisions of the State	2,418	137	21	3	2,579	2,636	131	22	1	2,790	2,341	87	11	2	2,441
of which															
Rogue and vagabond	375	7	7	3	392	346	8	14	0	368	399	13	4	2	418
Sollicits/importunes another person for immoral purpose	7	33	0	0	40	0	34	0	0	34	10	15	0	0	25
Indecent act in public	24	1	5	0	30	16	2	0	0	18	26	0	0	0	26
Offences under Bail Act	1,446	60	5	0	1,511	1,640	37	3	0	1,680	1,506	29	5	0	1,540
Acts against public safety and state security	135	14	3	1	153	160	10	6	0	176	192	11	2	0	205
of which															
Bearing Offensive Weapon	88	5	2	0	95	111	3	5	0	119	135	1	2	0	138
Breach of computer misuse and Cybercrime Act	33	9	1	1	44	35	6	1	0	42	31	8	0	0	39
Acts against the natural environment (Offences against Environment)	11	2	0	0	13	20	0	0	0	20	25	0	0	0	25
Other criminal acts not elsewhere classified	1,529	127	18	2	1,676	1,536	137	5	2	1,680	1,265	79	4	0	1,348
Total	19,313	1,444	576	56	21,389	23,768	1,608	500	60	25,936	17,329	1,307	490	30	19,156

¹ Exclude contraventions

Table 1.24 - Persons prosecuted acording to the International Classification of Crime for Statistical Purposes (ICCS), Republic of Mauritius, 2016 - 2018

			2016		2016					2017				2018			
Offences ¹	Ad	lult	Juve	enile	m . 1	Ad	ult	Juve	enile	TD 4.1	Adult		Juve	enile	m . 1		
•	Male	Female	Male	Female	Total	Male	Female	Male	Female	Total	Male	Female	Male	Female	Total		
Acts leading to death or intending to cause death	77	6	0	1	84	38	5	0	0	43	39	2	3	0	44		
of which																	
Intentional homicide	5	0	0	0	5	18	3	0	0	21	8	1	3	0	12		
Attempted intentional homicide	1	0	0	0	1	4	0	0	0	4	1	0	0	0	1		
Non-intentional homicide	70	3	0	0	73	16	2	0	0	18	30	1	0	0	31		
Illegal feticide	1	3	0	1	5	0	0	0	0	0	0	0	0	0	0		
Acts causing harm or intending to cause harm to the person	3,955	204	10	1	4,170	3,404	266	23	6	3,699	2,811	259	14	1	3,085		
of which																	
Assault	3,381	176	8	1	3,566	2,937	233	23	5	3,198	2,336	242	14	1	2,593		
of which simple assaults	3,168	170	8	1	3,347	2,808	223	19	5	3,055	2,188	237	14	0	2,439		
Negligence	322	21	0	0	343	276	20	0	0	296	245	11	0	0	256		
Injurious acts of a sexual nature (sexual violence and sexual exploitation)	269	13	5	0	287	67	1	6	0	74	84	0	5	0	89		
of which rape	6	0	0	0	6	7	0	0	0	7	9	0	0	0	9		
Acts against property involving violence or threat against a person	911	18	30	0	959	843	53	29	2	927	887	39	43	3	972		
of which robbery	866	18	24	0	908	824	52	29	2	907	868	38	42	3	951		
Acts against property only	2,785	153	52	9	2,999	4,388	246	49	4	4,687	2,798	180	103	4	3,085		
of which																	
Burglary	366	7	13	2	388	413	10	8	0	431	554	13	21	2	590		
Theft	1,970	133	36	0	2,139	3,685	207	38	4	3,934	1,933	149	78	2	2,162		
Intellectual property offences	17	3	0	0	20	14	4	0	0	18	1	0	0	0	1		
Property damage	430	10	3	7	450	276	25	3	0	304	310	18	4	0	332		
Acts involving controlled drugs or other psychoactive substa	2,077	50	19	0	2,146	1,854	65	27	0	1,946	854	38	3	0	895		
Drug offences	2,077	50	19	0	2,146	1,854	65	27	0	1,946	854	38	3	0	895		

63

Table 1.24 (cont'd) - Persons prosecuted acording to the International Classification of Crime for Statistical Purposes (ICCS), Republic of Mauritius, 2016 - 2018

			2016					2017					2018		
Offences ¹	Ad	ult	Juv	Juvenile		Ad	ult	Juve	enile	m . 1	Adult		Juvenile		
	Male	Female	Male	Female	Total	Male	Female	Male	Female	Total	Male	Female	Male	Female	Total
Acts involving fraud, deception or corruption	677	81	5	0	763	597	81	5	1	684	489	56	5	1	551
Fraud	178	21	0	0	199	111	17	0	0	128	100	7	0	0	107
Forgery/counterfeiting	70	6	1	0	77	39	3	2	0	44	54	10	0	0	64
Corruption	96	12	0	0	108	123	13	0	0	136	114	13	0	0	127
Acts involving the proceeds of crime	324	42	4	0	370	311	48	3	1	363	200	26	5	1	232
Other acts involving fraud, deception or corruption	9	0	0	0	9	13	0	0	0	13	21	0	0	0	21
Acts against public order, authority and provisions of the State	3,249	86	4	0	3,339	2,419	91	12	0	2,522	1,968	80	6	0	2,054
of which															
Rogue and vagabond	344	6	2	0	352	314	7	2	0	323	360	11	5	0	376
Sollicits/importunes another person for immoral purpose	5	28	0	0	33	1	29	0	0	30	4	15	0	0	19
Indecent act in public	32	0	1	0	33	23	0	0	0	23	15	0	0	0	15
Offences under Bail Act	2,143	26	0	0	2,169	1,581	20	4	0	1,605	1,260	26	0	0	1,286
Acts against public safety and state security	144	1	2	0	147	92	1	1	0	94	133	7	3	0	143
of which															
Bearing Offensive Weapon	106	0	2	0	108	81	0	1	0	82	118	2	2	0	122
Breach of computer misuse and Cybercrime Act	28	1	0	0	29	5	1	0	0	6	8	4	1	0	13
Acts against the natural environment (Offences against Environment)	23	1	0	0	24	19	1	0	0	20	15	0	0	0	15
Other criminal acts not elsewhere classified	678	37	1	0	716	724	59	11	1	795	842	48	0	0	890
Total	14,845	650	128	11	15,634	14,445	869	163	14	15,491	10,920	709	185	9	11,823

¹ Exclude contraventions

Table 1.25 - Police stations and police force, Republic of Mauritius, 2015 - 2018

Year	Police posts	P	olice force	Police force per 1,000	
	and stations ¹	Male	Female	Both sexes	population
2015	112	11,158	1,021	12,179	9.6
2016	112	11,648	1,012	12,660	10.0
2017	112	11,907	1,084	12,991	10.3
2018	112	11,841	1,214	13,055	10.3

¹include staff of the Special Mobile Force, National Coast Guard, National Security Service and Police Band

Table 1.26 - Staff 1 of the Mauritius Police Force, Republic of Mauritius, 2017 & 2018

		2017	l I		2018	
Job title	Male	Female	Total	Male	Female	Total
Commissioner/Deputy commissioner of Police	8	0	8	7	0	7
Director General NSS	1	0	1	1	0	1
Assistant Commissioner of Police	18	0	18	17	0	17
Superintendent of Police/Woman Police Superintendent	53	1	54	55	0	55
Asst/Deputy Asst Superintendent of Police/Woman Asst Superintent of Police	100	2	102	92	1	93
Chief Inspector of Police/Woman Police Chief Inspector	123	8	131	120	6	126
Inspector of Police/Woman Police Inspector	392	18	410	391	18	409
Cadet Officer	5	0	5	5	0	5
Sub Inspector of Police/Woman Sub Inspector of Police	115	10	125	125	10	135
Police Cadet Inspector	0	0	0	9	2	11
Police Sergeant/Woman Police Sergeant	1,074	58	1,132	1,019	55	1,074
Police Corporal/Woman Police Corporal	1,330	28	1,358	1,359	28	1,387
Police Constable/Woman Police Constable/Trainee	8,631	959	9,590	8,585	1,094	9,679
Police Band	57	0	57	56	0	56
Total	11,907	1,084	12,991	11,841	1,214	13,055

as at March

Revised for superintendent of police/woman police superintendent for year 2017 (Male)

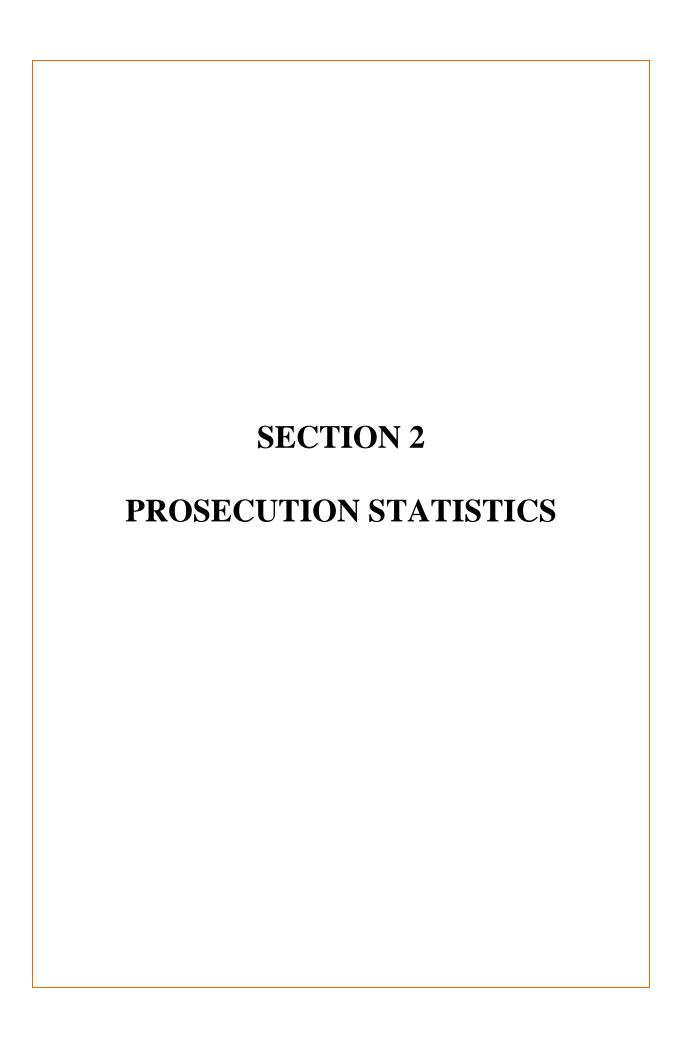
Revised for Asst/deputy Asst superintendent of police/woman Asst police superintendent for year 2017 (Male)

⁰ for Nil

Table 1.27 - Total expenditure of the Mauritius Police Force, Republic of Mauritius, 2014 (January - December), 2015 (January - June) & 2015/2016 - 2017/2018

Voca	Total expenditur	Total expenditure (Rs Mn)						
Year	Police Department	Government	percentage of total Government expenditure					
2014 (January - December)	6,926	106,693	6.49					
2015 (January - June)	4,242	57,974	7.32					
July 2015 - June 2016	7,656	112,834	6.79					
July 2016 - June 2017	8,123	130,502	6.22					
July 2017 - June 2018	7,635	135,933	5.62					

Source: Annual Report of the Accountant General



 $Table~2.1-Type~of~cases~referred~by~Police~to~Office~of~Director~of~Public~Prosecutions~by~divisions,\\ Republic~of~Mauritius,~2017~-2018$

Republic of Mauritius, 2017 - 2016						Number
		2017			2018	
Divisions	With PF100	Without PF100	Total	With PF100	Without PF100	Total
Northern (Pamplemouses & R/Rempart)	1,032	1,486	2,518	941	1,269	2,210
Eastern (Moka & Flacq)	1,013	1,982	2,995	885	1,512	2,397
Southern (G/Port & Savanne)	732	690	1,422	804	643	1,447
Metro South (P/Louis South)	696	314	1,010	681	264	945
Central (Upper P/Wilhems)	720	408	1,128	645	315	960
Western (Lower P/Wilhems & B/River)	940	829	1,769	1,132	1,079	2,211
Metro North (P/Louis North)	776	363	1,139	862	562	1,424
Rodrigues	355	21	376	309	20	329
Total	6,264	6,093	12,357	6,259	5,664	11,923
of which Anti-Drug Smuggling Unit (ADSU)	1,412	Napp	1,412	1,487	Napp	1,487
Central Criminal Investigation Department (CCID)	200	Napp	200	184	Napp	184
Port Police	67	Napp	67	53	Napp	53
Airport Police	19	Napp	19	22	Napp	22

With PF100: Where after enquiry, police seeks advice from ODPP for prosecution or otherwise

Without PF100 : Where after enquiry, cases are lodged by the police and matter is referred to the ODPP for advice as specific issues in the course of proceedings

Napp for not applicable

0 for Nil

Table 2.2 - Number of cases referred to Courts by Office of Director of Public Prosecutions, Republic of Mauritius, 2017 & 2018

	N	Number
Courts	2017	2018
Intermediate Court	1,196	1,100
Supreme Court	248	242
Assizes	52	41
Appeal and motions	196	201
Total	1,444	1,342

Table 2.3 - Staff 1 of the Office of Director of Public Prosecutions, Republic of Mauritius, 2017 & 2018

Job title —		2017] [2018	
Job une	Male	Female	Total	Male	Female	Total
Director of Public Prosecutions	1	0	1	1	0	1
Deputy Director of Public Prosecutions	1	0	1	1	0	1
Senior Assistant Director of Public Prosecutions	1	3	4 ! 4 !	1	3	4
Assistant Director of Public Prosecutions	4	1	5 1	4	1	5
Principal State Counsel	3	3	6 1	4	3	7
Senior State Counsel	8	5	13	7	5	12
State Counsel	6	12	18	8	22	30
Chief State Attorney	1	0	1	1	0	1
Deputy Chief State Attorney	0	0	0	0	0	0
Principal State Attorney	0	1	1	0	1	1
Senior State Attorney	0	0	0	0	0	0
State Attorney	0	1	1 !	0	1	1
Legal Research Officer	0	5	5	0	4	4
Senior Legal Assistant	0	2	2	0	2	2
Legal Assistant	0	2	2	0	1	1
Law Library Officer	0	1	1	1	1	2
Total	25	36	61	28	44	72

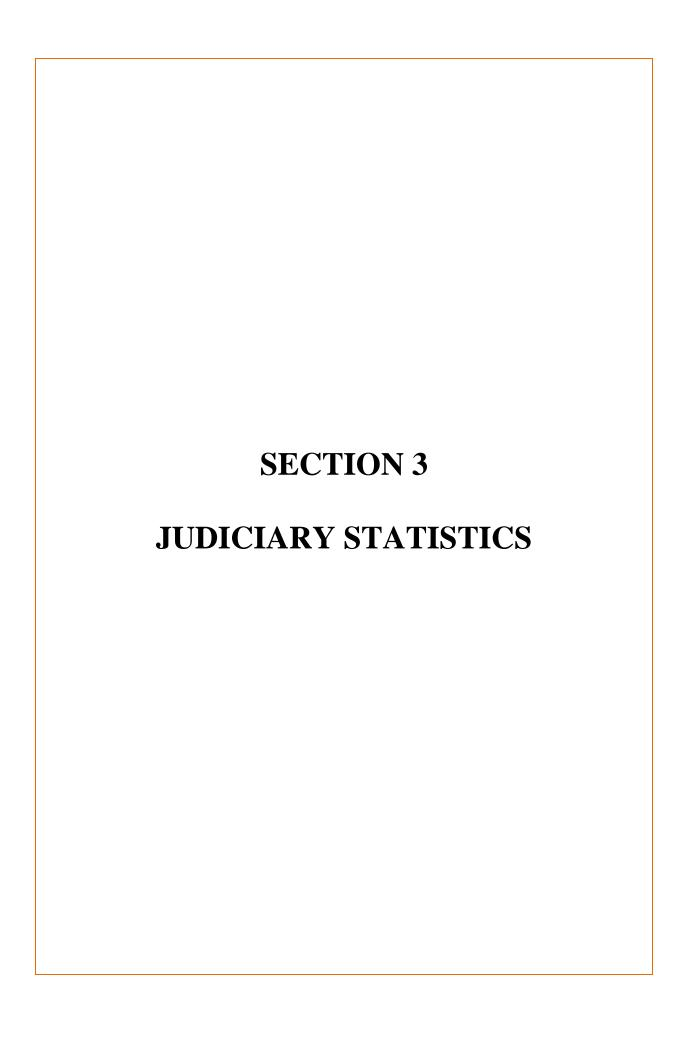
¹ as at 31 December and nil for Deputy Chief State Attorney in 2017 & 2018

Table 2.4 - Total expenditure of the Office of Director of Public Prosecutions, Republic of Mauritius, 2014 (January - December), 2015 (January - June) & 2015/2016 - 2017/2018

Year	Total expen	Total expenditure of the ODPP as a percentage of			
Teal	ODPP	Government	total Government expenditure		
2014 (January - December)	112	106,693	0.10		
2015 (January - June)	55	57,974	0.09		
July 2015 - June 2016	104	112,834	0.09		
July 2016 - June 2017	105	130,502	0.08		
July 2017 - June 2018	115	135,933	0.08		

Source: Annual Report of the Accountant General

 $^{0 \} for \, Nil$



72

Table 3.1 - Civil and criminal cases in Court, Republic of Mauritius, 2015 - 2018

			2015	I			2016				2017	-			2018	
-Courts	Cases pending as at 1st January		Cases disposed of	Cases outstanding as at 31st December	pending as at 1st		Cases disposed of	Cases outstanding as at 31st December	pending as at 1st		Cases disposed of	Cases outstanding as at 31st December	pending as at 1st		Cases disposed of	Cases outstanding as at 31st December
Civil cases ¹	15,407	18,304	18,815	14,896	13,975	20,392	18,849	15,518	15,583	18,583	18,634	15,532	15,654	18,262	19,491	14,425
of which								i								
divorce	1,531	2,556	2,606	1,481	1,481	2,681	2,293	1,869	1,869	2,617	2,364	2,122	2,122	2,783	2,827	2,078
cases under the Protection from Domestic Violence Act	167	1,770	1,794	143	143	2,288	2,169	262	262	1,931	2,030	163	163	2,008	1,932	239
Criminal cases	31,619	122,860	119,105	35,374	35,374	115,287	121,711	28,950	28,950	99,885	103,387	25,448	25,871	101,208	99,334	27,745
Supreme Court	241	198	196	243	243	170	171	242	242	181	158	265	265	152	240	177
Appeal cases	205	163	160	208	208	150	145	213	213	153	132	234	234	133	222	145
Other cases	36	35	36	35	35	20	26	29	29	28	26	31	31	19	18	32
Intermediate Court	2,210	1,277	1,310	2,177	2,177	1,160	1,331	2,006	2,006	1,196	1,246	1,956	1,983	1,100	1,325	1,758
Industrial Court	215	218	244	189	189	262	210	241	241	273	211	303	303	304	176	431
District Courts	28,481	115,814	112,416	31,879	31,879	109,568	115,698	25,749	25,749	94,630	97,957	22,422	22,818	95,168	93,244	24,742
Court of Rodrigues	472	5,353	4,939	886	886	4,127	4,301	712	712	3,605	3,815	502	502	4,484	4,349	637
Total	47,026	141,164	137,920	50,270	49,349	135,679	140,560	44,468	44,533	118,468	122,021	40,980	41,525	119,470	118,825	42,170

¹Number of civil cases pending at the beginning of year 2018 have been revised in light of physical count carried out at the end of the year 2017

Table 3.2 - Convicted offences¹ according to International classification of offences, Republic of Mauritius, 2015 - 2018

Offences	2015	2016	2017	Number 2018
Acts leading to death or intending to cause death	86	78	103	73
Intentional homicide	17	9	15	14
Murder	4	5	5	4
Manslaughter	13	4	10	10
Non-intentional homicide	68	66	88	57
Wounds & blows causing death without intention to kill	23	18	25	19
Involuntary homicide	45	48	63	38
Illegal feticide (abortion)	1	3	0	2
Acts causing harm or intending to cause harm to the person	10,780	9,846	10,352	10,074
Assault	3,300	3,108	3,020	2,927
Serious assault	342	314	253	244
Assault causing loss of eye and limbs	0	0	0	1
Assault causing sickness or incapacity for personal labour for > 20 days	51	61	56	48
Assault against an agent of Civil Authority	219	185	133	125
Assault with corrosive substance	13	12	8	16
Assault with premeditation	59	56	56	54
Minor assault	2,958	2,794	2,767	2,683
Simple Assaults/Wounds and blows	2,603	2,279	2,221	1,854
Offences under Protection from Domestic Violence Act	355	515	546	829
Other assaults or threats	121	180	195	143
Acts against liberty	9	13	17	6
Sequestration/kidnapping	3	11	13	5
Abducting Child (CPA) ²	6	2	4	1
Trafficking in persons (Child trafficking - CPA)	1	0	0	0
Coercion (Extortion)	1	8	2	1
Negligence	4,619	4,010	4,531	4,649
Involuntary wounds & blows	432	437	374	313
Driving without due care and attention & dangerous driving	1,278	1,297	1,145	1,081
Making use of cellular phone whilst driving	2,896	2,272	2,996	3,233
Abandonment of Child (CPA)	3	1	1	2
Child ill-treatment (CPA)	10	3	15	20
Dangerous acts	2,729	2,527	2,587	2,348
Offences under The Food Act	1,511	1,545	1,417	1,281
Administering Noxious Subst.	2	0	0	1
Driving motor vehicle with alcohol concentration above prescribed limit ³	1,216	982	1,170	1,066
Injurious acts of a sexual nature	135	166	144	161
Sexual violence	98	127	110	117
Rape	2	5	6	6
Sodomy	11	17	9	9

Table 3.2 (cont'd) - Convicted offences¹ according to International classification of offences, Republic of Mauritius, 2015 - 2018

, 				Number
Offences	2015	2016	2017	2018
Attempt upon chastity	30	48	35	43
Sexual intercourse with minor under 16; with handicapped	55	57	60	56
person; with specified person				
Incest (Sexual intercourse with specified person)	0	0	0	3
Sexual exploitation	37	39	34	44
Procuring, enticing and exploiting a person	1	1	0	10
Causing child to be sexually abused; accessing to a brothel; and engaging in prostitution (CPA)	36	38	34	34
Acts against property involving violence or threat against a person (Robbery)	1,184	1,380	1,518	1,384
Larceny on public road	104	147	224	168
Larceny with violence by night breaking	12	26	24	39
Larceny armed with offensive weapon	54	40	65	76
Larceny with aggravating circumstances/violence upon minors/handicapped persons	217	275	276	227
Larceny by two or more individuals	797	892	929	874
Acts against property only	2,933	3,613	4,046	3,229
Burglary	439	541	739	685
Larceny by night breaking	175	164	290	247
Larceny (day) breaking	55	93	125	123
Larceny scaling	209	284	324	315
Theft	1,828	2,521	2,740	2,135
Attempt at larceny	136	201	209	166
Larceny of motor vehicles	1	0	0	0
Larceny by servant or any person in receipt of wages	274	360	301	245
Other simple larcenies	1,417	1,960	2,230	1,724
Intellectual property offences (Breach of Copyright Act)	133	<i>79</i>	72	23
Property damage	533	472	495	386
Damaging public property, private enterprise or vehicle	109	107	100	81
Damaging property by band	41	28	22	31
Damaging goods and chattel	294	241	253	184
Damaging motor vehicles	76	87	113	83
Arson	13	9	7	7
Acts involving controlled drugs or other psychoactive substances (Drug offences)	2,363	2,222	2,068	1,833
Acts involving fraud, deception or corruption	1,746	1,636	1,601	1,481
Fraud	438	354	268	299
Issuing cheque without provision	220	198	157	199
Swindling	217	156	107	99
Impersonation	1	0	4	1
Forgery/counterfeiting	371	253	383	240
Forgery of passport/making use of forged passport	10	23	24	34
Making use of forged document	29	72	119	39

Table 3.2 (cont'd) - Convicted offences according to International classification of offences, Republic of Mauritius, 2015 - 2018

Offences	2015	2016	2017	Number
Counterfeiting bank notes/possession/uttering of counterfeit bank			2017	2018
notes	36	23	25	13
Forgery	296	135	215	154
Corruption	206	230	178	139
Embezzlement (simple)	202	201	154	118
Offences under Prevention of Corruption Act (POCA)				
Bribery by Public Official	0	10	2	0
Bribery of Public Official	4	3	5	4
Other offences under POCA	0	16	17	17
Acts involving the proceeds of crime	627	684	662	704
Receiving and Possession of stolen property	568	632	646	593
Money laundering	59	52	16	111
Other acts involving fraud, deception or corruption	104	115	110	99
Demanding money or property by threat of false accusation	12	14	28	25
Usurping public function	3	5	5	1
Fraud and dishonesty other	89	96	77	73
Acts against public order, authority and provisions of the State	6,253	6,002	5,815	4,812
Acts against public order behavioural standards	1,193	1,130	965	703
Taking part in a riot/an unlawful assembly	15	10	1	21
Rogue and vagabond	465	452	450	434
Drinking alcohol in a public place	713	668	514	248
Acts against public order sexual standards	61	80	72	38
Sexual offences other (e.g dealing in obscene matter)	13	3	17	6
Sollicits/importunes another person for immoral purpose	17	44	25	12
Indecent act in public	31	33	30	20
Acts contrary to public revenue or regulatory provisions	1,157	916	925	717
Offences under Gambling Regulatory Authority Act	12	19	13	9
Other offences under Customs Act	1,086	821	840	679
Other Revenue offences	59	76	72	29
Acts against the justice system	3,624	3,692	3,662	3,065
Swearing false affidavit	3	2	5	3
Giving false evidence	7	3	0	2
Perjury	8	1	5	1
Failing to pay alimony	222	186	152	133
Conspiracy	99	97	82	93
Aiding & abetting in the commission of a crime	215	276	286	187
Breach of other conditions	3,070	3,127	3,132	2,646
Acts related to democratic elections (Offences under Representation of People Act)	0	0	2	32
Acts contrary to labour law	218	184	189	257

Table 3.2 (cont'd) - Convicted offences 1 according to International classification of offences, Republic of Mauritius, 2015 - 2018

				Number
Offences	2015	2016	2017	2018
Acts against public safety and state security	84,944	80,561	63,497	60,884
Acts involving weapons, explosives and other destructive materials (Bearing offensive weapon)	162	225	187	152
Acts against computer systems	255	438	427	347
Non-injurious traffic violations ⁴	84,527	79,898	62,883	60,385
Acts against the natural environment	982	1,166	897	1,097
Environment Protection Act (breach of)	775	771	646	970
Offences under the Fisheries and Marine Resources Act	160	333	230	118
Offences under The Wild Life and National Parks Act	5	0	5	0
Offences under Forest and Reserve Act	42	62	16	9
Other criminal acts not elsewhere classified	6,601	5,783	4,940	4,946
of which offence under the Public Officers' Protection Act	156	163	212	127
offence under the Local Govt. Act	1,401	1,217	1,242	1,070
breach of Information and Communication Technology Act	108	140	62	70
Total	118,007	112,453	94,981	89,974
Road traffic contraventions ⁴	89,917	84,449	68,194	65,765

¹An offence may involve one or more persons and based on international classification of crime for Statistical purpose (ICCS) Version 1.0 (UNODC)

0 for Nil

Table 3.3 - Drug offences convicted by type, Republic of Mauritius, 2015 - 2018

				Number
Drug offences	2015	2016	2017	2018
Heroin	486	561	510	548
Importation	6	4	6	1
Dealing	15	8	9	17
Possession (heroin & articles)	407	497	422	482
Consumption	50	43	70	48
Other	8	9	3	0
Gandia	1,129	1,320	1,228	910
Importation	22	4	6	5
Cultivation	129	168	159	99
Dealing	87	33	64	48
Possession (gandia & articles)	656	873	738	580
Consumption	187	239	257	178
Other	48	3	4	0
Other drugs	748	341	330	375
Importation	6	1	1	3
Dealing	114	71	4	22
Possession (drugs & articles)	452	238	305	339
Consumption	68	17	9	11
Other	108	14	11	0
Total	2,363	2,222	2,068	1,833

² CPA - Child Protection Act

³ Formerly 'Driving under the influence of liquor'

⁴ Figures on fixed penalty notice not included

Table 3.4 - Convicted offences by outcome of judgement according to International classification of offences¹ (broad categories), Republic of Mauritius, 2017 & 2018

Offences	Impriso	nment	RYC ² & institu		CY	\mathbb{C}^3	Fin	Order		Abso	Conditional & To Absolute To Discharges		al			
	2017	2018	2017	2018	2017	2018	2017	2018	2017	2018	2017	2018	2017	2018	2017	2018
Acts leading to death or intending to cause death	40	24	0	0	0	0	58	33		0		16	0	0	103	73
Intentional homicide	15	12	0	0 1	0	0	0	2	0	0	0	0		0	15	14
Non-intentional homicide	25	12	0	0	0	0	58	31		0		14		0	88	57
Illegal feticide (abortion)	0	0	0	0	0	0	0	0	0	0	0	2	0	0	0	2
Acts causing harm or intending to cause harm to the person	208	177	0	0	0	0	9,332	8,785	30	86	55	90 I	181	107	9,806	9,245
Assault	110	106	0	0	0	0	2,176	1,790	29	75	31	53	128	74	2,474	2,098
Serious assault	55	52	0	0	0	0	132	120	2	16	12	23	52	33	253	244
Minor assault (simple assault/wounds and blows)	55	54	0	0	0	0	2,044	1,670	27	59		30	76	41	2,221	1,854
Other assaults or threats	33	31	0	0	0	0	102	75	0	3	11	5		29	195	143
Acts against liberty	16	6		0	0	0	0	0	0	0	1	0	0	0	17	6
Coercion	0	0	0	0	0	0	0	1	0	0		0		0	2	1
Negligence	17	11	0	0	0	0	4,506	4,614	1	8	5	16	2	0	4,531	4,649
of which driving without due care and dangerous driving	5	3	0	0	0	0	1,137	1,069	0	0	3	9		0	1,145	1,081
making use of cellular phone whilst driving	0	4	0	0	0	0	2,996	3,228	0	0	0	1	0	0	2,996	3,233
Dangerous acts	32	23	0	0	0	0	2,548	2,305	0	0	6	16	1	4	2,587	2,348
of which driving motor vehicle with alcohol concentration above prescribed limit ⁴	32	23		0	0	0	1,133	1,024	0	0		16 i	0	3 i	1,170	1,066
Injurious acts of a sexual nature	57	68	3	0	1	1	11	20	1	2	22	30	49	40	144	161
Sexual violence	47	53	3	0	1	1	1	4	1	2		25	36	32	110	117
of which rape	5	6	0	0	0	0	1	0	0	0	0	0	0	0	6	6
sodomy	6	5 I	0	0 1	1	1	0	0	0	0	2	1 1	0	2	9	9

Table 3.4 (cont'd) - Convicted offences by outcome of judgement according to International United Nations classification of offences (broad categories), Republic of Mauritius, 2017 & 2018

Offences	Impriso	nment	RYC ² &	_	CY	\mathbb{C}^3	Fin	Fine Probation Order		Probation		Probation ₁		Probation Order		Probation _I		Probation ₁		Probation ₁		Probation ₁		Probation ₁		Probation _•		Probation _I		Probation		unity vice ler	Condition Absorbische	lute	Tota	al
	2017	2018	2017	2018	2017	2018	2017	2018	2017	2018	2017	2018	2017	2018	2017	2018																				
Sexual intercourse with minor under 16; with handicapped person; with specified person	17	16	0	0	0	0	0	0	1	0	6	15	34	25	58	56																				
Sexual exploitation	10	15		0	0	0	10	16	0	0	1	5	13	8	34	44																				
Acts against property involving violence or threat against a person (Robbery)	978	807	6	0	24	30	62	99	48	33	102	109	298	306	1,518	1,384																				
Acts against property only	1,795	1,332	7	4	19	14	1,466	1,162	78	66	178	151	503	500	4,046	3,229																				
Burglary	549	496	5	4	9	5	44	48	5	3	33	34	94	95	739	685																				
Theft	1,229	813	2	0	10	9 i		750	70	58		108	i 393	397 i	2,740	2,135																				
Intellectual property offences	0	1		0	0	0	66	21	0	0	6	1	! ! 0	0	72	23																				
Property damage	17	22	0	0	0	0	454	343	3	5	5	8	16	8	495	386																				
Acts involving controlled drugs or other psychoactive substances (drug offences)	212	275	0	0	0	0		1,532	9	9	27	1	8 !	16	2,068	1,833																				
Acts involving fraud, deception or corruption	408	348	1	0	1	1		551	32	31		279	1 1 338	271	1,601	1,481																				
Fraud	68	72	0	0	0	0		119	3	11	64	52	31	45	268	299																				
Forgery/counterfeiting	130	62		0	-	0	0.0	36		0		86	i 82	56		240																				
Corruption	36	21	0	0	0	0	53	37	6	3	41	41	42	37	178	139																				
of which bribery by public official	1	0	0	0	0	0	0	0	0	0	1	0	0	0	2	0																				
bribery of public official	1	1	0	0	0	0		0	0	0	1	3	1 1 3	0	5	4																				
Acts involving the proceeds of crime	140	169		0	1	1	308	315	17	16	26	74	i i 169	129	662	704																				
Other acts involving fraud, deception or corruption	34	24	-	0	0	0	54	44	3	1	5	26	14	4	110	99																				
Acts against public order, authority and provisions of the State	970	667	1	0	0	3	4,530	3,888	11	23		56	234	175	5,815	4,812																				
Acts against public order behavioural standa	29	39	_	0		1		628	1	6	7	8	33	21		703																				
Acts against public order sexual standards	7	3	0	0	0	0	51	33	2	0	9	1	3	1	72	38																				

Table 3.4 (cont'd) - Convicted offences by outcome of judgement according to International United Nations classification of offences (broad categories), Republic of Mauritius, 2017 & 2018

Offences	Imprisonment		risonment RYC ² & other institutions		CYC		Fin	ie i	Probation Order		Community Service Order		Conditional & Absolute Discharges		Total	
	2017	2018	2017	2018	2017	2018	2017	2018	2017	2018	2017	2018	2017	2018	2017	2018
Acts contrary to public revenue or regulatory provisions	1	0	0	0	0	0	921	717	0	0	1	0	2	0	925	717
of which revenue offences	1	0	0	0	0	0	908	708	0	0	1	0	2	0	912	708
Acts against the justice system	933	625	1	0	0	2	2,472	2,221	8	17	52	47	196	153	3,662	3,065
Acts related to democratic elections	0	0	0	0	0	0	2	32	0	0	0	0	0	0	2	32
Acts contrary to labour law	0	0	0	0	0	0	189	257	0	0	0	0	0	0	189	257
Acts against public safety and state security	266	188	0	0	0	0	62,846	60,345	8	25	242	226	135	100	63,497	60,884
Acts involving weapons, explosives and other destructive materials	27	22	0	0	0	0	142	117	0	4	2	3	16	6	187	152
Acts against computer systems	132	89		0	0	0	173	100	0	21	7	47	115	90	427	347
Non-injurious traffic violations ⁵	107	77		0	0	0	62,531	60,128	8	0	233	176	4	4	62,883	60,385
of which speeding	2	5	0	0	0	0	3,970	4,347	0	0	11	0	0	0	3,983	4,352
failing to wear seat belt whilst driving	0	0	. 0	0	0	0 1	3,634	3,814	0	0	1	0	0	0	3,635	3,814
driving without licence	31	33	0	0	0	0	2,009	1,673	0	0	52	33	3	1	2,095	1,740
protective helmet improperly secured	1	1	0	0	0	0 1	1,398	1,303	0	0	1	0	0	0 1	1,400	1,304
Acts against the natural environment	1	1	0	0	0	0	893	1,096	0	0	3	0	0	0	897	1,097
Other criminal acts not elsewhere classified	166	245	1 44 1	33	1	0	5,140	5,280	27	32	48	62	60	123	5,486	5,775
Total	5,101	4,132	62	37	46	49	86,750	82,791	244	307	972	1,020	1,806	1,638	94,981	89,974

¹An offence may involve one or more persons and based on international classification of crime for Statistical purpose (ICCS) Version 1.0 (UNODC)

² Rehabilitation Youth Centre

³ Correctional Youth Centre

⁴ Formerly 'Driving under the influence of liquor'

⁵ Exclude figures under fixed penalty notice *0 for Nil*

Table~3.5-Convicted~juvenile~offences~according~to~International~classification~of~offences~(broad~categories),~Republic~of~Mauritius,~2015-2018

Offences	2015	2016	2017	2018
Acts leading to death or intending to cause death	0	1	1	0
Non-intentional homicide	0	0	1	0
Illegal feticide (abortion)	0	1	0	0
Acts causing harm or intending to cause harm to the person	19	18	6	2
Assault (Minor assault)	13	9	5	2
Other assaults or threats	2	1	0	0
Negligence (driving without due care and dangerous driving)	1	2	0	0
Dangerous acts	3	6	1	0
of which driving motor vehicle with alcohol concentration above prescribed limit	0	0	1	0
Injurious acts of a sexual nature	12	4	9	0
Sexual violence	11	4	9	0
of which sodomy	2	0	3	0
sexual intercourse with minor under 16; with handicapped person; with specified person	4	1	1	0
Sexual exploitation	1	0	0	0
Acts against property involving violence or threat against a person (Robbery)	44	71	45	58
Acts against property only	57	66	48	43
Burglary	18	23	26	22
Theft	37	39	22	20
Property damage	2	4	0	1
Acts involving controlled drugs or other psychoactive substances (drug offences)	10	4	8	1
Acts involving fraud, deception or corruption	18	4	3	1
Acts involving the proceeds of crime	16	13	3	0
Other acts involving fraud, deception or corruption	2	1	0	1
Acts against public order, authority and provisions of the State	20	20	9	15
Acts against public order behavioural standards	7	3	2	5
Acts against the justice system	13	17	7	10
Acts against public safety and state security	16	20	17	6
Acts involving weapons, explosives and other destructive materials	3	0	1	0
Non-injurious traffic violations	13	20	16	6
of which driving without licence	2	6	5	2
protective helmet improperly secured	1	1	1	2
Acts against the natural environment	0	0	1	0
Other criminal acts not elsewhere classified	49	45	54	44
Total	245	263	201	170

Table 3.6 - Convicted offences involving adults and juveniles by outcome of judgement, Republic of Mauritius, 2015 - 2018

												Number
Outcome of independent	l	2015	ı		2016	I		2017	I		2018	
Outcome of judgement	Adult	Juvenile	Total	Adult	Juvenile	Total	Adult	Juvenile	Total	Adult	Juvenile	Total
Imprisonment	3,447	Napp	3,447	4,134	Napp	4,134	5,101	Napp	5,101	4,132	Napp	4,132
Detention at RYC ¹ & other institutions ²	Napp	51	51	Napp	48	48	Napp	69	69	Napp	37	37
Detention at CYC ³	Napp	32	32	Napp	32	32	Napp	46	46	Napp	49	49
Fine ⁴	111,414	79	111,493	104,926	96	105,022	86,704	46	86,750	82,763	28	82,791
Other:	2,901	83	2,984	3,130	87	3,217	2,975	40	3,015	2,909	56	2,965
Probation Order	300	58	358	333	60	393	231	6	237	292	15	307
Community Service Order	638	1	639	826	6	832	963	9	972	1,020	0	1,020
Conditional & absolute discharges	1,963	24	1,987	1,971	21	1,992	1,781	25	1,806	1,597	41	1,638
Total	117,762	245	118,007	112,190	263	112,453	94,780	201	94,981	89,804	170	89,974
of which contraventions	93,462	18	93,480	87,904	26	87,930	70,509	18	70,527	67,977	8	67,985
Conviction rate ⁵ (excluding contraventions) per 1,000 population	25.4	1.9	22.8	25.2	2.0	22.7	25.0	1.6	22.5	22.3	1.4	20.1

¹ Rehabilitation Youth Centre

Table 3.7 - Court rooms by type of court, Republic of Mauritius, 2015 - 2018

				Number
Courts	2015	2016	2017	2018
Supreme Court	11	11	11	11
Family Court	2	2	2	2
Commercial Court	2	2	2	2
Intermediate Court	11	11	12	12
Industrial Court	2	2	2	2
Bail & Remand Court	1	1	1	1
District Courts (Island of Mauritius)	28	28	28	28
Court of Rodrigues	1	1	1	1
Total	58	58	59	59
· · · · · · · · · · · · · · · · · · ·				

² Other institutions comprise Probation Home/Hostel/SOS Village/Terre de Paix, etc.

Napp for not applicable

³ Correctional Youth Centre

⁴Excluding fine paid under fixed penalty notice

⁵ Number of offences that led to convictions (as opposed to the number of persons convicted) per 1,000 population

Table 3.8 - Staff of the Judiciary, Republic of Mauritius, 2017 & 2018

Number Job Title Total Male Female Male Total **Female** Chief Justice Senior Puisne Judge/Puisne Judge Judge in Bankruptcy & Master and Registrar Deputy Master and Registrar & Judge in Bankruptcy President & Vice President, Intermediate and Industrial Courts Senior Magistrate/Magistrate Judicial Research Officer Secretary to Chief Justice Chief Registrar Deputy Chief Registrar Senior Registrar/Regional Court Administrator Adviser1 Chief Court Officer/Court Manager Principal Court Officer Senior Court Officer/Court Officer Chief/Principal Court Usher 11 • Senior Court Usher/Court Usher Senior Law Librarian/Law Librarian Senior Law Library/Law Library Officer/Assistant Senior Transcriber Transcriber Total

¹On contract 0 for Nil

Table 3.9 - Total expenditure of the Judiciary, Republic of Mauritius, 2014 (January - December), 2015 (January - June) & 2015 to 2018 (July - June)

Year —	Total expend	Total expenditure of the Judiciary as a percentage of	
1001	Judiciary	Government	total Government expenditure
2014 (January - December)	486	106,693	0.46
2015 (January - June)	246	57,974	0.42
July 2015 - June 2016	564	112,834	0.50
July 2016 - June 2017	684	130,502	0.52
July 2017 - June 2018	699	135,933	0.51

Source: Annual Report of the Accountant General

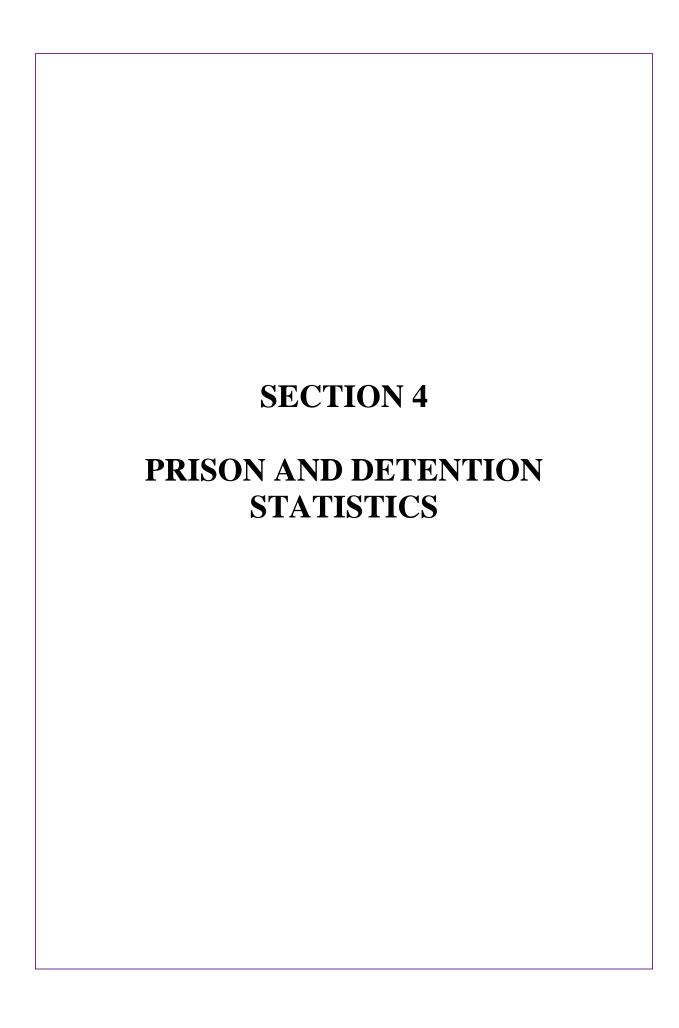


Table 4.1 - Daily average number of detainees¹, Republic of Mauritius, 2015 - 2018

				Number
Detainees	2015	2016	2017	2018
Daily average	2,128	2,232	2,261	2,447
Convicts	1,341	1,360	1,365	1,382
Remand and trials	787	872	896	1,065
Imprisonment rate ²	169	176.7	178.8	193.0
Male	NA	342.8	345.4	373.0
Female	NA	13.9	15.7	17.5

¹ include detainees in Correctional Youth Centre (CYC) (male and female) & exclude those in Rehabilitation Youth Centre (RYC)

NA- not available

Table 4.2 - Prison occupancy level, Republic of Mauritius, 2018

Prisons	Capacity (Number of beds)		Average occupancy level (%)
Beau Bassin	1,034	694	67.1
Phoenix	24	13	54.2
Eastern High Security Prison (EHSP)	906	732	80.8
New Wing	282	247	87.6
Riche-Lieu open prison	166	92	55.4
Grand River North West	284	272	95.8
Petit Verger	328	272	82.9
Woman Prison, Beau Bassin	160	110	68.8
Special Prison - Woman Prison, Barkly	12	0	0
Woman open prison	20	11	55.0
Correctional Youth Centre (Boys)	44	30	68.2
Correctional Youth Centre (Girls)	14	1	7.1
Rodrigues prison	74	27	36.5
Total	3,348	2,501	74.7
Male	3,130	2,377	75.9
Female	218	124	56.9

⁰ for Nil

² Rate per 100,000 population

Table 4.3 - Convicts admission rate by age group and sex, Republic of Mauritius, 2016 - 2018

	2016					2017					20:	18							
Age group (years)	М	ale	Fem	nale i	То	tal	М	[ale	Fem	ale	To	otal	M	ale	Fen	nale	То	tal	
	No.	Rate	No.	Rate	No.	Rate	No.	Rate	No.	Rate	No.	Rate	No.	Rate	No.	Rate	No.	Rate	
14 - 17	26	65.1	0	0	26	33.2	21	52.7	0	0	21	26.7	26	65.9	1	2.6	27	34.8	
18 - 21	338	859.9	11	28.4	349	447.1	627	1,602.6	11	28.8	638	824.7	376	950.5	1 1 1 9 1	23.5	385	494.7	
22 - 25	582	1,439.3	1 1 19	48.1	601	751.9	868	2,155.3	16	40.3	884	1,106.0	661	1,679.8	20	51.2	681	868.2	8
26 - 30	758	1,714.5	24	55.5	782	893.9	797	1,743.1	41	92.2	838	929.0	726	1,527.3	33	71.7	759	811.2	
31 - 35	635	1,361.9	18	39.2	653	706.0	621	1,400.0	20	45.8	641	728.2	564	1,325.4	27	64.7	591	701.5	
36 - 50	1,019	739.4	36	26.7	1,055	387.1	1,039	757.7	35	26.2	1,074	396.4	963	701.7	44	32.8	1,007	371.3	
Over 50	224	136.0	8	4.2	232	65.6	170	99.8	6	3.1	176	48.2	198	113.5	6 1	3.0	204	54.5	
Total	3,582	698.2	116	21.9	3,698	354.7	4,143	801.6	129	24.2	4,272	406.7	3,514	675.6	140	26.1	3,654	345.7	

¹Rate per 100,000 population

 $Table\ 4.4\ -\ Convicts\ admitted\ to\ prisons\ according\ to\ International\ classifications\ of\ offences,$ Republic of Mauritius, 2015 - 2018

Offences	2015	2016	2017	Numb 2018
Acts leading to death or intending to cause death	41	27	42	26
Intentional homicide	21	7	12	11
Murder	3	2	2	1
Manslaughter	18	5	10	10
Attempted intentional homicide	0	0	1	0
Attempted murder	0	0	1	0
Non-intentional homicide	20	20	29	15
Wounds & blows causing death without intention to kill	20	20	26	12
Involuntary Homicide	0	0	3	3
Acts causing harm or intending to cause harm to the person	147	213	192	175
Assaults and threats	147	209	169	153
Assault	145	201	149	124
Serious assault	122	187	135	111
Assault	115	180	97	97
Assault with aggravating circumstances	0	0	3	0
Assault causing sickness	0	0	6	3
Assaulting an agent of civil authority	3	4	19	4
Assault with a corrosive substance	0	0	1	1
Assault with premeditation	4	3	9	6
Minor assault	23	14	14	13
Wounds and blows	23	14	13	13
Domestic violence	0	0	1	0
Other assaults or threats	2	8	20	29
Threat	0	0	1	7
Threatening verbally	2	8	19	22
Acts against liberty	0	2	3	2
Sequestration	0	1	2	1
Abducting child	0	1	1	0
Trafficking in person	0	0	0	1

Table 4.4 (cont'd) - Convicts admitted to prisons according to International classifications of offences, Republic of Mauritius, 2015 - 2018

Offences	2015	2016	2017	2018
Coercion	0	0	4	2
Extortion	0	0	1	0
Criminal intimidation	0	0	3	2
Negligence	0	2	16	18
Involuntary wound & blows	0	1	5	0
Child illtreatment	0	1	4	4
Illtreatment of elderly persons	0	0	7	14
njurious acts of a sexual nature	38	52	41	43
Sexual violence	37	38	37	33
Rape	2	7	6	3
Attempt upon chastity	14	19	12	15
Sodomy	4	4	4	5
Sexual intercourse with specified person	1	3	3	2
Sexual intercourse with minor under 16	16	5	12	8
Sexual exploitation	1	14	4	10
Causing/allowing child to be sexually abused; accessing to a brothel; and engaging in prostitution	1	14	4	10
Acts against property involving violence or threat against person	483	540	771	736
Robbery	483	540	765	731
Larceny with violence	116	139	63	79
Larceny on public road	3	4	131	104
Larceny armed with offensive weapon	39	21	33	48
Larceny by two or more individuals	322	367	436	428
Larceny aggravating circumstances	3	9	90	61
Larceny with mask	0	0	12	11
Other acts against property involving violence or threat against a person	0	0	6	5
Plundering	0	0	6	5

Table~4.4~(cont'd)~-~Convicts~admitted~to~prisons~according~to~International~classifications~of~offences,~Republic~of~Mauritius,~2015~-~2018

Offences	2015	2016	2017	2018
Acts against property only	906	1165	1447	1172
Burglary	119	239	394	378
Larceny night breaking	63	79	103	109
Larceny (day) breaking	52	83	126	133
Larceny scaling	4	77	148	127
Larceny with false key	0	0	17	9
Theft	786	921	1019	772
Larceny by persons on wages	4	22	40	42
Attempt at larceny	68	80	101	85
Larceny with averment of persistent offender	0	0	0	2
Other simple larcenies	576	695	787	537
Larceny & possession of stolen property	138	124	91	73
Larceny produce of soil	0	0	0	33
Intellectual property offences	0	0	5	2
Distributing film not bearing classified symbols	0	0	5	2
Property damage	1	5	29	20
Damaging property by band	0	1	11	10
Arson	1	2	2	3
Damaging good and chattels	0	2	11	3
Damaging Motor vehicles	0	0	5	4
Acts involving controlled drugs or other psychoactive substances	252	334	295	327
Drug offences	252	334	295	327
Heroin related	57	119	94	122
Gandia related	118	138	141	111
Other type of drugs	77	77	60	94
Acts involving fraud, deception or corruption	23	135	187	181
Fraud	2	31	33	37
Swindling	2	26	23	21

Table~4.4~(cont'd)~-~Convicts~admitted~to~prisons~according~to~International~classifications~of~offences,~Republic~of~Mauritius,~2015~-~2018

Offences	2015	2016	2017	2018
Issuing cheques without provision	0	5	10	9
Making statement to be false	0	0	0	7
Forgery/counterfeiting	0	10	16	22
Possession of counterfeit bank notes	0	1	2	3
Uttering counterfeit bank notes	0	0	3	2
Forgery	0	9	11	17
Corruption	18	15	26	13
Accepting bribe	0	0	1	0
Embezzlement and related offences	18	15	25	13
Acts involving the proceeds of crime	3	79	100	92
Possession of stolen property	NA	79	100	48
Money laundering	2	0	0	2
Knowingly receiving articles by means of a CRIME	1	0	0	42
Other acts involving fraud, deception or corruption	0	0	12	17
Demanding money by threat	NA	NA	10	17
Demanding by threat false accusation	NA	NA	0	0
Ursurping public function	NA	NA	2	0
Acts against public order, authority and provisions of the State	49	185	817	674
Acts against public order behavioural standards	1	80	99	83
Taking part in a riot	1	0	2	4
Idle and disorderly person	NA	NA	0	0
Drunkenness	NA	NA	0	0
Effecting public mischief	NA	NA	2	2
Rogue and vagabond	NA	80	80	73
Begging	NA	NA	0	0
Consumption of alcohol in a public place	NA	NA	4	0
Inciting rebellion	NA	NA	1	0
Making public collection without permit	NA	NA	10	3
Illegal littering	NA	NA	0	1

Table~4.4~(cont'd)~-~Convicts~admitted~to~prisons~according~to~International~classifications~of~offences,~Republic~of~Mauritius,~2015~-~2018

Offences	2015	2016	2017	2018
Acts against public order sexual standards	1	5	10	5
Soliciting another person for immoral purpose	1	5	9	4
Gross indecent act	0	0	1	1
Acts contrary to public revenue or regulatory provisions	1	0	1	0
Carrying out an activity without paying the prescribed fee	1	0	0	0
Displaying alcoholic drink for sale	0	0	1	0
Acts against the justice system	46	100	707	586
Giving false evidence	NA	0	2	1
Aiding and abetting in the commission of a crime	43	73	104	51
Knowingly make a false statement	NA	NA	0	5
Escaping from legal custody	3	8	10	5
Conspiracy	NA	14	25	16
Failing to make monthly call	NA	4	13	0
Failing to comply with an occupation order	NA	1	0	0
Breach of condition of release	NA	NA	376	268
Breach of protection order	NA	NA	117	152
Breach of condition order	NA	NA	0	0
Breach of peace	NA	NA	0	0
Breach of occupation order	NA	NA	1	0
Breach of protection from DVA	NA	NA	0	1
Introducing prohibited articles in prison	NA	NA	2	2
Breach of C.S.O	NA	NA	19	14
Contempt of court	NA	NA	12	7
Contraventing an order by industrial court	NA	NA	2	0
Bail estreated	NA	NA	0	17
Failing to make monthly report	NA	NA	0	34

Table 4.4 (cont'd) - Convicts admitted to prisons according to International classifications of offences, Republic of Mauritius, 2015 - 2018

Offences	2015	2016	2017	2018
Failing to pay alimony	NA	NA	3	1
Failing to report to police	NA	NA	21	12
Acts against public safety and state security	16	29	412	276
Acts involving weapons, explosives and other destructive materials	16	25	32	35
Possession of offensive weapon	16	25	31	35
Causing explosives	NA	NA	1	0
Acts against health and safety	NA	NA	1	0
Failing to comply with sanitary notice	NA	NA	1	0
Acts against computer systems	NA	4	7	2
Unauthorised access to computer data	NA	4	5	2
Unlawful possession of devices and data	NA	NA	2	0
Non-injurious traffic violations	NA	NA	372	239
Other Criminal acts not elsewhere classified	952	1,018	68	44
False and malicious denunciation	0	1	6	3
Distubance	NA	NA	2	0
Smoking tobacco in public place	NA	NA	6	7
Outrage against a public functionnary	NA	NA	1	0
Outrage against an agent of civil authority	NA	NA	6	5
Insult	NA	NA	5	2
Importuning	NA	NA	0	0
Unlawful public collection	NA	NA	1	1
Working as convasser without holder of a permit	NA	NA	0	0
Possession of property with no registration plate	NA	NA	0	0
Attempt at piracy attack	NA	12	0	0
Giving instruction to commit crime	2	1	2	4
Giving instruction to commit a misdemeanour	1	0	0	1
Concealing of corpse	NA	NA	1	0
Deficient in ship stores	NA	NA	4	0

Table 4.4 (cont'd) - Convicts admitted to prisons according to International classifications of offences, Republic of Mauritius, 2015 - 2018

Offences				
	2015	2016	2017	2018
Enter premises without access pass	NA	NA	1	0
Failing to furnish surety	NA	NA	1	1
Failing to produce agreed statement	NA	NA	1	0
Illegal fishing	NA	NA	1	1
Molesting public officer	NA	NA	3	2
Refusing to pay bus fares	NA	NA	1	0
Trading in prohibited area	NA	NA	1	0
Trading without licence	NA	NA	17	12
Using telecomunications for annoyance	NA	NA	4	1
Violating tombs	NA	NA	3	0
Bringing into an institution a prohibited article	NA	NA	1	0
Traffic d'influence	NA	NA	0	1
Other offences	949	1,004	0	3
Of which dicovey of duties and Taxes	NA	NA	0	1
Falsely obtaining credit	NA	NA	0	1
Tresspass	NA	NA	0	1
Total	2,907	3,698	4,272	3,654

NA for not available separately as these offences were classified under other offences

0 for Nil

Source: Prison Department

Table 4.5 - Convicts admitted for drug offences by type, Republic of Mauritius, 2015 - 2018

				Number
Drug offences	2015	2016	2017	2018
Heroin	57	119	95	122
Importation	4	10	1	1
Possession for the purpose of:	49	85	86	115
Possession	49	4	54	68
Dealing	0	81	32	45
Consumption	0	0	0	2
Consumption	1	5	3	2
Dealing	2	18	5	1
Other	1	1	0	3
Gandia	118	136	134	111
Importation	2	1	5	5
Cultivation	30	31	40	17
Possession for the purpose of:	82	92	82	84
Possession	82	76	40	29
Dealing	0	3	27	38
Consumption	0	0	1	0
Cultivation	0	13	14	17
Consumption	2	4	2	1
Dealing	2	8	5	3
Other	0	0	1	1
Synthetic cannabis	0	2	6	52
Importation	0	0	0	0
Possession for the purpose of:	0	2	6	52
Possession	0	2	6	27
Dealing	0	0	0	25
Consumption	0	0	0	0
Consumption	0	0	0	0
Dealing	0	0	0	0
Other drugs	77	76	60	42
Importation	4	0	3	4
Possession for the purpose of:	40	45	41	29
possession	40	45	41	23
dealing	0	0	0	6
Consumption	0	0	0	0
Consumption	0	0	2	1
Dealing	33	20	4	4
Other	0	11	10	4
Total	252	333	295	327

94

Table 4.6 - Adults convicts admitted by number of previous imprisonment, Republic of Mauritius, 2015 - 2018

Number		2015		I	2016		I	2017			2018	
	Male	Female	Total									
No previous	891	38	929	1,157	63	1,220	1,260	58	1,318	998	82	1,080
One	421	14	435	557	12	569	725	18	743	540	17	557
Two or more	1,480	37	1,517	1,842	41	1,883	2,137	53	2,190	1,950	40	1,990
Total	2,792	89	2,881	3,556	116	3,672	4,122	129	4,251	3,488	139	3,627

Table 4.7 - Convicts admitted to prisons by length of sentence, Republic of Mauritius, 2015 - 2018

				Number
Length of sentence	2015	2016	2017	2018
< 1 month	636	741	1,014	893
1 - 3 months	724	838	991	859
4 - 6 months	326	405	454	457
7 - 18 months	258	312	377	411
of which 7 - 12 months	172	230	290	319
13 - 18 months	86	82	87	92
19 months to less than 2 years	69	7	6	4
Two years and over	209	303	363	379
Life sentence	0	1	0	0
Undefined (fine defaulters ¹)	685	1,091	1,067	651
Total	2,907	3,698	4,272	3,654

¹ Fine defaulters are convicts sentenced to imprisonment for non-payment of fines; they either stay in prison according to the amount owed or are released as soon as they pay the fines

Table 4.8 - Fine defaulters admitted to prisons by amount of fine due, Republic of Mauritius, 2015 - 2018

				Number
Amount of fine (Rs)	2015	2016	2017	2018
< 1,001	154	261	258	139
1,001 - 5,000	380	622	632	374
5,001 -10,000	68	96	91	50
10,001 - 20,000	22	27	29	23
20,001 - 25,000	4	9	6	7
25,001 - 60,000	25	45	25	30
25,001 - 30,000	5	3	7	8
30,001 - 60,000	20	42	18	22
60,001 & over	32	31	26	28
Total	685	1,091	1,067	651

Table~4.9~- Fine~defaulters~admitted~to~prisons~according~to~International~classification~of~offences, Republic~of~Mauritius,~2015~-~2018

Offences	2015	2016	2017	2018
Acts leading to death or intending to cause death	2	4	0	2
Non-intentional homicide	2	4	0	2
Acts causing harm or intending to cause harm to the person	60	105	70	47
Assault	60	105	70	45
Serious assault	8	12	8	35
Serious assaults	8	12	8	35
Minor assault	52	93	62	10
Simple assault/wounds and blows	52	93	62	10
Other assault or threat	0	0	0	1
Negligence	0	0	0	1
Injurious acts of a sexual nature	2	3	1	0
Sexual violence	0	1	0	0
Attempt upon chastity	0	1	0	0
Sexual exploitation	2	2	1	0
Causing a child to be sexually abused	2	2	1	0
Acts against property involving violence or threat against a person	16	30	20	13
Robbery	16	30	20	11
Robbery	16	30	20	11
Other acts against property involving violence or threat against a person	0	0	0	2
Plundering	0	0	0	2
Acts against property only	62	112	175	101
Burglary	5	7	5	2
Burglary	5	7	5	2
Intellectual property offences	0	0	0	3
Distributing film not bearing classified symbols	0	0	0	3
Theft	57	105	137	85
Other theft	57	105	137	85
Property damage	0	0	33	11
Other property offences	0	0	33	11
Acts involving controlled drugs or other psychoactive substances	123	188	169	110
Drug offences	123	188	169	110
Drug dealing	36	55	7	2

Table 4.9 (cont'd)- Fine defaulters admitted to prisons according to International classification of offences, Republic of Mauritius, 2015 - 2018

Offences	2015	2016	2017	2018
Possession of drugs	81	128	124	91
Consumption of drugs	1	0	7	5
Cultivation of drugs	5	5	31	9
Other	0	0	0	3
Acts involving fraud, deception or corruption	12	54	15	15
Fraud	7	45	2	9
Swindling	2	3	0	3
Issuing cheques without provision	2	0	2	0
Other fraud	3	42	0	6
Forgery/counterfeiting	2	4	5	4
Forgery and making use of forged document/passport	2	4	5	4
Corruption	3	5	8	2
Embezzlement	3	5	8	2
Acts against public order, authority and provisions of he State	0	3	10	183
acts against public order behavioural standards	NA	NA	NA	33
Rogue and vagabond	NA	NA	NA	32
illegal littering	NA	NA	NA	1
acts against public order sexual standards	0	3	10	3
Soliciting another person for immoral purpose	0	3	9	3
Dealing with obsene matter	0	0	1	0
acts against the justice system	NA	NA	NA	147
Of which: Breach of condition of release	NA	NA	NA	94
Bail estreated	NA	NA	NA	16
Acts against public safety and state security	203	238	246	149
Of which: Possession of offensive weapons	0	0	0	19
Unauthorised access to computer data	0	0	0	1
Road traffic contraventions	203	238	246	128
Other criminal acts not elsewhere classified	205	354	361	31
Other offences	205	354	361	31
of which non payment of fine for drunkenness & disorder	0	3	0	0
Total	685	1,091	1,067	651

 $\it NA$ for not available separately as these offences were classified under other offences 0 for $\it Nil$

Table 4.10 - Juveniles in Correctional Youth Centre 1 , Republic of Mauritius, 2015 - 2018

				Number
Detainees	2015	2016	2017	2018
Daily average	24	27	32	32
Convicts	3	4	4	5
Remand	21	23	28	27
Admission	114	154	172	154
Convicts	26	26	21	27
Remand	88	128	151	127

¹ Opening of a female juvenile prison as from May 2016

 $\begin{tabular}{ll} Table 4.11 - Juveniles admitted to Correctional Youth Centre by type of offences, Republic of Mauritius, 2015 - 2018 \end{tabular}$

				Number
Offences	2015	2016	2017	2018
Sexual offences	2	1	1	0
Theft	19	22	20	25
Other	5	3	0	2
Total	26	26	21	27

⁰ for Nil

9

Table 4.12 - Juveniles admitted to Rehabilitation Youth Centre by sex, Republic of Mauritius, 2015 - 2018

				1			1			1		Number
Detainees -		2015	!	I	2016	1	I	2017	1		2018	
	Male	Female	Total									
Convicts	18	20	38	11	21	32	19	26	45	10	16	26
Remand	82	93	175	91	65	156	93	50	143	69	46	115
Total	100	113	213	102	86	188	112	76	188	79	62	141

Table 4.13 - Juveniles admitted to Rehabilitation Youth Centre by type of offences and sex, Republic of Mauritius, 2015 - 2018

												Number
Offences		2015			2016		 	2017	 	 	2018	
Offences	Male	Female	Total									
Theft	2	0	2	2	0	2	2	0	2	0	0	0
Children /juveniles beyond control	15	18	33	8	20	28	16	25	41	10	16	26
Other	1	2	3	1	1	2	1	1	2	0	0	0
Total	18	20	38	11	21	32	19	26	45	10	16	26

⁰ for Nil

Table 4.14 - Staff of the Mauritius Prison Service, Republic of Mauritius, 2017 & 2018

						Number
- 1 44		2017	1 1		2018	
Job title —	Male	Female	Total	Male	Female	Total
Commissioner of Prisons/Deputy Commissioner of Prisons	4	1	5	4	1	5
Assistant Commissioner of Prisons	6	1	7	3	1	4
Senior Superintendent /Superintendent of Prisons	16	1	17	16	1	17
Assistant Superintendent of Prisons	39	5	44	41	6	47
Principal Prisons Officer ¹	112	8	120	103	7	110
Prisons Officer ¹	858	97	955	957	94	1051
Senior Officer Cadet	5	1	6	5	1	6
Chief/Senior/Principal/Prisons Welfare Officer	15	2	17	15	2	17
Total	1,055	116	1,171	1,144	113	1,257

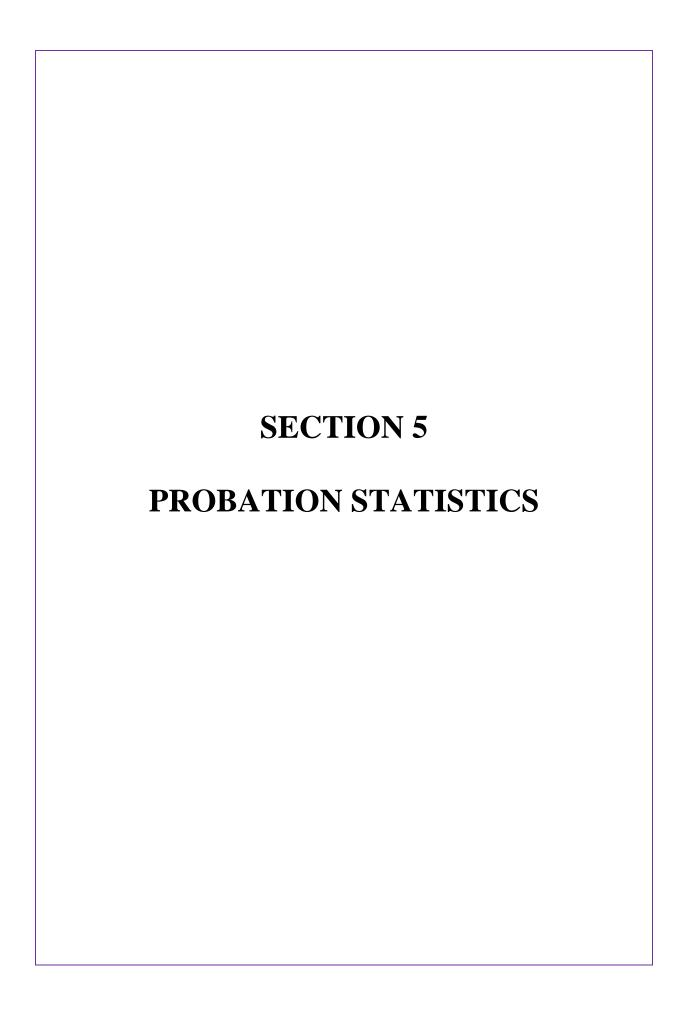
Table 4.15 - Staff of the Rehabilitation Youth Centre, Republic of Mauritius, 2017 & 2018

						Number
T 1 (0)		2017	I I		2018	
Job title	Male	Female	Total	Male	Female	Total
Superintendent	0	1	1	0	1	1
Assistant Superintendent	1	0	1	0	1	1
Chief Officer	2	1	3	2	1	3
Principal Officer	5	2	7	5	2	7
Senior Officer	7	4	11	8	4	12
Officer	8	12	20	9	12	21
Total	23	20	43	24	21	45

Table 4.16 - Total expenditure of the prisons, Republic of Mauritius, 2014 (January - December), 2015 (January - June) & 2015/2016 - 2017/2018

	Total expendi	Total expenditure of the	
Year	Prisons	Government	prisons as a percentage of total Government expenditure
2014 (January - December)	857	106,693	0.80
2015 (January - June)	361	57,974	0.62
July 2015 - June 2016	841	112,834	0.75
July 2016 - June 2017	843	130,502	0.65
July 2017 - June 2018	837	135,933	0.62

Source: Annual Report of the Accountant General



 $Table \ 5.1 \ - Of fenders \ sentenced \ with \ probation \ orders, \ Republic \ of \ Mauritius, \ 2015 \ - \ 2018$

												Number
	2015			2016		2017			2018			
Offenders -	Male	Female	Total	Male	Female	Total	Male	Female	Total		Female	Total
Adult	224	71	295	219	64	283	135	37	172	186	42	228
Juvenile	46	4	50	39	4	43	17	1	18 		1	19
Total	270	75	345	258	68	326	152	38	190	204	43	247

 $\begin{tabular}{ll} Table 5.2 - Offences for probation orders according to International classification of offences, \\ Republic of Mauritius, 2015 - 2018 \end{tabular}$

		Number			
Offences	2015	2016	2017	2018	
Acts causing harm or intending to cause harm to the person	81	57	26	77	
Assaults and threats	80	57	24	68	
Assault	79	57	24	66	
Serious assault	4	4	0	12	
Assault with aggravating circumstances	2	1	0	8	
Assaulting an agent of civil authority	1	1	0	2	
Assault upon minor	0	1	0	0	
Assault with premeditation	1	1	0	2	
Minor assault	75	53	24	54	
Simple assaults	75	53	24	54	
Other assaultts or threats	1	0	0	2	
Threatening	0	0	0	2	
Threatening Verbally	1	0	0	0	
Coercion	0	0	0	1	
Criminal intimidation	0	0	0	1	
Negligence	1	0	2	8	
Abondonment of child	0	0	0	1	
Child illtreament	0	0	1	3	
Family abondonment	1	0	0	0	
illtreament of elderly person	0	0	1	4	
njurious acts of a sexual nature	5	3	1	1	
Sexual violence	5	3	1	1	
Attempt upon chastity	0	3	0	1	
Sodomy	2	0	0	0	
Sexual intercourse with minor under 16	3	0	1	0	
Acts against property involving violence or threat against a person	29	57	36	36	
Robbery	26	54	36	36	
Larceny with violence	1	0	14	0	
Larceny on public road	2	0	2	1	
Larceny by two or more individuals	23	48	19	30	
Larceny aggravating circumstances	0	6	1	3	
Larceny with mask	0	0	0	2	

Table 5.2 (cont'd) - Offences for probation orders according to International classification of offences, Republic of Mauritius, 2015 - 2018

Number Offences Other acts against property involving violence or threat against a person Attempt at larceny with aggravating circumtances Acts against property only Burglary Larceny night breaking Larceny (day) breaking Larceny scaling Larceny with false key Attempt at larceny with external breaking Theft Fowls theft Larceny by persons on wages Attempt at larceny Other simple larcenies Praedial larceny Larceny and possession of stolen property Larceny produce of the soil Larceny by finding Property damage Damaging property by band Damaging good and chattels Damaging Motor vehicles Damaging tree Damaging enclosures Acts involving controlled drugs or other psychoactive substances Drug offences¹ Acts involving fraud, deception or corruption Fraud Swindling Issuing cheques without provision Knowingly agrees to receive cheque without provision

Table~5.2~(cont'd)~-~Offences~for~probation~orders~according~to~International~classification~of~offences,~Republic~of~Mauritius,~2015~-~2018

Number

Offences	2015	2016	2017	2018
Forgery/counterfeiting	1	1	1	0
Forgery and making use of forged document/passport	1	0	0	0
Forgery	0	1	0	0
Possession of counterfeit bank notes	0	0	1	0
Corruption	6	6	8	7
Embezzlement	4	4	5	4
Embezzlement by person in receipt of wages	2	2	3	3
Acts involving the proceeds of crime	18	21	11	13
Receiving/Possession of stolen property	18	21	11	13
Other acts involving fraud, deception or corruption	0	0	1	0
Demanding money by threat	0	0	1	0
Acts against public order, authority and provisions of he State	29	23	16	31
Acts against public order behavioural standards	10	7	3	7
Rogue and vagabonds	10	5	1	7
Idle and disorderly	0	1	1	0
Effecting public mischief	0	1	1	0
Acts against public order sexual standards	0	0	2	1
Indecent act in public	0	0	2	1
Acts against the justice system	19	16	11	23
Aiding and abetting in the commission of a crime	8	11	5	7
Escaping from legal custody	0	0	0	1
Breach of protection order	1	5	0	14
Breach of order	0	0	4	0
Conspiracy	3	0	2	0
Failing to pay alimony	7	0	0	1
Acts against public safety and state security	4	1	2	4
Acts involving weapons, explosives and other destructive materials	1	1	0	4
Possession of offensive weapon	1	1	0	4
Road traffic contraventions	3	0	2	0
Other criminal acts not elsewhere classified	79	72	17	13
False and malicious denunciation	1	5	0	2
Outrage against an agent of civil authority	1	0	1	0
Obstructing public officer	0	1	0	0

Table $5.2\ (cont'd)$ - Offences for probation orders according to International classification of offences, Republic of Mauritius, 2015 - 2018

				Number
Offences	2015	2016	2017	2018
Distubance	0	0	1	0
Allowing animals to stray	63	58	10	0
Dog attacking person	3	0	0	0
Insult	9	7	5	5
Unlawful public collection	0	0	0	1
Giving instruction to commit a crime	0	1	0	1
Decanting liquified petroleum gas	0	0	0	1
Mollesting public officer	0	0	0	3
Tresspass	2	0	0	0
Total	345	365	212	247

¹ include possession of drugs and articles

0 for Nil

Table 5.3 - Offenders subjected to community service work, Republic of Mauritius, 2015 - 2018

				Number	
Offenders	2015	2016	2017	2018	
Male	448	513	552	558	
Female	39	45	59	48	
Total	487	558	611	606	

Table~5.4-Offences~for~Community~Service~Orders~according~to~International~classification~of~offences,~Republic~of~Mauritius,~2015~-~2018

Offences	2015	2016	2017	2018
Acts leading to death or intending to cause death	17	13	11	17
Intentional homicide	0	0	0	0
Non-intentional homicide	16	11	11	13
Wounds & blows causing death without intention to kill	2	0	0	0
Involuntary Homicide	14	11	11	13
Illegal feticide	1	2	0	4
Abortion	1	2	0	4
Acts causing harm or intending to cause harm to the person	43	33	51	70
Assaults and threats	37	31	44	54
Assault	36	28	39	50
Serious assault	11	6	22	21
Assault a public functionary	1	0	4	0
Assault with aggravating circumstances	0	0	0	1
Assault causing sickness or incapacity for personal labour for > 20 days	3	3	2	4
Assaulting an agent of civil authority	1	1	3	6
Assaulting a person enthrusted a public duty	0	0	1	0
Assault with a corrosive substance	1	0	0	0
Assault with premeditation	5	2	12	10
Minor assault	25	22	17	29
Simple assaults	25	22	17	27
Wounds and blows	0	0	0	1
Domestic violence	0	0	0	1
Other assaults or threats	1	3	5	4
Threatening verbally	0	3	5	4
Threatening in writing	1	0	0	0
Acts against liberty	2	1	1	0
Sequestration	2	0	0	0
Abducting child	0	1	1	0
Trafficking in persons	0	0	1	0
Child trafficking	0	0	1	0

Table~5.4~(cont'd)~-~Offences~for~Community~Service~Orders~according~to~International~classification~of~offences,~Republic~of~Mauritius,~2015~-~2018

Offences	2015	2016	2017	2018
Coercion	2	1	1	0
Extorsion	2	1	1	0
Negligence	2	0	3	8
Involuntary wound & blows	1	0	1	8
Child illtreatment	1	0	1	0
Abandonment of child	0	0	1	0
Dangerous acts	0	0	1	8
In charge of a motor vehicle under influence of intoxicating drink/drugs	0	0	1	1
Driving with alcohol more than the prescribed limit	0	0	0	7
Injurious acts of a sexual nature	26	28	28	22
Sexual violence	14	17	18	17
Attempt upon chastity	3	2	5	6
Sodomy	3	3	2	0
Sexual intercourse with specified person	0	4	1	0
Sexual intercourse with minor under 16	4	6	10	10
Sexual intercourse with a mentally handicapped person	2	2	0	1
Other sexual offences	2	0	0	0
Sexual exploitation	12	11	10	5
Causing/allowing child to be sexually abused; accessing to a brothel; and engaging in prostitution	12	11	4	5
Brothel keeping	0	0	6	0
Acts against property involving violence or threat against a person	72	61	86	86
Robbery	71	59	83	81
Larceny with violence	0	0	1	1
Larceny on public road	5	0	6	12
Larceny armed with offensive weapon	0	1	0	1
Larceny by two or more individuals	62	40	49	54
Larceny aggravating circumstances	4	17	25	7
Larceny with mask	0	1	2	6

Table 5.4 (cont'd) - Offences for Community Service Orders according to International classification of offences, Republic of Mauritius, 2015- 2018

Offences	2015	2016	2017	2018
Other acts against property involving violence or threat against a person	1	2	3	5
Attempt at larceny with aggravating circumtances	1	2	3	5
Acts against property only	82	135	158	143
Burglary	14	34	39	40
Larceny night breaking	5	7	11	14
Larceny (day) breaking	0	4	13	10
Larceny scaling	9	17	13	12
Larceny with false key	0	6	2	4
Theft	65	96	117	96
Attempt at larceny	1	4	4	9
Larceny with averment of persistent offender	0	0	0	0
Other simple larcenies	37	65	58	47
Larceny of automobile	0	0	0	0
Larceny from motor vehicles	0	6	0	0
Larceny & possession of stolen property	0	0	0	0
Praedial larceny	0	0 8	0 12	0 4
Larceny produce of the soil	0	0	2	0
Larceny by servant or any person in receipt of wages	27	13	41	36
Property damage	3	5	2	7
Damaging property by band	0	0	0	3
Arson	2	2	0	1
Destroy enclosures	0	0	2	0
Damaging good and chattels	0	0	0	1
Damaging Public Property	0	3	0	2
Other property offence	1	0	0	0
Acts involving controlled drugs or other psychoactive substances	15	28	21	44
Drug offences	15	28	21	44
Heroin related	0	0	0	1
Cannabis related	0	0	7	7
Drugs not specified	15	28	14	36

Table~5.4~(cont'd)~-~Offences~for~Community~Service~Orders~according~to~International~classification~of~offences,~Republic~of~Mauritius,~2015-~2018

Offences	2015	2016	2017	2018
Acts involving fraud, deception or corruption	69	98	74	98
Fraud	15	15	20	22
Swindling	9	7	10	12
Issuing cheques without provision	6	8	9	10
Knowingly agrees to receive cheque without provision	0	0	0	0
Obtainig an ID On a name other than appears on BC	0	0	1	0
Forgery/counterfeiting	14	24	16	9
Forgery and making use of forged document	5	6	2	2
Forgery of passport/making use of forged passport	0	0	1	0
Possession of counterfeit bank notes	0	1	2	2
Uttering counterfeit bank notes	0	2	0	0
Counterfeiting bank notes	1	0	5	0
Forgery	8	15	6	2
Fradulent alteration of public document	0	0	0	2
Forgey in private writing	0	0	0	1
Corruption	14	34	23	19
Embezzlement by person in receipt of wages	3	10	3	1
Embezzlement (simple)	8	4	6	7
Offences under Prevention of Corruption Act				
Bribery by public official	1	3	5	2
Bribery of public official	1	5	4	6
Traffic d'influence	0	0	0	1
Other offences under POCA (conflict of interest)	1	12	5	2
Acts involving the proceeds of crime	26	24	15	47
Possession of stolen property	26	24	15	47
Other acts involving fraud, deception or corruption	0	1	0	1
Usurping public function	0	1	0	1

Table 5.4 (cont'd) - Offences for Community Service Orders according to International classification of offences, Republic of Mauritius, 2015- 2018

Offences	2015	2016	2017	2018
Acts against public order, authority and provisions of the State	19	52	63	59
Acts against public order behavioural standards	0	10	7	5
Drunkenness	0	0	0	1
Effecting public mischief	0	8	3	1
Rogue and vagabond	0	2	4	3
Acts against public order sexual standards	0	0	9	2
Soliciting another person for immoral purpose	0	0	0	0
Bestiality	0	0	8	0
Dealing with obsene matter	0	0	1	1
Bigamy	0	0	0	1
Acts contrary to public revenue or regulatory provisions	0	0	1	1
Offences under Gambling Regulatory Act				
Carrying out an activity regulated by GRA without licence	0	0	0	1
Insider dealing prohibition	0	0	1	0
Acts against the justice system	19	42	46	51
Bail estreated	0	0	0	3
Swearing a false affidavit	0	0	4	2
Giving false evidence	0	0	0	1
Aiding and abetting in the commission of a crime	7	21	18	19
Conspiracy	4	7	6	14
Failing to make monthly call	0	0	0	0
Breach of condition order	0	0	0	0
Breach of occupation order	0	1	1	1
Failing to pay alimony	0	3	6	2
Harbouring a criminal	3	3	0	0
Breach of conditions of release on bail	3	0	4	1
Breach of protection order	2	3	7	8
Offences under Bail Act	0	4	0	0

Table~5.4~(cont'd)~-~Offences~for~Community~Service~Orders~according~to~International~classification~of~offences,~Republic~of~Mauritius,~2015-~2018

Offences	2015	2016	2017	2018
Acts against public safety and state security	72	95	62	86
Acts involving weapons, explosives and other destructive materials	0	2	3	1
Possession of offensive weapon	0	1	3	1
Unlawful possession of explosive substances	0	1	0	0
Acts against health and safety	0	1	0	0
Selling fish unsafe for consumption	0	1	0	0
Acts against computer systems	2	0	2	5
Unauthorised access to computer data	2	0	1	5
Unlawful possession of devices and data	0	0	0	0
Taking indecent picture of a child	0	0	1	0
Acts against state security	0	0	1	0
Unlawful access to port premises	0	0	1	0
Non-injurious traffic violations	70	92	56	80
Failing to provide breath specimen for breath test	NA	NA	1	2
Permitting an unlicenced driver to drive	NA	NA	1	0
Driving under disqualification	NA	NA	31	26
Driving without licence	NA	NA	21	35
Failing to produce licence on demand	NA	NA	0	1
Failing to give name and address	NA	NA	0	2
Driving motor vehicular w/o direction light and other	NA	NA	0	4
Inoperative insurance policy	NA	NA	2	3
Driving without owner's consent	NA	NA	0	6
Breach of condition attached to carriers licence	NA	NA	0	1
Acts against the natural environment	0	0	1	0
Obstructing a public officer	0	0	1	0
Other criminal acts not elsewhere classified	149	110	152	66
False and malicious denunciation in writing	0	1	5	1
Distubance	0	0	2	0
Exposing child to harm	0	0	0	1
Outrage against a public functionnary	0	0	1	2

Table~5.4~(cont'd)~-~Offences~for~Community~Service~Orders~according~to~International~classification~of~offences,~Republic~of~Mauritius,~2015-~2018

Offences	2015	2016	2017	2018
Outrage against an agent of civil authority	0	0	0	0
Giving instruction to commit crime	0	2	3	3
Molesting public officer	0	1	0	2
Trading without licence	0	0	0	3
Recruiting workers without licence	0	0	2	0
Possession of undersized fish	0	1	0	0
Carrying out underwater fishing	1	0	0	0
Bomb hoaxes	1	0	0	0
Unlawfully receiving payment	1	0	0	0
Destroying documents	0	1	0	0
Non payment of fines	146	103	139	54
Contraventions not otherwise specified	0	1	0	0
Total	564	653	707	691

NA for not available separately as these offences were classified under other offences 0 for Nil

Table 5.5 - Staff of the Probation and After-care Service, Republic of Mauritius, 2017 & 2018

Number Job title Male **Female** Total Male Female Total Commissioner/Deputy Commissioner of Probation Assistant Commissioner Principal Probation Officer Senior Probation Officer **Probation Officer** Psychologist Total

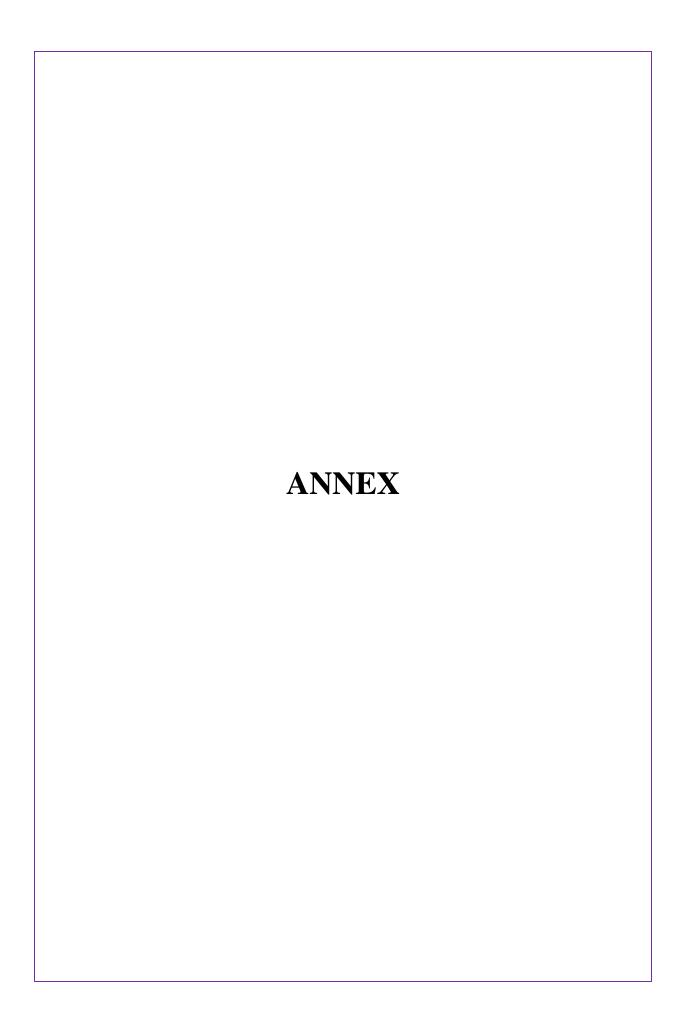
Table 5.6 - Total expenditure of the Probation and After-care Service, Republic of Mauritius, 2015 (January - June) & 2015/2016 - 2017/2018

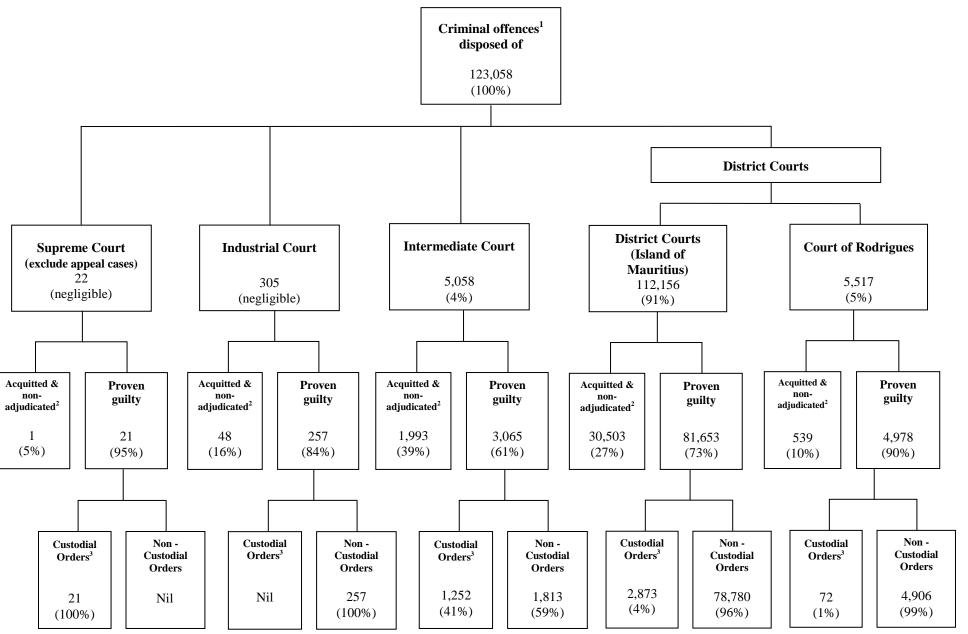
	Total expenditur	Total expenditure (Rs Mn)		
Year	Probation	Government	percentage of total Government expenditure	
2015 (January - June)	28	57,974	0.05	
July 2015 - June 2016	61	112,834	0.05	
July 2016 - June 2017	65	130,502	0.05	
July 2017 - June 2018	69	135,933	0.05	

Source: Annual Report of the Accountant General

Figures have been revised

¹ Revised

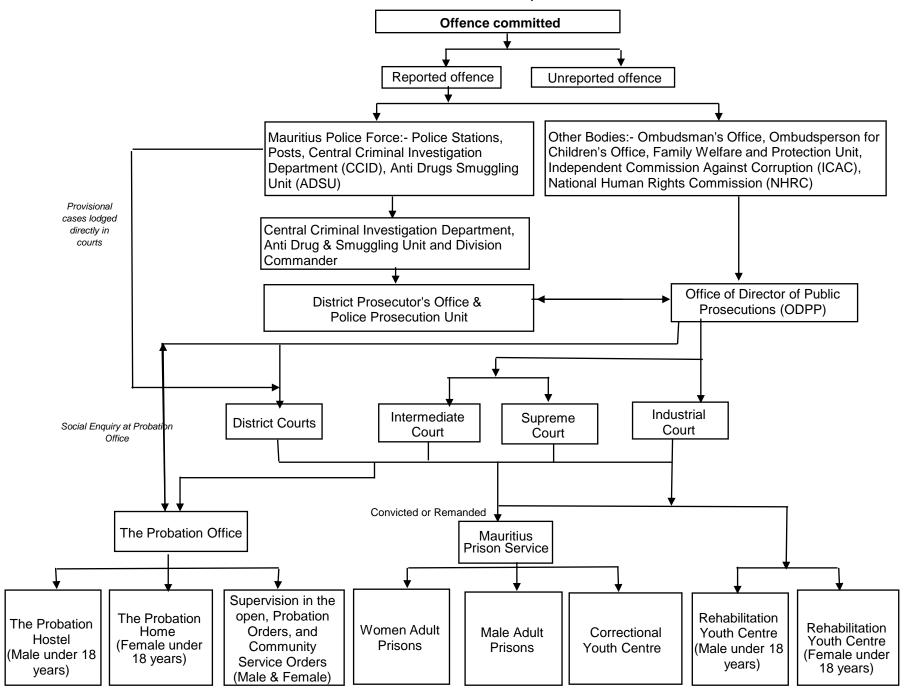




 $^{^{1}}$ An offence may involve one or more persons 2 Acquitted means dismissed and non-adjudicated comprises struck out & Nolle Prosequi

³Custodial Orders comprise imprisonment and detention in Rehabilitation & Correctional Youth Centres

National Criminal Chart, Republic of Mauritius



119

nnex 1

Annex III

GLOSSARY

- 1. **Absolute discharge** is complete and unconditional release.
- 2. **Acts against liberty** is taking away or limiting the movement or liberty of a person.
- 3. **Admission rate** is defined as the number of people admitted to prison in a given year per 100,000 mid-year population.
- 4. **Assault** is defined as intentional or reckless application of physical force inflicted upon the body of a person.
- 5. Acquitted means dismissed.
- 6. **Burglary** is defined as unlawful entry into someone else's premises with the intention to commit a theft.
- 7. **Cases** to the police are:
 - either offences punishable by law such as **crimes** (which are punishable by penal servitude and/or a fine exceeding Rs 5,000), **misdemeanours** (which are punishable by imprisonment for a term exceeding 10 days and/or a fine exceeding Rs 5,000) and **contraventions** (which are punishable by imprisonment for a term not exceeding 10 days and/or a fine not exceeding Rs 10,000),
 - or relate to other occurrences such as accidental deaths, accidental fires, suicides or attempted suicides and street accidents.
- 8. **Coercion** is demanding a particular course of action through the use of force, threat intimidation, threat to reveal compromising information, or threat of defamation.
- 9. **Community Service Order** is a sentence requiring an offender to perform unpaid community work in lieu of imprisonment or non-payment of fines.
- 10. **Conditional discharge** is a sentence whereby an offender is released under certain conditions, e.g. to be of good behaviour for a specified period of time.
- 11. **Contraventions** (least serious offences) are defined as offences that are punishable by:
 - (a) imprisonment for a term not exceeding 10 days;
 - (b) fine not exceeding 5,000 rupees.
- 12. **Crimes (most serious offences)** are defined as offences that are punishable by:

- (a) penal servitude;
- (b) fine exceeding 5,000 rupees.
- 13. **Criminal case** is a case dealing with an offender indicted for an offence.

14. Cumulative Road Traffic Offences (CRTO)

The Road Traffic Act was amended to replace the Penalty Point Management System (PPMS) by the Cumulative Road Traffic Offences (CRTO) system which became operational as from 27 July 2015. The main objectives of the CRTO system are to do away with the penalty points system; and implement a new sanctioning mechanism and a graduated scale of fines for exceeding speed limits.

Under the new system if a person is convicted on a sixth occasion for one or more CRTO committed within a period of 24 months, he/she will be disqualified by Court for a period of 6 to 12 months i.e. that person will not be authorised to drive during that disqualification period; and he/she will then have to follow a Rehabilitation Course before the restoration of his/her driving licence. Furthermore, if that same person is disqualified by Court for a second time, his/her driving licence will be cancelled.

As per the Road Traffic (Amendment) Act 2018 (Act No. 12 of 2018), with effect from 01 October 2018, a new graduated scale of fines for exceeding speed limits was introduced as follows: a fine of Rs 2,500 for exceeding the speed limit by not more than 15 km per hour, a fine of Rs 5,000 for exceeding the speed limit by more than 15 but not more than 25 km per hour and a fine of Rs 10,000 for driving at a speed exceeding the authorised speed limit by more than 25 km per hour.

Also, where a person is convicted on a fifth occasion of one or more CRTO within a period of 24 months, he/she shall be disqualified only where those offences have been committed on or after 1 October 2018.

- 15. **Dangerous acts** are bodily harm or potential for bodily harm caused by a person's dangerous behaviour or act carried out with the knowledge that the act has potential to cause harm.
- 16. **Detainee** is referred to as any person confined to prison and is classified as follows:
 - (a) Convict: person sentenced to imprisonment.
 - (b) Person on remand and trial: person charged for an offence with a court of law and awaiting judgment.
- 17. **Drug offences** are as spelt out under the Dangerous Drug Act 2000. They relate mainly to drugs like gandia, heroin, hashish, opium, cocaine and other psychotropic substances.

- 18. **Embezzlement** is defined as the wrongful appropriation of another person's property that is already in the possession of the person doing the appropriating.
- 19. **Fine defaulters** are convicts sentenced to imprisonment for non-payment of fines; they either stay in prison for a specified period, benefit from a community service order or are released as soon as they pay the fines.
- 20. **Forgery/counterfeiting** is creating, manufacturing, selling, passing or possessing a false imitation of goods, or an instrument to create a false imitation of goods.
- 21. **Fraud** is defined as the acquisition of another person's property by deception.
- 22. **Illegal feticide** is defined as unlawful death of a foetus intentionally procured or conducted by a person.
- 23. **Intellectual property offences** are unlawful copying, using, reproducing or other infringements of copyrights, patents, trademarks or other intellectual property.
- 24. **Intentional homicide** is defined as unlawful death inflicted upon a person with the intent to cause death.

25. Investigation and prosecution

On completion of police enquiries/investigations, cases are taken to court for prosecution either as decided by Police or upon the advice of the Director of Public Prosecutions (DPP). However, for some cases, prosecution does not follow for the following reasons: (a) false or doubtful complaint, (b) no offence committed (c) trifling cases, (d) accused unknown, (e) accused absconded, (f) evidence insufficient, (g) accused dead or insane, (h) caution administered, (i) no further action as advised by the DPP.

- 26. **Juvenile** is defined as person aged below 18 years.
- 27. **Juvenile delinquency rate** is defined as the number of juvenile offenders involved in offences (excluding contraventions) per 1,000 juvenile population.
- 28. **Minor assault** is intentional or reckless application of minor physical force inflicted upon the body of a person resulting in no injury or minor bodily injury.
- 29. **Misdemeanours (less serious offences)** are defined as offences that are punishable by:
 - (a) imprisonment for a term exceeding 10 days;
 - (b) fine exceeding 5,000 rupees.
- 30. **Murder** is unlawful death inflicted upon a person with the intent to cause death or serious injury, including when premeditated and/or with malice aforethought.

- 31. **Negligence** is defined as bodily harm or potential for bodily harm from a person's negligent, reckless or careless behaviour.
- 32. **Non-adjudicated** is the formal withdrawal of charge(s) by the Police, Director of Public Prosecutions or Attorney-General or by the courts; it includes nolle prosequi and struck out.
- 33. **Non-injurious traffic violations** is the criminal acts under the traffic code and traffic regulations by a person that do not result in injury or death.
- 34. **Non-intentional homicide** is unlawful death unintentionally inflicted upon a person by another person.
- 35. **Prison occupancy level** is defined as the prison population divided by the prison capacity (number of beds).
- 36. **Probation order** is a sentence whereby an offender is placed under the supervision of a probation officer for a period not less than one nor more than three years.
- 37. **Property damage** is willful destruction, damage or defacement of property.
- 38. **Robbery** is defined as the theft of property from a person, overcoming resistance by force or threat of force.
- 39. **Serious assault** is defined as intentional or reckless application of serious physical force inflicted upon the body of a person resulting in serious bodily injury.
- 40. **Sexual violence** is defined as unwanted sexual act, attempt to obtain a sexual act, or contact or communication with unwanted sexual attention without valid consent or with consent as a result of intimidation, force, fraud, coercion, threat, deception, use of drugs or alcohol, or abuse of power or of a position of vulnerability.
- 41. **Sexual exploitation** is defined as acts of abuse of a position of vulnerability, power or trust, or use of force or threat of force, for profiting financially, physically, socially or politically from the prostitution or sexual acts of a person.
- 42. **Theft** is defined as unlawfully taking or obtaining of property with the intent to permanently withhold it from a person or organization without consent and without the use of force, threat of force or violence, coercion or deception.
- 43. **Victim** is referred to as a person who has been affected by an offence committed by another person.