Business Activity Statistics – Financial Year 2002/2003

Foreword

This is the sixth issue of a regular publication of the Central Statistics Office on business activity statistics.

Data refer to business activities undertaken in the island of Mauritius, which are either licensed with the local authorities (Municipalities and District Councils) or registered with the appropriate organizations such as the Medical Council, the Ministry of Education and Scientific Research, the National Transport Authority, etc.

The business activities have been coded according to the National Standard Industrial Classification of Economic Activities (NSIC) which is an adapted version of the International Standard Industrial Classification (ISIC) Rev. 3, 1990.

It is hoped that this report will be of valuable help to the public in general and to planners and policy makers in particular.

The co-operation and assistance of the local authorities, professional councils and other organisations are gratefully acknowledged.

(H. BUNDHOO)
Director of Statistics

Central Statistics Office Ministry of Finance and Economic Development Port Louis March 2004

CONTENTS

LIST OF TABLES

				Page
Table	1.1	-	Evolution of licences between July 2002 and June 2003	11
	1.2a	-	Licences by activity as at June 2002 and 2003 - Manufacturing	12
	1.2b	-	Licences by activity as at June 2002 and 2003 - Electricity, Gas and Water Supply	13
	1.2c	-	Licences by activity as at June 2002 and 2003 - Construction	13
	1.2d	-	Licences by activity as at June 2002 and 2003 - Hotels and Restaurants	13
	1.2e	-	Licences by activity as at June 2002 and 2003 - Wholesale and retail trade; Repair of motor vehicles, motorcycles and personal and household goods	14
	1.2f	-	Licences by activity as at June 2002 and 2003 - Transport, storage and communications	15
	1.2g	-	Licences by activity as at June 2002 and 2003 - Financial intermediation; Real estate & business activities	16
	1.2h	-	Licences by activity as at June 2002 and 2003 - Education; Health and Social work; Community, social and personal service activities	17
	2.1	-	Licences and registrations by activity as at June 2002 and 2003	18
	2.2a	-	Licences and registrations by activity as at June 2003 - Manufacturing	20
	2.2b	-	Licences and registrations by activity as at June 2003 - Electricity, Gas and Water Supply	21
	2.2c	-	Licences and registrations by activity as at June 2003 - Construction	21
	2.2d	-	Licences and registrations by activity as at June 2003 - Hotels and Restaurants	21

2.2e	-	Licences and registrations by activity as at June 2003 - Wholesale and retail trade; Repair of motor vehicles, motorcycles and personal and household goods	22
2.2f	-	Licences and registrations by activity as at June 2003 - Transport, storage and communications	23
2.2g	-	Licences and registrations by activity as at June 2003 - Financial intermediation; Real estate & business activities	24
2.2h	-	Licences and registrations by activity as at June 2003 - Education; Health and Social work; Community, social and personal service activities	25
3	-	Net change in licences and registrations by activity as at June 2003	26
4.1	-	Licences and registrations by activity and region as at June 2003 - All sections	27
4.2a	-	Licences and registrations by activity and region as at June 2003 - Manufacturing	28
4.2b	-	Licences and registrations by activity and region as at June 2003 - Electricity, Gas and Water Supply	29
4.2c	-	Licences and registrations by activity and region as at June 2003 – Construction	29
4.2d	-	Licences and registrations by activity and region as at June 2003 - Hotels and Restaurants	29
4.2e	-	Licences and registrations by activity and region as at June 2003 - Wholesale and retail trade; Repair of motor vehicles, motorcycles and personal and household goods	30
4.2f	-	Licences and registrations by activity and region as at June 2003 - Transport, storage and communications	31
4.2g	-	Licences and registrations by activity and region as at June 2003 - Financial intermediation; Real estate and business activities	32
4.2h	-	Licences and registrations by activity and region as at June 2003 - Education; Health & Social work; Community, social and personal service activities	33

5.1	-	Licences and registrations by activity and district as at June 2003	34
5.2a	ı -	Licences and registrations by activity and district as at June 2003 - Manufacturing	36
5.2b) -	Licences and registrations by activity and district as at June 2003 - Electricity, Gas and Water Supply	37
5.20	; -	Licences and registrations by activity and district as at June 2003 - Construction	37
5.20	l -	Licences and registrations by activity and district as at June 2003 - Hotels and Restaurants	37
5.2e	· -	Licences and registrations by activity and district as at June 2003 - Wholesale and retail trade; Repair of motor vehicles, motorcycles and personal & household goods	38
5.2f	_	Licences and registrations by activity and district as at June 2003 - Transport, storage and communications	39
5.2g	7 -	Licences and registrations by activity and district as at June 2003 - Financial intermediation; Real estate and business activities	40
5.2h	1 -	Licences and registrations by activity and district as at June 2003 - Education; Health and social work; Community, social and personal service activities	41
		ILLUSTRATIONS	
Figure 1	-	Licences and registrations by main activity as at June 2002 and 2003	19
Figure 2	-	Licences and registrations by district as at June 2003	35

Technical Notes

1. General

Data compiled in this publication provide useful information on demography and trend of business activities in the different economic sectors of the country.

2. Concepts and Coverage

An operator is required to obtain a licence from the Municipal or District Councils for each type of activity or to register with the appropriate Ministry or organisations (e.g Ministry of Education and Scientific Research, the Medical Council, the National Transport Authority, the Mauritius Freeport Authority, etc.) Statistics published in this report pertain only to activities that are either licensed or registered. Thus activities which are not licensed/registered are excluded. All agricultural related activities, except those in the manufacture of food products, are also not covered.

In some cases, an operator may hold both a licence and a registration certificate. To avoid double counting, such activities have been accounted for in either registration or licence only. For example the owner of a bus, besides registering his vehicle with the National Transport Authority may also hold a licence issued by a district council. In the table giving figures for both licences and registrations, the activity of the bus owner is accounted for in registration only.

3. Classification and presentation of data

To cater for the wide range and diverse business activities and for classification purposes, each activity has been assigned an activity code according to the **National Standard Industrial classification of Economic Activities (NSIC)**, which is an adapted version of the International Standard Industrial Classification (ISIC), Rev. 3, 1990.

The NSIC consists of 5 levels of classification namely:

Level 1	Section:	17 sections identified by one of the letters A to Q
Level 2	Division:	56 divisions identified by the first 2 digits
Level 3	Group:	151 groups identified by the first 3 digits
Level 4	Classes:	302 classes identified by the first 4 digits
Level 5	Sub-classes:	546 sub-classes identified by the first digits

The 17 sections are as follows:

Section	Description	Division
A	Agriculture, Hunting & Forestry	01 and 02
В	Fishing	05
C	Mining & Quarrying	10 - 14
D	Manufacturing	15 - 37
E	Electricity, Gas & Water supply	40 and 41
F	Construction	45
G	Wholesale and Retail trade; Repair of motor vehicles, motorcycles & personal and households goods	50 - 52
Н	Hotels and Restaurants	55
I	Transport, Storage & Communications	60 - 64
J	Financial Intermediation	65 - 67
K	Real Estate, Renting & Business activities	70 - 74
L	Public administration & Defence; Compulsory Social security	75
M	Education	80
N	Health & Social work	85
O	Other Community, Social & Personal service Activities	90 - 93
P	Private households with employed persons	95
Q	Extra-territorial organisations & bodies	99

4. Data sources

Licences: - Municipalities and District Councils

Registrations: - Ministry of Industry, Financial Services and Corporate

Affairs (EPZ & Pioneer)

- Ministry of Commerce and Cooperatives - ESZ

Registrations (contd'): - National Transport Authority - Public transport

- Ministry of Education and Scientific Research- Private schools
- Judicial Department Legal activities
- Professional Councils Medical Practitioners, Dentists, Architects etc
- Mauritius Freeport Authority Freeport companies
- Financial Services Commission Offshore Companies
- The Police Department Driving schools

Business Activity Statistics, July 2002 - June 2003

1. Evolution of Licences between July 2002 and June 2003

During the period July 2002 to June 2003, a total of 5,820 new licences were issued whilst 1,822 were cancelled. This resulted in a net addition of 3,998 licences which brings the total number of licences to 69,316 as at June 2003. The distribution of the new licences by industry group shows that 65% (3,756) of new licences comprised activities classified in 'Wholesale & retail trade; repair of motor vehicles, personal and household goods'. The majority (66%) of the number of licences cancelled during the same period pertained to the same sector (Table 1.1).

2. Licences and registrations as at June 2003

The total number of licensed and registered activities as at June 2003 reached 85,993 showing an increase of 4,597 (6%) over the corresponding figure of 81,396 for June 2002. The highest number of activities 46,875 (54%) was in the industry group 'Wholesale & retail trade; repair of motor vehicles, personal and household goods', followed by 17,208 (20%) in 'Transport, storage and communications' (Table 2.1).

3. Distribution by region and industry

The distribution of licensed and registered activities by industry group and region is given in Table 4.1. The number of activities is slightly higher in rural regions – 44,856 (52%). Activities which are predominantly in urban regions are from the industry group 'Health and social work' (77%) and 'Real estate, renting and business activities' (66%). On the other hand activities pertaining to the group 'Hotels and restaurants' are located mainly in rural areas (65%).

Central Statistics Office
Ministry of Finance and Economic Development
Port-Louis
Mauritius
March 2004

Contact Person

Mr D. Venkatasawmy

Senior Statistical officer

Central Business Register Unit

Central Statistics Office

LIC Centre

Port Louis

Tel: (212) 2316/17

Fax: (212) 211 4150

Email: cso@mail.gov.mu

Website: http: $\$ statsmauritius.gov.mu

Table 1.1 - Evolution of licences between June 2002 and June 2003

NSIC	Activity	20021	July 2002 to	20032	
Note		2002	Issued	Cancelled	2003
	Total	65,318	5,820	1,822	69,316
C	Mining and quarrying	5	0	0	5
D	Manufacturing	4,254	301	91	4,464
E	Electricity, gas and water supply	0	0	0	0
F	Construction	668	88	12	744
G	Wholesale and retail trade; repair of motor vehicles, motorcycles, personal and household goods	43,793	3,756	1,204	46,345
Н	Hotels and restaurants	5,492	351	210	5,633
I	Transport, storage and communications	4,716	212	109	4,819
J	Financial intermediation	345	23	11	357
K	Real estate, renting and business activities	2,401	231	73	2,559
M	Education	282	58	7	333
N	Health and social work	226	14	1	239
O	Other community, social and personal service activities	3,136	786	104	3,818

¹ Revised

² Provisional

Table 1.2a - Licences by activity as at June, 2002 and 2003 - Manufacturing

NSIC	Activity	20021	July 2002 to	20032	
Note		2002	Issued	Cancelled	2003
	Total	4,254	301	91	4,464
15 & 16	Food product, beverages and tobacco	607	76	13	670
17 & 18	Textiles and wearing apparel	943	67	21	989
19	Tanning and dressing of leather & footwear	92	5	3	94
20, 36101- 36109	Wood product including furniture	721	38	7	752
21,22	Paper product, publishing and printing	269	17	7	279
23	Coke, refined petroluem products and nuclear fuel	0	1	0	1
24	Chemicals and chemical products	48	3	1	50
25	Rubber and plastic products	169	11	7	173
26	Non-metallic mineral products	83	0	0	83
27, 28, 29	Basic & fabricated metals and machinery n.e.c	448	12	5	455
30000	Office, accounting and computing machinery	4	0	0	4
31, 32	Electrical machinery, apparatus, radio & tv equipment	1	0	0	1
33	Medical optical instrument, watches and clocks	41	2	1	42
34, 35	Motor vehicles, trailers and other transport equipment	6	0	0	6
36911- 36919	Jewellery and related products	518	31	19	530
36920- 36999	Manufacturing n.e.c.	303	38	7	334
37	Recycling	1	0	0	1

¹ Revised

² Provisional

Table 1.2b - Licences by activity as at June, 2002 and 2003 - Electricity, Gas and Water Supply

	NSIC	Activity	2002	July 2002 to	June 2003 Cancelled	2003
•	40 & 41	Electricity, gas and water supply	0	Issued 0	0	0

Table 1.2c - Licences by activity as at June, 2002 and 2003 - Construction

Number

NSIC	Activity	20021	July 2002 to June 2003		20032
_ ,,,,			Issued	Cancelled	
45	Construction	668	88	12	744

 $Table \ 1.2d \ - \ Licences \ by \ activity \ as \ at \ June, \ 2002 \ and \ 2003 \ - \ Hotels \ and \ Restaurants$

NSIC	Activity	20021	July 2002 to	20032	
			Issued	Cancelled	
	Total	5,492	351	210	5,633
55101 - 55109	Hotel and boarding houses	302	18	5	315
55201 - 55202	Restaurants	565	57	37	585
55203	Bars	2,129	92	90	2,131
55204 - 55209	Canteens and other eating places	2,496	184	78	2,602

¹ Revised

² Provisional

Table 1.2e - Licences by activity as at June, 2002 and 2003 - Wholesale and retail trade; Repair of motor vehicles, motorcycles and personal and household goods

NSIC	Activity	20021	July 2002 to	20032	
NOIC	Activity	2002	Issued	Cancelled	2003
	Total	43,793	3,756	1,204	46,345
501 & 502	Sale and repairs of motor vehicles	511	39	12	538
503	Sale of motor vehicle spare parts and accessories	631	54	22	663
504	Sale and repairs of motorcycles/spare parts	326	28	8	346
505	Retail sale of automotive fuel	137	7	2	142
51	Wholesaler/Commission Agent except of motor vehicles	3,086	618	136	3,568
5211	General retailer foodstuff and non-foodstuff	5,153	291	167	5,277
5219	General retailer non-foodstuff (non-specialised)	5,391	498	193	5,696
5220	Retail sale of food, beverages and tobacco	9,766	620	299	10,087
5231	Retail sale of pharmaceutical goods	209	18	4	223
5232	Retail sale of textiles and footwear	561	31	20	572
5233	Retail sale of household appliances	460	87	14	533
5234	Retail of hardware, paints and glass	847	68	29	886
5235	Sale of furniture	522	37	17	542
5236	Bookshop	212	24	6	230
5237	Jewellers shop	123	23	6	140
5239	Retail sale in specialised stores	1,677	133	42	1,768
5240	Retail sale of second hand goods in stores	17	1	0	18
5252	Retail at market place and fairs	8,977	972	166	9,783
5259	Hawkers, street vendors and mobile victualler	4,608	124	45	4,687
5260	Repair of personal and household goods	579	83	16	646

¹ Revised

² Provisional

Table 1.2f - Licences by activity as at June, 2002 and 2003 - Transport, storage and communications

NSIC	Activity	20021	July 2002 to	20022	
NSIC		20021	Issued	Cancelled	20032
	Total	4,716	212	109	4,819
60211 - 60219	Bus transport	970	40	19	991
60221	Taxi car	1,553	26	14	1,565
60231 - 60239	Freight transport by road	1,493	90	47	1,536
63010 - 63030 & 63090	Supporting and auxilliary transport activities	346	33	12	367
63041 - 63042	Travel agencies and tour operators	354	23	17	360
64	Post and telecommunications	0	0	0	0

¹ Revised

² Provisional

Table 1.2g - Licences by activity as at June, 2002 and 2003 - Financial intermediation; Real estate and business activities

NSIC	Activity	20021	July 2002 to June 2003		20022
NSIC		2002	Issued	Cancelled	2003 ²
	Total	2,746	254	84	2,916
65	Financial intermediation except insurance & pension funding	188	3	5	186
66	Insurance and pension funding except compulsory social security	132	13	5	140
67	Activities auxiliary to financial intermediation	25	7	1	31
70	Real estate activities	242	16	11	247
71	Renting of machinery and equipment	1,368	120	39	1,449
72	Computer and related activities	8	1	0	9
74111	Attorney	121	3	1	123
74112	Notary	51	0	0	51
74113	Barrister	0	0	0	0
74121 & 74122	Accounting and Tax consultancy	47	5	3	49
7414	Business and management consultancy activities	31	13	0	44
74211	Engineer	17	0	2	15
74212 & 74213	Quantity and Land surveyors	58	2	1	59
74214	Architect	27	1	1	27
7422	Motor surveyors	83	17	1	99
74300	Advertising	63	7	2	68
749	Business activities n.e.c	285	46	12	319

¹ Revised

² Provisional

Table 1.2h - Licences by activity as at June, 2002 and 2003 - Education; Health and Social work; Community, social and personal service activities

NSIC	C Activity 2002 ¹		July 2002 to	June 2003	20032
NSIC	Activity	2002	Issued	Cancelled	20052
	Total	3,644	858	112	4,390
80101	Pre-Primary	0	0	0	0
80102	Primary	0	0	0	0
80210	Secondary	0	0	0	0
80220	Vocational training centre	252	52	7	297
80901 - 80909	Adult & other education	30	6	0	36
85121 - 85122	Medical practioner	89	0	0	89
85123	Dentist	43	0	0	43
85124 - 85320	Optician, Other health and Social work activities	94	14	1	107
90	Sewage and refuse disposal, sanitation and similar activities	22	0	0	22
91	Activities of membership organisations n.e.c	35	1	0	36
92	Recreational cultural & sporting activities	1,851	650	76	2,425
93	Other service activities	1,228	135	28	1,335

¹ Revised

² Provisional

Number 2003³ 2002² **NSIC Activity** Licences Licences Registrations **Total** Registrations Total only only Total 60,393 21,003 81,396 64,286 21,707 85,993 \mathbf{C} Mining and quarrying 5 0 5 5 0 5 D Manufacturing 4,252 605 5,078 4,857 4,464 614 Electricity, gas and water supply Ε 0 4 4 0 4 Construction 668 744 F 669 745 Wholesale and retail trade; repair of motor vehicles, G 43,794 579 530 46,875 44,373 46,345 motor cycles and personal and household goods Η Hotels and restaurants 5,493 5,633 5,493 0 5,633 0 Ι Transport, storage and communications 705 15,788 16,493 732 16,476 17,208 Financial intermediation and insurance 370 J 345 12 357 357 13 K Real estate, renting and business activities 1,618 2,310 3,928 1,748 2,343 4,091 M Education 282 1,115 1,397 333 1,138 1,471 N Health and social work 94 579 673 107 579 686 Other community, social and personal service activities 0 3,137 10 3,147 3,818 9 3,827

Table 2.1 - Licences¹ and registrations by activity as at June, 2002 and 2003

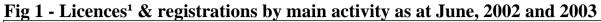
18 -

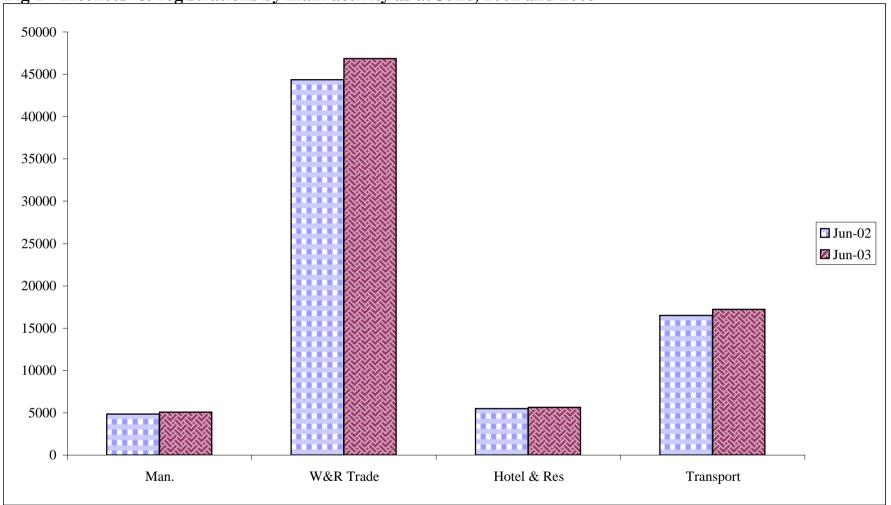
¹ Adjusted - some activities are both licensed and registered. To avoid double counting such activities are included under registrations or licences only.

² Revised

³ Provisional







¹ Adjusted - some activities are both licensed and registered. To avoid double counting such activities are included under registrations or licences only.

Table 2.2a - Licences¹ and registrations by activity as at June 2003² - Manufacturing

				Numbe
NSIC	Activity	Licences only	Registrations	Total
	Total	4,464	614	5,078
15 & 16	Food product, beverages and tobacco	670	26	696
17 & 18	Textiles and wearing apparel	989	278	1,267
19	Tanning and Dressing of leather and footwear	94	8	102
20, 36101- 36109	Wood Product including furniture	752	21	773
21,22	Paper product, publishing and printing	279	35	314
23	Coke, refined petroleum products and nuclear fuel	1	0	1
24	Chemicals and chemical products	50	20	70
25	Rubber and plastic products	173	34	207
26	Non-metallic mineral product	83	13	96
27, 28, 29	Basic and fabricated metals and machinery n.e.c	455	47	502
30000	Office equipment	4	7	11
31, 32	Electrical machinery, apparatus, radio & tv equipment	1	31	32
33	Medical optical instrument, watches and clocks	42	15	57
34, 35	Motor vehicles, trailers and other transport equipment	6	4	10
36911- 36919	Jewellery and related products	530	35	565
36920- 36999	Manufacturing n.e.c.	334	34	368
37	Recycling	1	6	7

¹ Adjusted - some activities are both licensed and registered. To avoid double counting such activities are included under registrations or licences only.

² Provisional

- 21 -

Table 2.2b - Licences¹ and registrations by activity as at June 2003² - Electricity, Gas and Water Supply

NSIC	Activity	Licences only	Registrations	Total
40 & 41	Electricity, gas and water supply	0	4	4

Table 2.2c - Licences¹ and registrations by activity as at June 2003² - Construction

Number

NSIC	Activity	Licences only	Registrations	Total
45	Construction	744	1	745

Table 2.2d - Licences¹ and registrations by activity as at June 2003² - Hotels and Restaurants

NSIC	Activity	Licences only	Registrations	Total
	Total	5,633	0	5,633
55101 - 55109	Hotel and boarding houses	315	0	315
55201 - 55202	Restaurants	585	0	585
55203	Bars	2,131	0	2,131
55204 - 55209	Canteens and other eating places	2,602	0	2,602

¹ Adjusted - some activities are both licensed and registered. To avoid double counting such activities are included under registrations or licences only.

² Provisional

Table 2.2e - Licences¹ and registrations by activity as at June 2003² - Wholesale and retail trade; Repair of motor vehicles, motorcycles and personal and household goods

NSIC	Activity	Licences only	Registrations	Total
-	Total	46,345	530	46,875
501 & 502	Sale and repairs of motor vehicles	538	0	538
503	Sale of motor vehicle spare parts and accessories	663	0	663
504	Sale and repairs of motorcycles/spare parts	346	0	346
505	Retail sale of automotive fuel	142	0	142
51	Wholesaler/Commission Agent except motor vehicles	3,568	530	4,098
5211	General Retailer foodstuff and non-foodstuff	5,277	0	5,277
5219	General Retailer non-foodstuff (non-specialised)	5,696	0	5,696
5220	Retail sale of food, beverages and tobacco	10,087	0	10,087
5231	Retail sale of pharmaceutical goods	223	0	223
5232	Retail sale of textiles and footwear	572	0	572
5233	Retail sale of household appliances	533	0	533
5234	Retail of hardware, paints and glass	886	0	886
5235	Sale of furniture	542	0	542
5236	Bookshop	230	0	230
5237	Jewellers shop	140	0	140
5239	Retail sale in specialised stores	1,768	0	1,768
5240	Retail sale of second hand goods in stores	18	0	18
5252	Retail at market place and fairs	9,783	0	9,783
5259	Hawkers, street vendors and mobile victualler	4,687	0	4,687
5260	Repair of personal and household goods	646	0	646

¹ Adjusted - some activities are both licensed and registered. To avoid double counting such activities are included under registrations or licences only.

² Provisional

Table 2.2f - Licences¹ and registrations by activity as at June 2003² - Transport, storage & communications

NSIC	Activity	Licences only	Registrations	Total
	Total	732	16,476	17,208
60211 - 60219	Bus transport	0	4,568	4,568
60221	Taxi	0	5,893	5,893
60231 - 60239	Freight transport by road	5	5,970	5,975
63010 - 63030 & 63090	Supporting and auxilliary transport activities	367	44	411
63041 - 63042	Travel agencies and tour operators	360	0	360
64	Post and telecommunications	0	1	1

¹ Adjusted - some activities are both licensed and registered. To avoid double counting such activities are included under registrations or licences only.

² Provisional

Table 2.2g - Licences¹ and registrations by activity as at June 2003² - Financial intermediation; Real estate and business activities

				Nullibei
NSIC	Activity	Licences only	Registrations	Total
	Total	2,105	2,356	4,461
65	Financial intermediation except insurance & pension funding	186	12	198
66	Insurance and pension funding except compulsory social security	140	0	140
67	Activities auxiliary to financial intermediation	31	1	32
70	Real estate activities	247	0	247
71	Renting of machinery and equipment	839	1,559	2,398
72	Computer and related activities	9	69	78
74111	Attorney	0	125	125
74112	Notary	0	53	53
74113	Barrister	0	216	216
74121 & 74122	Accounting & tax consultancy activities	49	0	49
7414	Business and management consultancy activities	44	153	197
74211	Engineer	15	6	21
74212 & 74213	Quantity and Land surveyors	59	0	59
74214	Architect	0	97	97
7422	Motor surveyors	99	32	131
74300	Advertising	68	0	68
749	Business activities n.e.c	319	33	352

¹ Adjusted - some activities are both licensed and registered. To avoid double counting such activities are included under registrations or licences only.

² Provisional

Table 2.2h - Licences¹ and registrations by activity as at June 2003² - Education; Health and Social work; Community, social and personal service activities

NSIC	Activity	Licences only	Registrations	Total
	Total	4,258	1,726	5,984
80101	Pre-Primary	0	820	820
80102	Primary	0	73	73
80210	Secondary	0	107	107
80220	Vocational training centre	297	1	298
8030	Higher education	0	4	4
80901 - 80909	Adult & other education	36	133	169
85121 - 85122	Medical practioner	0	469	469
85123	Dentist	0	110	110
85124 - 85320	Optician, Other health and Social work activities	107	0	107
90	Sewage and refuse disposal, sanitation and similar activities	22	0	22
91	Activities of membership organisations n.e.c	36	0	36
92	Recreational cultural & sporting activities	2,425	9	2,434
93	Other service activities	1,335	0	1,335

¹ Adjusted - some activities are both licensed and registered. To avoid double counting such activities are included under registrations or licences only.

² Provisional

Table 3 - Net change in licences $\!\!^{\scriptscriptstyle 1}$ and registrations by activity as at June $2003^{\scriptscriptstyle 2}$

NSIC	A officient	20022	20033	Net change	
NSIC	Activity	20022	2005	Number	%
	Total	81,396	85,993	4,597	5.6
C	Mining and quarrying	5	5	0	0.0
D	Manufacturing	4,857	5,078	221	4.6
E	Electricity	4	4	0	0.0
F	Construction	669	745	76	11.4
G	Wholesale and retail trade; repair of motor vehicles, motorcycles, personal and household goods	44,373	46,875	2,502	5.6
Н	Hotels and restaurants	5,493	5,633	140	2.5
I	Transport, storage and communications	16,493	17,208	715	4.3
J	Financial intermediation and insurance	357	370	13	3.6
K	Real estate, renting and business activities	3,928	4,091	163	4.1
M	Education	1,397	1,471	74	5.3
N	Health and social work	673	686	13	1.9
O	Other community, social and personal service activities	3,147	3,827	680	21.6

¹ Adjusted - some activities are both licensed and registered. To avoid double counting such activities are included under registrations or licences only.

² Revised

³ Provisional

Table 4.1 - Licences¹ and registrations by activity and region as at June 2003² - All sections

NSIC	Activity	Urban	Rural	Total
	Total	41,137	44,856	85,993
С	Mining and quarrying	0	5	5
D	Manufacturing	2,746	2,332	5,078
E	Electricity, gas and water supply	0	4	4
F	Construction	468	277	745
G	Wholesale and retail trade; repair of motor vehicles, motorcycles, personal and household goods	22,838	24,037	46,875
Н	Hotels and restaurants	1,986	3,647	5,633
I	Transport, storage and communications	7,445	9,763	17,208
J	Financial intermediation and insurance	223	147	370
K	Real estate, renting and business activities	2,699	1,392	4,091
M	Education	812	659	1,471
N	Health and social work	530	156	686
О	Other community, social and personal service activities	1,390	2,437	3,827

¹ Adjusted - some activities are both licensed and registered. To avoid double counting such activities are included under registrations or licences only.

² Provisional

- 20

Table 4.2a - Licences¹ and registrations by activity and region as at June 2003² - Manufacturing

NSIC	Activity	Urban	Urban Rural	
	Total	2,746	2,332	5,078
15 & 16	Food product, beverages and tobacco	357	339	696
17 & 18	Textiles and wearing apparel	649	618	1,267
19	Tanning and dressing of leather & footwear	62	40	102
20, 36101- 36109	Wood product including furniture	442	331	773
21,22	Paper product, publishing and printing	226	88	314
23	Coke, refined petroleum products and nuclear fuel	0	1	1
24	Chemicals and chemical products	36	34	70
25	Rubber and plastic products	121	86	207
26	Non-metallic mineral products	31	65	96
27, 28, 29	Basic & fabricated metals and machinery n.e.c	293	209	502
30000	Office equipment	10	1	11
31, 32	Electrical machinery, apparatus, radio & tv equipment	24	8	32
33	Medical optical instrument, watches and clocks	24	33	57
34, 35	Motor vehicles, trailers and other transport equipment	7	3	10
36911- 36919	Jewellery and related products	290	275	565
36920- 36999	Manufacturing n.e.c.	170	198	368
37	Recycling	4	3	7

¹ Adjusted - some activities are both licensed and registered. To avoid double counting such activities are included under registrations or licences only.

² Provisional.

Table 4.2b - Licences¹ and registrations by activity and region as at June 2003² - Electricity, Gas and Water Supply

NSIC	Activity	Urban	Rural	Total
40 & 41	Electricity, gas and water	0	4	4

Table 4.2c - Licences¹ and registrations by activity and region as at June 2003² - Construction

Number

NSIC		Activity	Urban	Rural	Total
45	Construction	on .	468	277	745

Table 4.2d - Licences¹ and registrations by activity and region as at June 2003^2 - Hotels and Restaurants

NSIC	Activity	Urban	Rural	Total
	Total	1,986	3,647	5,633
55101 - 55109	Hotels and boarding houses	89	226	315
55201 - 55202	Restaurants	212	373	585
55203	Bars	594	1,537	2,131
55204 - 55209	Canteens and other eating places	1,091	1,511	2,602

¹ Adjusted - some activities are both licensed and registered. To avoid double counting such activities are included under registrations or licences only.

² Provisional.

Table 4.2e - Licences¹ and registrations by activity and region as at June 2003² - Wholesale and retail trade; Repair of motor vehicles, motorcycles and personal and household goods

NSIC	Activity	Urban	Rural	Total
	Total	22,838	24,037	46,875
501 & 502	Sale and repairs of motor vehicles	285	253	538
503	Sale of motor vehicle spare parts and accessories	439	224	663
504	Sale and repairs of motorcycles/spare parts	196	150	346
505	Retail sale of automotive fuel	69	73	142
51	Wholesaler/Commission Agent except of motor vehicles	2,705	1,393	4,098
5211	General retailer foodstuff and non-foodstuff	2,238	3,039	5,277
5219	General retailer non-foodstuff (non-specialised)	3,509	2,187	5,696
5220	Retail sale of food, beverages and tobacco	4,406	5,681	10,087
5231	Retail sale of pharmaceutical goods	150	73	223
5232	Retail sale of textiles and footwear	442	130	572
5233	Retail sale of household appliances	346	187	533
5234	Retail of hardware, paints and glass	483	403	886
5235	Sale of furniture	217	325	542
5236	Bookshop	143	87	230
5237	Jewellers shop	68	72	140
5239	Retail sale in specialised stores	744	1,024	1,768
5240	Retail sale of second-hand goods in stores	16	2	18
5252	Retail at market place and fairs	4,147	5,636	9,783
5259	Hawkers, street vendors and mobile victualler	1,894	2,793	4,687
5260	Repair of personal and household goods	341	305	646

¹ Adjusted - some activities are both licensed and registered. To avoid double counting such activities are included under registrations or licences only.

² Provisional

Table 4.2f - Licences¹ and registrations by activity and region as at June 2003² - Transport, storage and communications

NSIC	Activity	Urban	Rural	Total
	Total	7,445	9,763	17,208
60211 - 60219	Bus Transport	2,237	2,331	4,568
60221	Taxi car	2,391	3,502	5,893
60231 - 60239	Freight transport by road	2,274	3,701	5,975
63010 - 63030 & 63090	Supporting and auxilliary transport activities	324	87	411
63041 - 63042	Travel agencies and tour operators	218	142	360
64	Post and telecommunications	1	0	1

¹ Adjusted - some activities are both licensed and registered. To avoid double counting such activities are included under registrations or licences only.

² Provisional

Table 4.2g - Licences¹ and registrations by activity and region as at June 2003² - Financial intermediation; Real estate and business activities

NSIC	Activity	Urban	Rural	Total	
	Total	2,922	1,539	4,461	
65	Financial intermediation except insurance & pension funding	109	89	198	
66	Insurance and pension funding except compulsory social security	98	42	140	
67	Activities auxiliary to financial intermediation	16	16	32	
Real estate activities		160	87	247	
Renting of machinery and equipment		1,289	1,109	2,398	
72	Computer and related activities	69	9	78	
74111	Attorney	125	0	125	
74112	Notary	53	0	53	
74113	Barrister	216	0	216	
74121 - 74122	Accounting and tax consultancy	48	1	49	
7414	Business and management consultancy activities	186	11	197	
74211	Engineer	19	2	21	
4212 & 74213	Quantity and land surveyors	55	4	59	
74214 Architect		82	15	97	
7422	Motor surveyors	107	24	131	
74300	Advertising	55	13	68	
749	Business activities n.e.c	235	117	352	

¹ Adjusted - some activities are both licensed and registered. To avoid double counting such activities are included under registrations or licences only.

² Provisional

Table 4.2h - Licences¹ and registrations by activity and region as at June 2003² - Education; Health and Social work; Community, social and personal service activities

NSIC	Activity	Urban	Rural	Total
	Total	2,732	3,252	5,984
80101	Pre-Primary	372	448	820
80102	Primary	35	38	73
80210	Secondary	62	45	107
80220	Vocational training centre	227	71	298
8030	Higher education	1	3	4
80901 - 80909	Adult and other education	115	54	169
85121 - 85122	Medical practioner	366	103	469
85123	Dentist	88	22	110
85124 - 85320	Optician, Other health and Social work activities	76	31	107
90	Sewage and refuse disposal, sanitation and similar activities	10	12	22
91	Activities of membership organisations n.e.c	23	13	36
92	Recreational cultural and sporting activities	546	1,888	2,434
93	Other service activities	811	524	1,335

¹ Adjusted - some activities are both licensed and registered. To avoid double counting such activities are included under registrations or licences only.

² Provisional

-34

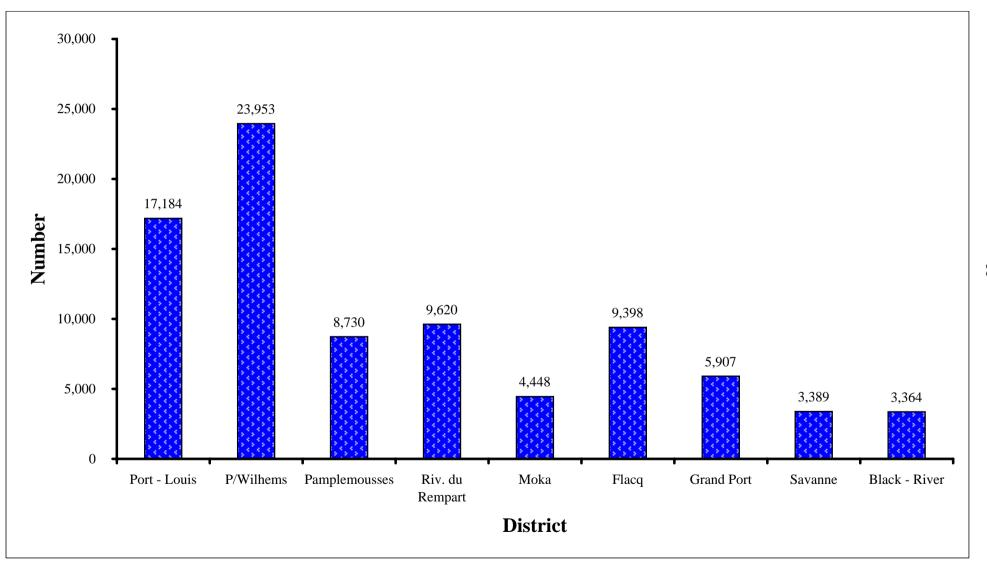
Table 5.1 - Licences $^{\scriptscriptstyle 1}$ and registrations by activity and district as at June $2003^{\scriptscriptstyle 2}$

NSIC	Activity	Port - Louis	P/Wilhems	Pamplemousses	Riv. du Rempart	Moka	Flacq	Grand Port	Savanne	Black - River	All districts
	Total	17,184	23,953	8,730	9,620	4,448	9,398	5,907	3,389	3,364	85,993
С	Mining and quarrying	0	0	0	0	0	0	0	0	5	5
D	Manufacturing	1,119	1,627	520	361	247	412	322	241	229	5,078
E	Electricity	0	0	1	0	0	2	0	1	0	4
F	Construction	136	332	58	41	39	65	36	12	26	745
G	Wholesale and retail trade; repair of motor vehicles, motorcycles, personal and household goods	9,459	13,379	4,666	5,483	2,240	4,873	3,093	1,717	1,965	46,875
Н	Hotels and restaurants	728	1,258	641	764	306	719	595	266	356	5,633
I	Transport, storage and communications	3,148	4,297	2,153	2,303	954	2,132	1,123	689	409	17,208
J	Financial intermediation and insurance	148	75	17	36	13	35	27	13	6	370
K	Real estate, renting and business activities	1,575	1,124	338	253	302	185	131	65	118	4,091
M	Education	287	525	116	108	71	153	105	66	40	1,471
N	Health and social work	119	411	26	35	25	31	18	13	8	686
О	Other community, social and personal services	465	925	194	236	251	791	457	306	202	3,827

¹ Adjusted - some activities are both licensed and registered. To avoid double counting such activities are included under registrations or licences only.

² Provisional

Fig 2 - Licences¹ and registrations by district as at June 2003



¹ Adjusted - some activities are both licensed and registered. To avoid double counting such activities are included under registrations or licences only.

Table 5.2a - Licences¹ and registrations by activity and district as at June 2003² - Manufacturing

Number **Pamplemousses** Black - River Port - Louis **Grand Port** P/Wilhems All Riv. du Rempart **NSIC** Activity Savanne districts Moka Flacq Total 1.119 1.627 5.078 15 & 16 Food product, beverages and tobacco Textiles and wearing apparel 17 & 18 1,267 Tanning and dressing of leather & footwear 20, 36101- 36109 Wood product including furniture 21,22 Paper product, publishing and printing Coke, refined petroleum products and nuclear fuel Chemicals and chemical products Rubber and plastic products Non-metallic mineral products Basic & fabricated metals and machinery, n.e.c 27, 28, 29 Office equipment 31, 32 Electrical machinery, apparatus, radio & tv equipment Medical optical instrument, watches and clocks 34, 35 Motor vehicles, trailers and other transport equipment 36911-36919 Jewellery and related products 36920-36999 Manufacturing, n.e.c.

Recycling

¹ Adjusted - some activities are both licensed and registered. To avoid double counting such activities are included under registrations or licences only.

² Provisional

Table 5.2b - Licences¹ and registrations by activity and district as at June 2003² - Electricity, Gas and Water Supply

Number P/Wilhems - Louis B - River - Port Savanne **NSIC** Activity All districts Pamp. Electricity, Gas and water 40 & 41 0 0 1 0 0 2 0 1 0 4

Table 5.2c - Licences¹ and registrations by activity and district as at June 2003² - Construction

Number R.Rempart P/Wilhems - River - Louis G - Port Savanne **NSIC** Activity All districts Pamp. Moka Flacq 4520 Construction 136 332 58 41 **39** 65 36 12 26 745

Table 5.2d - Licences¹ and registrations by activity and district as at June 2003² - Hotels and Restaurants

Number P/Wilhems - River - Louis **NSIC** Activity All districts Pamp. Moka **Total** 764 1,258 641 5,633 728 306 719 595 266 356 Hotels and boarding houses 28 45 22 28 55101 - 55109 61 105 1 24 315 55201 - 55202 79 83 13 58 8 585 Restaurants 133 103 44 64 55203 207 2,131 387 232 302 337 Bars 143 271 132 120 Canteens and other eating places 55204 - 55209 414 677 281 254 149 302 252 125 148 2,602

¹ Adjusted - some activities are both licensed and registered. To avoid double counting such activities are included under registrations or licences only.

² Provisional

Table 5.2e - Licences¹ and registrations by activity and district as at June 2003² - Wholesale and retail trade; Repair of motor vehicles, motorcycles & personal and household goods

Number R.Rempart P/Wilhems River - Louis Savanne All Pamp. **NSIC Activity** Moka Flacq districts \mathbf{B} Total 9,459 13,379 4,873 3,093 1,717 4,666 5,483 2,240 1,965 46,875 501 & 502 Sale and repairs of motor vehicles Sale of motor vehicle spare parts and accessories Sale and repairs of motorcycles/spare parts Retail sale of automotive fuel Wholesaler/Commission Agent except of motor 1.760 4.098 vehicles General retailer foodstuff and non-foodstuff 5,277 1,516 General retailer non-foodstuff (non-specialised) 1.487 2.022 5,696 Retail sale of food, beverages and tobacco 1,519 2,887 1,308 10,087 Retail sale of pharmaceutical goods Retail sale of textiles and footwear Retail sale of household appliances Retail of hardware, paints and glass Sale of furniture Bookshop Jewellers shop Retail sale in specialised stores 1,768 Retail sale of second-hand goods in stores 9,783 Retail at market place and fairs 3,482 1,267 1,934 1,269 Hawkers, street vendors and mobile victualler 1,504 4,687 Repair of personal and household goods

¹ Adjusted - some activities are both licensed and registered. To avoid double counting such activities are included under registrations or licences only.

² Provisional

Table 5.2f - Licences¹ and registrations by activity and district as at June 2003² - Transport, storage and communications

Number Riv. Du Rempart **Pamplemousses** Black - River Port - Louis **Grand Port** P/Wilhems Flacq Moka All **NSIC** Activity districts 3,148 17,208 **Total** 4,297 2,153 2,303 954 2,132 1,123 689 409 60211 - 60219 Bus Transport 579 502 442 298 370 212 4,568 1,658 443 64 60221 Taxi car 962 1,429 497 690 212 1,222 446 212 223 5,893 60231 - 60239 1,101 Freight transport by road 1,188 1,086 1,104 440 442 268 262 84 5,975 63010 - 63030 Supporting and auxilliary transport 262 62 27 0 31 0 24 411 4 1 & 63090 activities 63041 - 63042 Travel agencies and tour operators 14 156 62 23 66 4 24 8 3 **360** Post and telecommunications 0 0 0 0 0 64 0 0 1 0 1

¹ Adjusted - some activities are both licensed and registered. To avoid double counting such activities are included under registrations or licences only.

² Provisional

Table 5.2g - Licences¹ and registrations by activity and district as at June 2003² - Financial intermediation; Real estate and business activities

Number R.Rempart P/Wilhems - River - Louis All Port Savanne **NSIC Activity** Moka districts **Total** 1,723 1,199 4,461 Financial intermediation except insurance & pension funding Insurance and pension funding except compulsory social security Activities auxiliary to financial intermediation Real estate activities Renting of machinery and equipment 2,398 Computer and related activities Attorney Notary Barrister Accounting and Tax consultancy 74121 & 74122 Business and management consultancy activities Engineer 74212 & 74213 Quantity and Land surveyors Architect Motor surveyors Advertising Business activities, n.e.c

¹ Adjusted - some activities are both licensed and registered. To avoid double counting such activities are included under registrations or licences only.

² Provisional

Table 5.2h - Licences¹ and registrations by activity and district as at June 2003² - Education; Health and Social work; Community, social and personal service activities

Number R.Rempart P/Wilhems - Louis - River All Port Savanne **NSIC Activity** Pamp. Moka Flacq districts <u>m</u> **Total** 1.861 5,984 Pre-Primary Primary Secondary Vocational training centre Higher education Adult & other education 80901 - 80909 Medical practioner 85121 - 85122 Dentist Optician, Other health and Social work 85124 - 85320 activities Sewage and refuse disposal, sanitation and similar activities Activities of membership organisations n.e.c Recreational cultural & sporting activities 2,434 Other service activities 1,335

¹ Adjusted - some activities are both licensed and registered. To avoid double counting such activities are included under registrations or licences only.

² Provisional